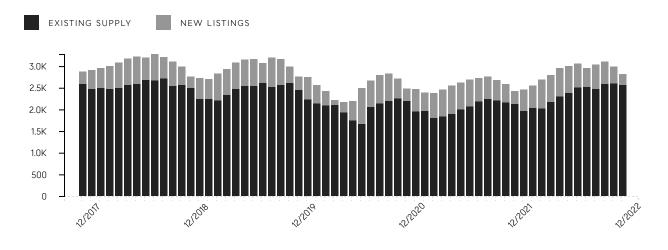
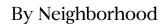


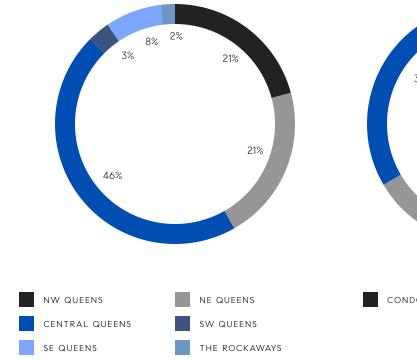
INVENTORY

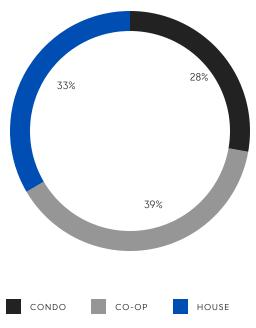
Total Inventory







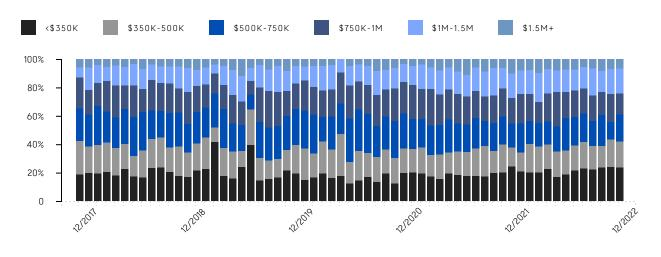




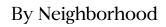
Compass

Queens Monthly Market Insights

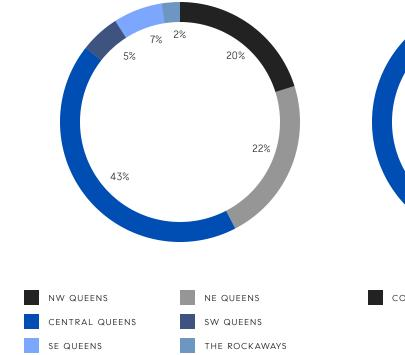
CONTRACTS SIGNED

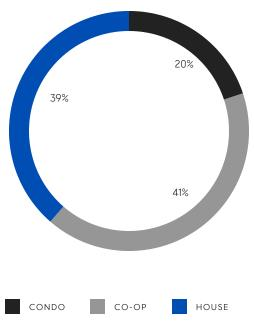


Market Share By Price (Last Ask)







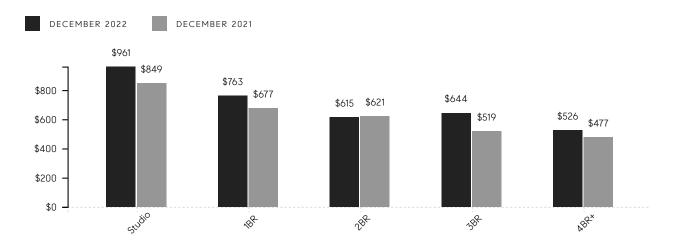


04

OVERALL

	DEC 2022	NOV 2022	% CHANGE	DEC 2021	% CHANGE
AVERAGE SALE PRICE	\$762,418	\$726,384	5.0%	\$733,057	4.0%
MEDIAN SALE PRICE	\$702,000	\$680,000	3.2%	\$671,500	4.5%
AVERAGE PRICE PER SQUARE FOOT	\$647	\$594	8.9%	\$592	9.3%
AVERAGE DAYS ON MARKET	120	112	7.1%	127	-5.5%
AVERAGE DISCOUNT	3%	6%		5%	
INVENTORY	2,818	2,983	-5.5%	2,420	16.4%
CONTRACTS SIGNED	246	293	-16.0%	345	-28.7%

Average Price Per Square Foot



CONDOS

	DEC 2022	NOV 2022	% CHANGE	DEC 2021	% CHANGE
AVERAGE SALE PRICE	\$841,270	\$714,175	17.8%	\$672,022	25.2%
MEDIAN SALE PRICE	\$742,500	\$634,369	17.0%	\$600,000	23.8%
AVERAGE PRICE PER SQUARE FOOT	\$1,014	\$928	9.3%	\$902	12.4%
AVERAGE DAYS ON MARKET	127	107	18.7%	148	-14.2%
AVERAGE DISCOUNT	3%	4%		5%	
INVENTORY	680	709	-4.1%	605	12.4%
CONTRACTS SIGNED	49	52	-5.8%	97	-49.5%

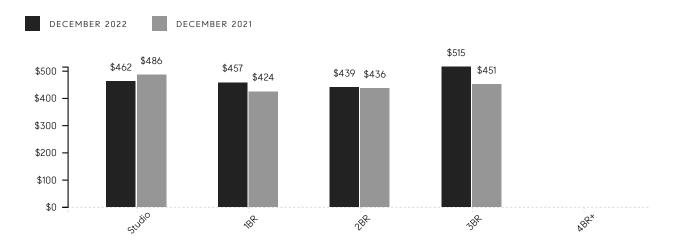
Average Price Per Square Foot



CO-OPS

	DEC 2022	NOV 2022	% CHANGE	DEC 2021	% CHANGE
AVERAGE SALE PRICE	\$389,288	\$347,662	12.0%	\$360,784	7.9%
MEDIAN SALE PRICE	\$339,000	\$320,000	5.9%	\$331,500	2.3%
AVERAGE PRICE PER SQUARE FOOT	\$452	\$416	8.7%	\$433	4.4%
AVERAGE DAYS ON MARKET	143	138	3.6%	127	12.6%
AVERAGE DISCOUNT	3%	6%		5%	
INVENTORY	1,005	1,085	-7.4%	1,019	-1.4%
CONTRACTS SIGNED	102	126	-19.0%	131	-22.1%

Average Price Per Square Foot



HOUSES

	DEC 2022	NOV 2022	% CHANGE	DEC 2021	% CHANGE
AVERAGE SALE PRICE	\$1,024,699	\$928,053	10.4%	\$909,394	12.7%
MEDIAN SALE PRICE	\$960,000	\$871,500	10.2%	\$850,000	12.9%
AVERAGE PRICE PER SQUARE FOOT	\$564	\$540	4.4%	\$494	14.2%
AVERAGE DAYS ON MARKET	93	82	13.4%	115	-19.1%
AVERAGE DISCOUNT	4%	7%		5%	
INVENTORY	1,133	1,189	-4.7%	796	42.3%
CONTRACTS SIGNED	95	115	-17.4%	117	-18.8%

COMPASS

 \sim \sim \sim \sim \sim / / / / / / / //// | | | | | / ------

Compass makes no representations or warranties, express or implied, with respect to future market conditions or prices of residential product at the time the subject property or any competitive property is complete and ready for occupancy or with respect to any report, study, finding, recommendation or other information provided by Compass herein. Moreover, no warranty, express or implied, is made or should be assumed regarding the accuracy, adequacy, completeness, legality, reliability, merchantability or fitness for a particular purpose of any information, in part or whole, contained herein. All material is presented with the understanding that Compass shall not be deemed to provide legal, accounting or other professional services. This is not intended to solicit the purchase or sale of any property. Any and all such warranties are hereby expressly disclaimed. Equal Housing Opportunity.

© Compass. All Rights Reserved. This information may not be copied, used or distributed without Compass' consent.