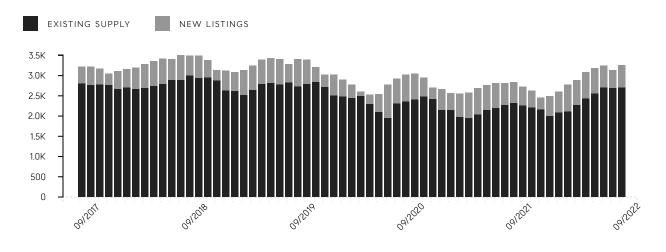
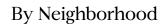


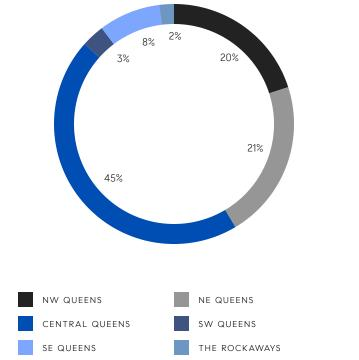
INVENTORY

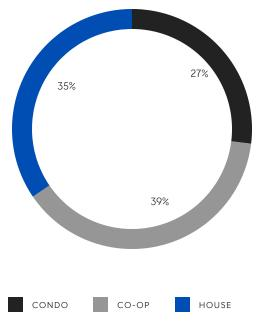
Total Inventory



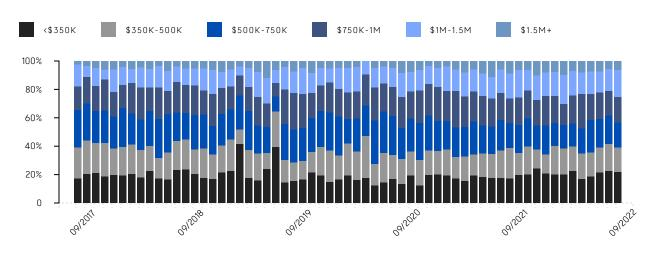








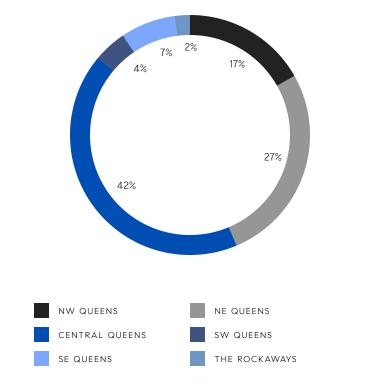
CONTRACTS SIGNED

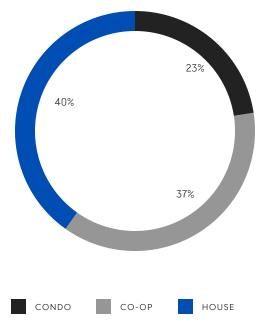


Market Share By Price (Last Ask)









04

OVERALL

	SEP 2022	AUG 2022	% CHANGE	SEP 2021	% CHANGE
AVERAGE SALE PRICE	\$757,910	\$743,047	2.0%	\$742,012	2.1%
MEDIAN SALE PRICE	\$670,000	\$690,000	-2.9%	\$695,000	-3.6%
AVERAGE PRICE PER SQUARE FOOT	\$643	\$586	9.7%	\$653	-1.5%
AVERAGE DAYS ON MARKET	109	126	-13.5%	132	-17.4%
AVERAGE DISCOUNT	4%	4%		5%	
INVENTORY	3,260	3,135	4.0%	2,837	14.9%
CONTRACTS SIGNED	341	382	-10.7%	400	-14.7%

Average Price Per Square Foot



CONDOS

	SEP 2022	AUG 2022	% CHANGE	SEP 2021	% CHANGE
AVERAGE SALE PRICE	\$801,602	\$653,094	22.7%	\$766,090	4.6%
MEDIAN SALE PRICE	\$680,000	\$585,247	16.2%	\$677,693	0.3%
AVERAGE PRICE PER SQUARE FOOT	\$1,088	\$937	16.1%	\$1,043	4.3%
AVERAGE DAYS ON MARKET	117	166	-29.5%	162	-27.8%
AVERAGE DISCOUNT	4%	4%		5%	
INVENTORY	834	802	4.0%	745	11.9%
CONTRACTS SIGNED	77	76	1.3%	105	-26.7%

Average Price Per Square Foot



CO-OPS

	SEP 2022	AUG 2022	% CHANGE	SEP 2021	% CHANGE
AVERAGE SALE PRICE	\$379,135	\$378,917	0.1%	\$371,773	2.0%
MEDIAN SALE PRICE	\$337,000	\$340,000	-0.9%	\$325,000	3.7%
AVERAGE PRICE PER SQUARE FOOT	\$440	\$457	-3.7%	\$453	-2.9%
AVERAGE DAYS ON MARKET	137	152	-9.9%	159	-13.8%
AVERAGE DISCOUNT	4%	4%		5%	
INVENTORY	1,176	1,142	3.0%	1,147	2.5%
CONTRACTS SIGNED	127	163	-22.1%	157	-19.1%

Average Price Per Square Foot



HOUSES

	SEP 2022	AUG 2022	% CHANGE	SEP 2021	% CHANGE
AVERAGE SALE PRICE	\$1,008,027	\$936,911	7.6%	\$891,678	13.0%
MEDIAN SALE PRICE	\$900,000	\$867,000	3.8%	\$845,000	6.5%
AVERAGE PRICE PER SQUARE FOOT	\$564	\$526	7.2%	\$503	12.1%
AVERAGE DAYS ON MARKET	75	80	-6.2%	92	-18.5%
AVERAGE DISCOUNT	4%	4%		4%	
INVENTORY	1,250	1,191	5.0%	945	32.3%
CONTRACTS SIGNED	137	143	-4.2%	138	-0.7%

COMPASS

 \sim \sim \sim \sim \sim / / / / / / / //// | | | | | / ------

Compass makes no representations or warranties, express or implied, with respect to future market conditions or prices of residential product at the time the subject property or any competitive property is complete and ready for occupancy or with respect to any report, study, finding, recommendation or other information provided by Compass herein. Moreover, no warranty, express or implied, is made or should be assumed regarding the accuracy, adequacy, completeness, legality, reliability, merchantability or fitness for a particular purpose of any information, in part or whole, contained herein. All material is presented with the understanding that Compass shall not be deemed to provide legal, accounting or other professional services. This is not intended to solicit the purchase or sale of any property. Any and all such warranties are hereby expressly disclaimed. Equal Housing Opportunity.

© Compass. All Rights Reserved. This information may not be copied, used or distributed without Compass' consent.