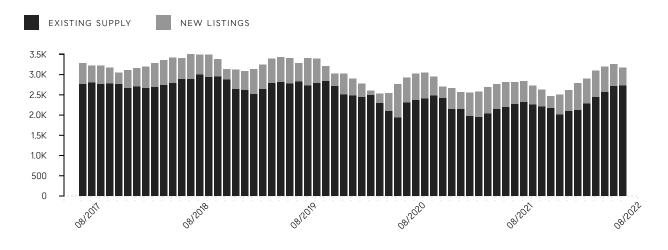
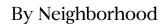


NEIGHBORHOOD MAP NORTHEASTERN QUEENS - Fresh Meadows - Auburndale - Bay Terrace - Glen Oaks - Bayside - Hillcrest - Bellerose - Kew Gardens Hills - College Point - Malba - Douglaston-Little Neck - Murray Hill - Floral Park - Oakland Gardens NORTHWESTERN QUEENS - Flushing Meadows/Corona Park - Pomonok - Astoria Heights - Flushing - Utopia - Astoria - Whitestone - Blissville - Hunters Point - Sunnyside SOUTHEASTERN QUEENS - Cambria Heights - Hollis CENTRAL QUEENS - Holliswood - Briarwood - Jamaica Estates - Corona - Jamaica Hills - East Elmhurst - Jamaica - Forest Hills Gardens - Laurelton - Forest Hills - Queens Village - Glendale - Rochdale - Jackson Heights - Rosedale SOUTHWESTERN QUEENS - Kew Gardens - Springfield Gardens - Maspeth - Howard Beach - St. Albans - Middle Village - Ozone Park - Rego Park - Richmond Hill - Ridgewood - South Ozone Park - Woodside - Woodhaven THE ROCKAWAYS - Arverne - Belle Harbor - Breezy Point - Broad Channel - Far Rockaway - Fort Tilden - Jacob Riis Park - Neponsit - Rockaway Beach - Rockaway Park - Roxbury

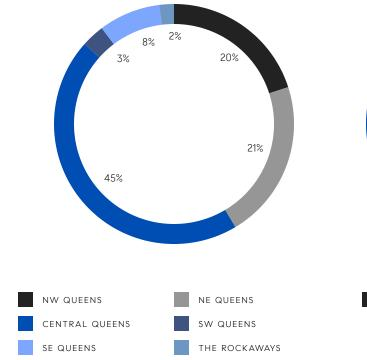
INVENTORY

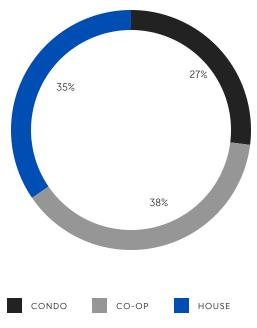
Total Inventory



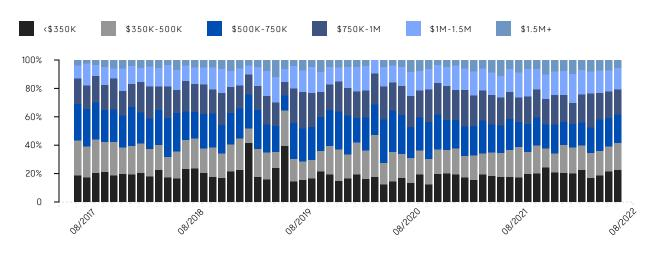








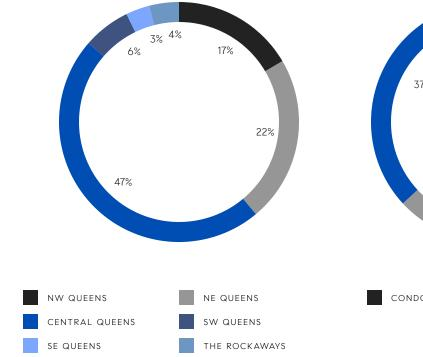
CONTRACTS SIGNED

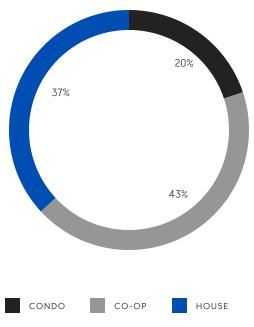


Market Share By Price (Last Ask)









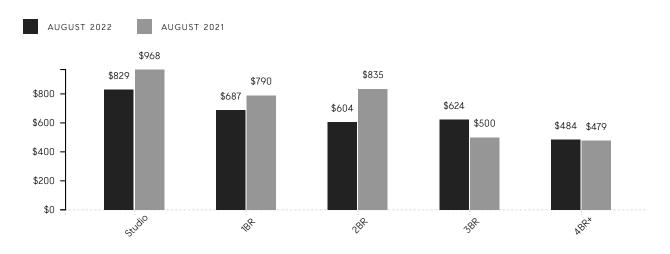
04

Queens Monthly Market Insights

OVERALL

	AUG 2022	JUL 2022	% CHANGE	AUG 2021	% CHANGE
AVERAGE SALE PRICE	\$738,914	\$770,825	-4.1%	\$735,973	0.4%
MEDIAN SALE PRICE	\$680,000	\$705,000	-3.5%	\$675,000	0.7%
AVERAGE PRICE PER SQUARE FOOT	\$613	\$620	-1.1%	\$685	-10.5%
AVERAGE DAYS ON MARKET	124	121	2.5%	120	3.3%
AVERAGE DISCOUNT	3%	5%		5%	
INVENTORY	3,169	3,262	-2.9%	2,818	12.5%
CONTRACTS SIGNED	377	361	4.4%	400	-5.7%

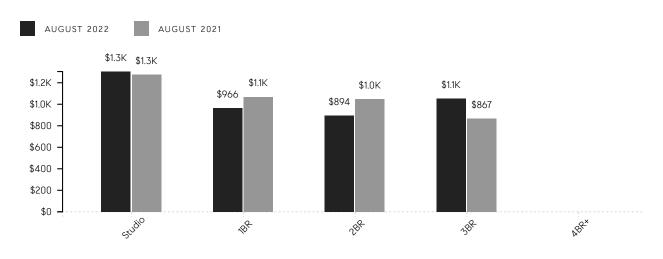
Average Price Per Square Foot



CONDOS

	AUG 2022	JUL 2022	% CHANGE	AUG 2021	% CHANGE
AVERAGE SALE PRICE	\$690,236	\$741,601	-6.9%	\$811,863	-15.0%
MEDIAN SALE PRICE	\$595,000	\$662,500	-10.2%	\$670,000	-11.2%
AVERAGE PRICE PER SQUARE FOOT	\$969	\$978	-0.9%	\$1,066	-9.1%
AVERAGE DAYS ON MARKET	152	137	10.9%	146	4.1%
AVERAGE DISCOUNT	3%	3%		5%	
INVENTORY	808	848	-4.7%	764	5.8%
CONTRACTS SIGNED	75	69	8.7%	112	-33.0%

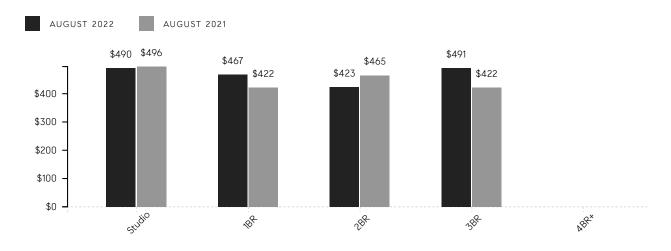
Average Price Per Square Foot



CO-OPS

	AUG 2022	JUL 2022	% CHANGE	AUG 2021	% CHANGE
AVERAGE SALE PRICE	\$384,606	\$396,034	-2.9%	\$363,095	5.9%
MEDIAN SALE PRICE	\$340,000	\$350,000	-2.9%	\$328,500	3.5%
AVERAGE PRICE PER SQUARE FOOT	\$457	\$437	4.6%	\$442	3.4%
AVERAGE DAYS ON MARKET	142	147	-3.4%	132	7.6%
AVERAGE DISCOUNT	3%	5%		6%	
INVENTORY	1,154	1,202	-4.0%	1,144	0.9%
CONTRACTS SIGNED	163	158	3.2%	133	22.6%

Average Price Per Square Foot



HOUSES

	AUG 2022	JUL 2022	% CHANGE	AUG 2021	% CHANGE
AVERAGE SALE PRICE	\$976,123	\$970,998	0.5%	\$875,679	11.5%
MEDIAN SALE PRICE	\$899,500	\$900,000	-0.1%	\$825,000	9.0%
AVERAGE PRICE PER SQUARE FOOT	\$543	\$545	-0.4%	\$467	16.3%
AVERAGE DAYS ON MARKET	89	78	14.1%	85	4.7%
AVERAGE DISCOUNT	2%	4%		5%	
INVENTORY	1,207	1,212	-0.4%	910	32.6%
CONTRACTS SIGNED	139	134	3.7%	155	-10.3%

COMPASS

 \sim \sim \sim \sim \sim / / / / / / / //// | | | | | / ------

Compass makes no representations or warranties, express or implied, with respect to future market conditions or prices of residential product at the time the subject property or any competitive property is complete and ready for occupancy or with respect to any report, study, finding, recommendation or other information provided by Compass herein. Moreover, no warranty, express or implied, is made or should be assumed regarding the accuracy, adequacy, completeness, legality, reliability, merchantability or fitness for a particular purpose of any information, in part or whole, contained herein. All material is presented with the understanding that Compass shall not be deemed to provide legal, accounting or other professional services. This is not intended to solicit the purchase or sale of any property. Any and all such warranties are hereby expressly disclaimed. Equal Housing Opportunity.

© Compass. All Rights Reserved. This information may not be copied, used or distributed without Compass' consent.