May 2023

North Fork Market Insights

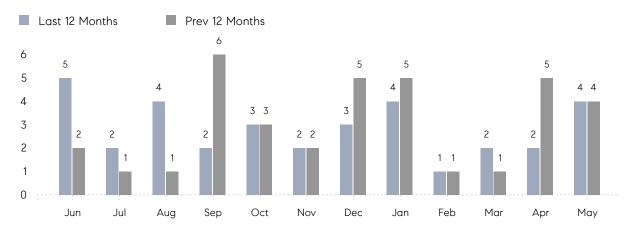
Aquebogue

NORTH FORK, MAY 2023

Property Statistics

| | | May 2023 | May 2022 | % Change | |
|---------------|---------------|-------------|-------------|----------|--|
| Single-Family | # OF SALES | 4 | 4 | 0.0% | |
| | SALES VOLUME | \$3,350,000 | \$5,135,500 | -34.8% | |
| | AVERAGE PRICE | \$837,500 | \$1,283,875 | -34.8% | |
| | AVERAGE DOM | 45 | 244 | -81.6% | |

Monthly Sales





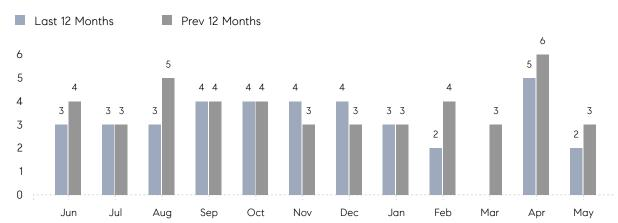
Baiting Hollow

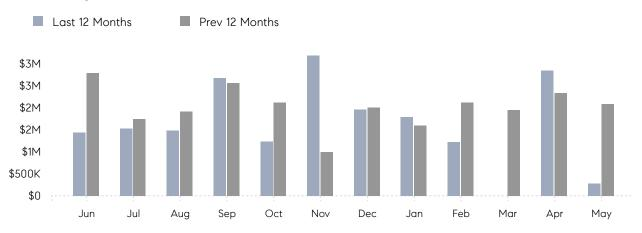
NORTH FORK, MAY 2023

Property Statistics

| | | May 2023 | May 2022 | % Change | |
|---------------|---------------|-----------|-------------|----------|--|
| Single-Family | # OF SALES | 2 | 3 | -33.3% | |
| | SALES VOLUME | \$279,000 | \$2,085,000 | -86.6% | |
| | AVERAGE PRICE | \$139,500 | \$695,000 | -79.9% | |
| | AVERAGE DOM | 133 | 43 | 209.3% | |

Monthly Sales





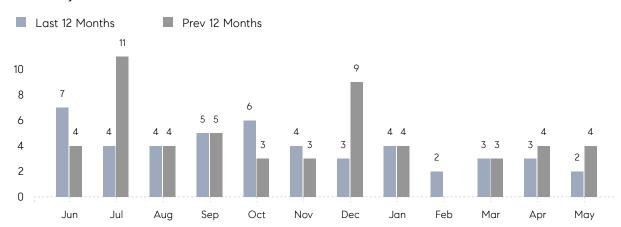
Cutchogue

NORTH FORK, MAY 2023

Property Statistics

| | | May 2023 | May 2022 | % Change | |
|---------------|---------------|-------------|-------------|----------|--|
| Single-Family | # OF SALES | 2 | 4 | -50.0% | |
| | SALES VOLUME | \$3,425,000 | \$6,352,000 | -46.1% | |
| | AVERAGE PRICE | \$1,712,500 | \$1,588,000 | 7.8% | |
| | AVERAGE DOM | 35 | 73 | -52.1% | |

Monthly Sales





East Marion

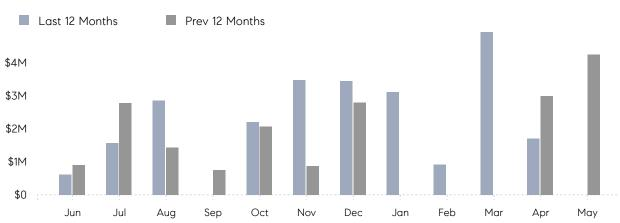
NORTH FORK, MAY 2023

Property Statistics

| | | May 2023 | May 2022 | % Change | |
|---------------|---------------|----------|-------------|----------|--|
| Single-Family | # OF SALES | 0 | 4 | 0.0% | |
| | SALES VOLUME | \$0 | \$4,248,999 | - | |
| | AVERAGE PRICE | \$0 | \$1,062,250 | - | |
| | AVERAGE DOM | 0 | 79 | - | |

Monthly Sales





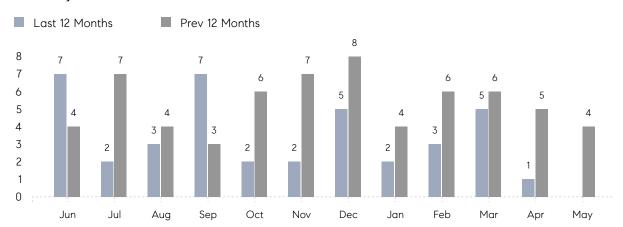
Greenport

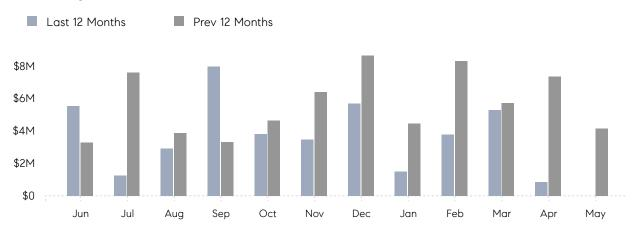
NORTH FORK, MAY 2023

Property Statistics

| | | May 2023 | May 2022 | % Change | |
|---------------|---------------|----------|-------------|----------|--|
| Single-Family | # OF SALES | 0 | 4 | 0.0% | |
| | SALES VOLUME | \$0 | \$4,162,499 | - | |
| | AVERAGE PRICE | \$0 | \$1,040,625 | - | |
| | AVERAGE DOM | 0 | 58 | _ | |

Monthly Sales





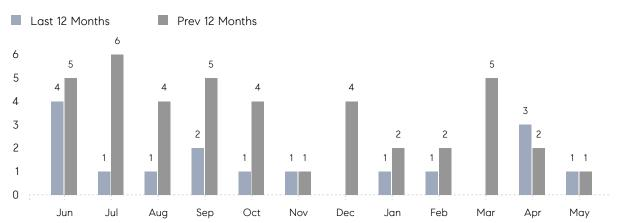
Jamesport

NORTH FORK, MAY 2023

Property Statistics

| | | May 2023 | May 2022 | % Change | |
|---------------|---------------|-----------|-----------|----------|--|
| Single-Family | # OF SALES | 1 | 1 | 0.0% | |
| | SALES VOLUME | \$849,990 | \$629,000 | 35.1% | |
| | AVERAGE PRICE | \$849,990 | \$629,000 | 35.1% | |
| | AVERAGE DOM | 12 | 66 | -81.8% | |

Monthly Sales





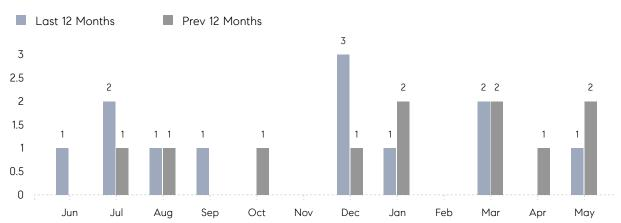
Laurel

NORTH FORK, MAY 2023

Property Statistics

| | | May 2023 | May 2022 | % Change | |
|---------------|---------------|-----------|-------------|----------|--|
| Single-Family | # OF SALES | 1 | 2 | -50.0% | |
| | SALES VOLUME | \$295,000 | \$1,530,000 | -80.7% | |
| | AVERAGE PRICE | \$295,000 | \$765,000 | -61.4% | |
| | AVERAGE DOM | 15 | 22 | -31.8% | |

Monthly Sales





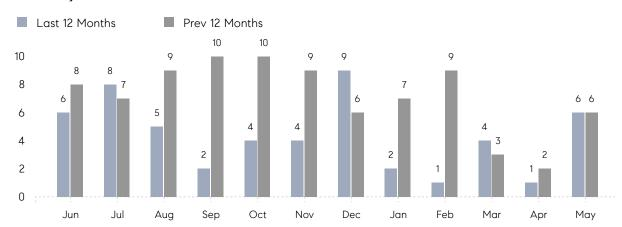
Mattituck

NORTH FORK, MAY 2023

Property Statistics

| | | May 2023 | May 2022 | % Change | |
|---------------|---------------|-------------|-------------|----------|--|
| Single-Family | # OF SALES | 6 | 6 | 0.0% | |
| | SALES VOLUME | \$6,471,000 | \$6,497,300 | -0.4% | |
| | AVERAGE PRICE | \$1,078,500 | \$1,082,883 | -0.4% | |
| | AVERAGE DOM | 50 | 30 | 66.7% | |

Monthly Sales





New Suffolk

NORTH FORK, MAY 2023

Property Statistics

| | | May 2023 | May 2022 | % Change | |
|---------------|---------------|-------------|-----------|----------|--|
| Single-Family | # OF SALES | 1 | 1 | 0.0% | |
| | SALES VOLUME | \$2,450,000 | \$796,000 | 207.8% | |
| | AVERAGE PRICE | \$2,450,000 | \$796,000 | 207.8% | |
| | AVERAGE DOM | 8 | 9 | -11.1% | |

Monthly Sales





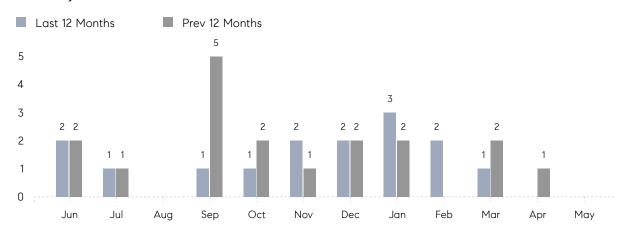
Orient

NORTH FORK, MAY 2023

Property Statistics

| | | May 2023 | May 2022 | % Change | |
|---------------|---------------|----------|----------|----------|--|
| Single-Family | # OF SALES | 0 | 0 | 0.0% | |
| | SALES VOLUME | \$0 | \$0 | - | |
| | AVERAGE PRICE | \$0 | \$0 | - | |
| | AVERAGE DOM | 0 | 0 | - | |

Monthly Sales





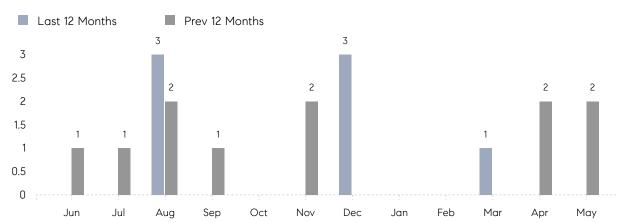
Peconic

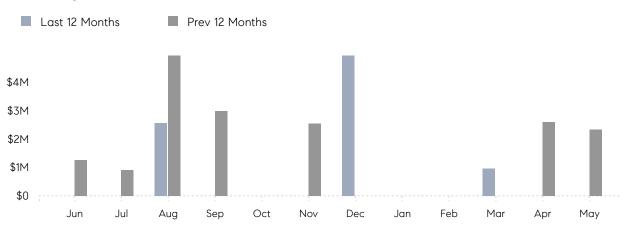
NORTH FORK, MAY 2023

Property Statistics

| | | May 2023 | May 2022 | % Change | |
|---------------|---------------|----------|-------------|----------|--|
| Single-Family | # OF SALES | 0 | 2 | 0.0% | |
| | SALES VOLUME | \$0 | \$2,331,000 | - | |
| | AVERAGE PRICE | \$0 | \$1,165,500 | - | |
| | AVERAGE DOM | 0 | 26 | - | |

Monthly Sales





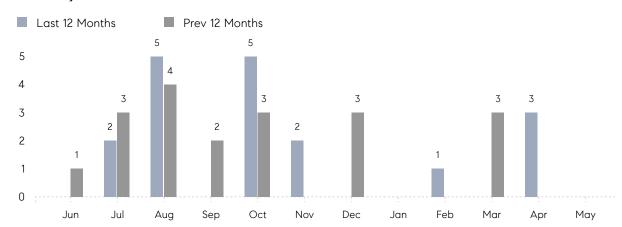
Shelter Island

NORTH FORK, MAY 2023

Property Statistics

| | | May 2023 | May 2022 | % Change | |
|---------------|---------------|----------|----------|----------|--|
| Single-Family | # OF SALES | 0 | 0 | 0.0% | |
| | SALES VOLUME | \$0 | \$0 | - | |
| | AVERAGE PRICE | \$0 | \$0 | - | |
| | AVERAGE DOM | 0 | 0 | - | |

Monthly Sales





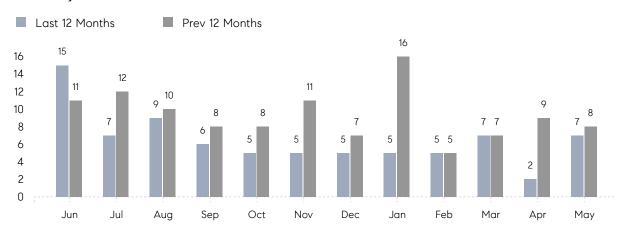
Southold

NORTH FORK, MAY 2023

Property Statistics

| | | May 2023 | May 2022 | % Change | |
|---------------|---------------|-------------|--------------|----------|--|
| Single-Family | # OF SALES | 7 | 8 | -12.5% | |
| | SALES VOLUME | \$7,325,999 | \$17,600,088 | -58.4% | |
| | AVERAGE PRICE | \$1,046,571 | \$2,200,011 | -52.4% | |
| | AVERAGE DOM | 72 | 71 | 1.4% | |

Monthly Sales





COMPASS



Compass makes no representations or warranties, express or implied, with respect to future market conditions or prices of residential product at the time the subject property or any competitive property is complete and ready for occupancy or with respect to any report, study, finding, recommendation or other information provided by Compass herein. Moreover, no warranty, express or implied, is made or should be assumed regarding the accuracy, adequacy, completeness, legality, reliability, merchantability or fitness for a particular purpose of any information, in part or whole, contained herein. All material is presented with the understanding that Compass shall not be deemed to provide legal, accounting or other professional services. This is not intended to solicit the purchase or sale of any property. Any and all such warranties are hereby expressly disclaimed. Equal Housing Opportunity.

© Compass. All Rights Reserved. This information may not be copied, used or distributed without Compass' consent.