February 2022

North Fork Market Insights

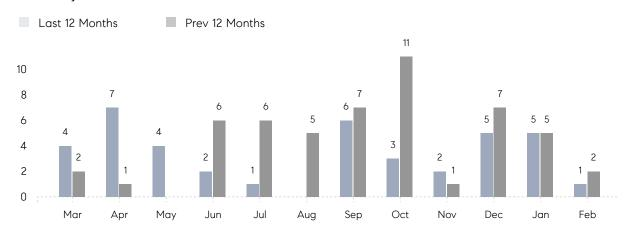
Aquebogue

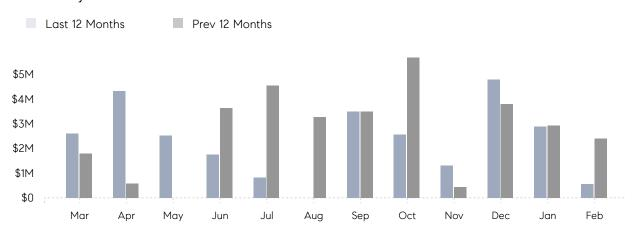
NORTH FORK, FEBRUARY 2022

Property Statistics

		Feb 2022	Feb 2021	% Change
Single-Family	# OF SALES	1	2	-50.0%
	SALES VOLUME	\$565,407	\$2,410,123	-76.5%
	AVERAGE PRICE	\$565,407	\$1,205,062	-53.1%
	AVERAGE DOM	45	25	80.0%

Monthly Sales





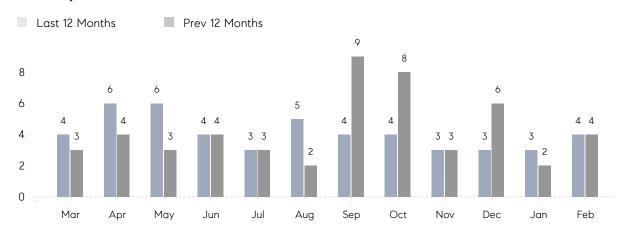
Baiting Hollow

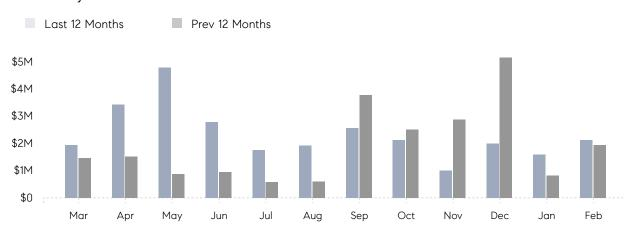
NORTH FORK, FEBRUARY 2022

Property Statistics

		Feb 2022	Feb 2021	% Change	
Single-Family	# OF SALES	4	4	0.0%	_
	SALES VOLUME	\$2,114,500	\$1,945,000	8.7%	
	AVERAGE PRICE	\$528,625	\$486,250	8.7%	
	AVERAGE DOM	58	51	13.7%	

Monthly Sales





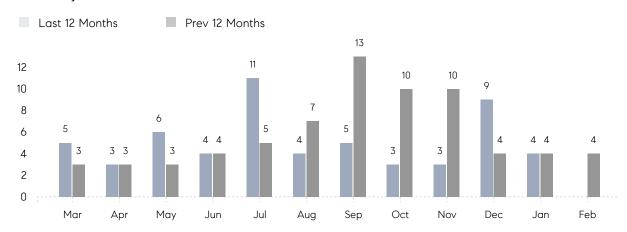
Cutchogue

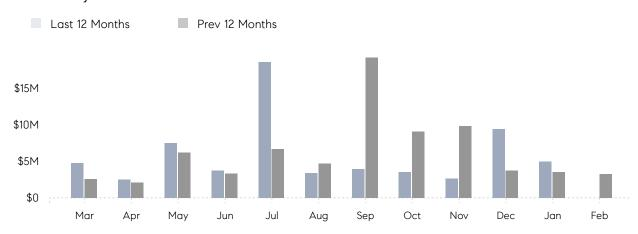
NORTH FORK, FEBRUARY 2022

Property Statistics

		Feb 2022	Feb 2021	% Change	
Single-Family	# OF SALES	0	4	0.0%	
	SALES VOLUME	\$0	\$3,223,000	-	
	AVERAGE PRICE	\$0	\$805,750	-	
	AVERAGE DOM	0	51	-	

Monthly Sales





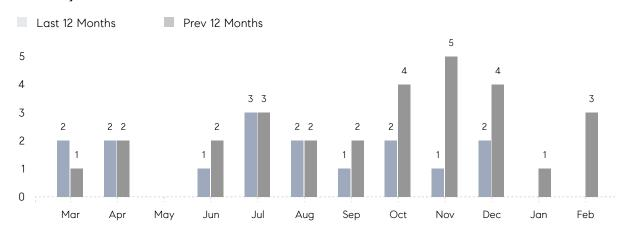
East Marion

NORTH FORK, FEBRUARY 2022

Property Statistics

		Feb 2022	Feb 2021	% Change	
Single-Family	# OF SALES	0	3	0.0%	_
	SALES VOLUME	\$0	\$2,419,000	-	
	AVERAGE PRICE	\$0	\$806,333	-	
	AVERAGE DOM	0	37	-	

Monthly Sales





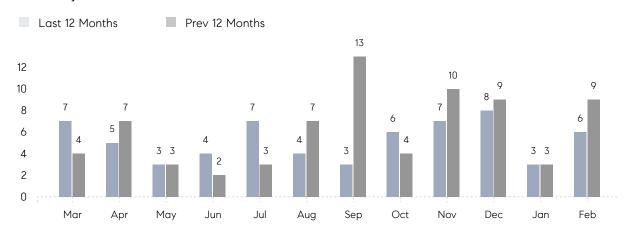
Greenport

NORTH FORK, FEBRUARY 2022

Property Statistics

		Feb 2022	Feb 2021	% Change	
Single-Family	# OF SALES	6	9	-33.3%	
	SALES VOLUME	\$8,320,000	\$7,785,750	6.9%	
	AVERAGE PRICE	\$1,386,667	\$865,083	60.3%	
	AVERAGE DOM	82	88	-6.8%	

Monthly Sales





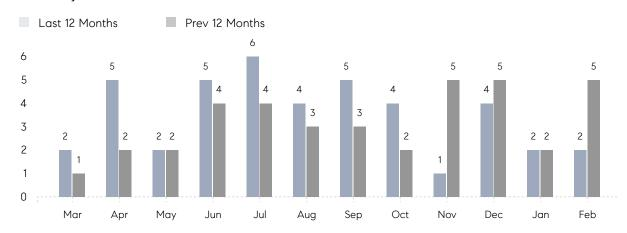
Jamesport

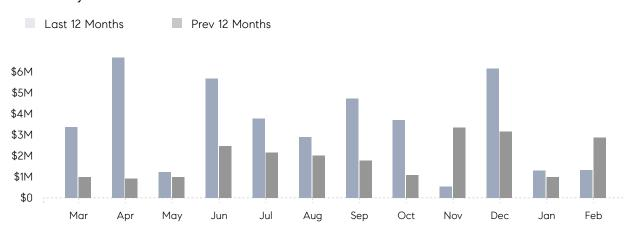
NORTH FORK, FEBRUARY 2022

Property Statistics

		Feb 2022	Feb 2021	% Change	
Single-Family	# OF SALES	2	5	-60.0%	
	SALES VOLUME	\$1,325,000	\$2,879,000	-54.0%	
	AVERAGE PRICE	\$662,500	\$575,800	15.1%	
	AVERAGE DOM	29	109	-73.4%	

Monthly Sales





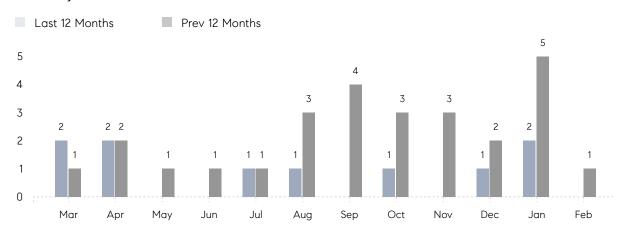
Laurel

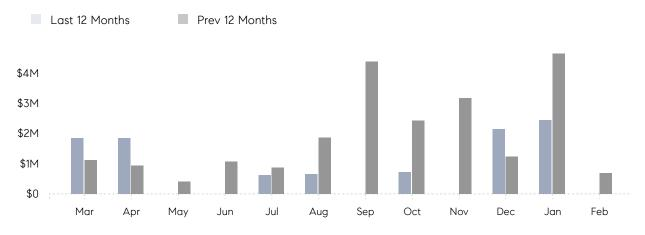
NORTH FORK, FEBRUARY 2022

Property Statistics

		Feb 2022	Feb 2021	% Change	
Single-Family	# OF SALES	0	1	0.0%	
	SALES VOLUME	\$0	\$690,000	-	
	AVERAGE PRICE	\$0	\$690,000	-	
	AVERAGE DOM	0	37	-	

Monthly Sales





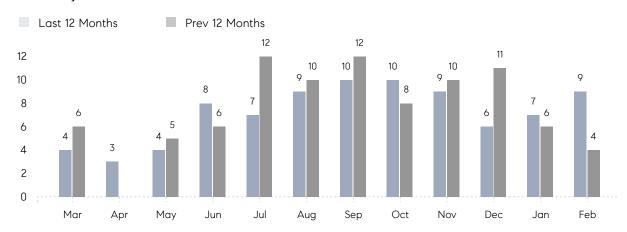
Mattituck

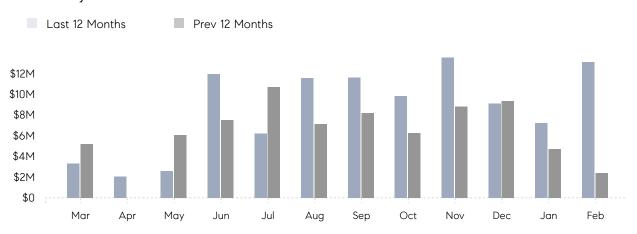
NORTH FORK, FEBRUARY 2022

Property Statistics

		Feb 2022	Feb 2021	% Change	
Single-Family	# OF SALES	9	4	125.0%	
	SALES VOLUME	\$13,123,800	\$2,414,000	443.7%	
	AVERAGE PRICE	\$1,458,200	\$603,500	141.6%	
	AVERAGE DOM	77	60	28.3%	

Monthly Sales





New Suffolk

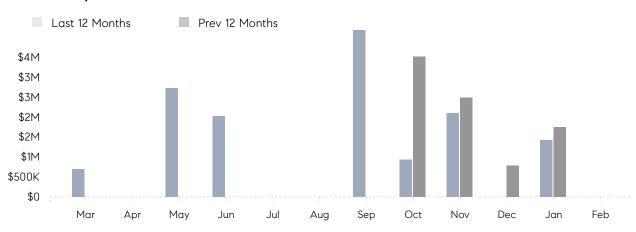
NORTH FORK, FEBRUARY 2022

Property Statistics

		Feb 2022	Feb 2021	% Change	
Single-Family	# OF SALES	0	0	0.0%	
	SALES VOLUME	\$0	\$0	-	
	AVERAGE PRICE	\$0	\$0	-	
	AVERAGE DOM	0	0	_	

Monthly Sales





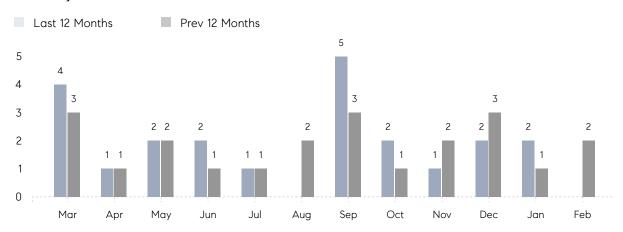
Orient

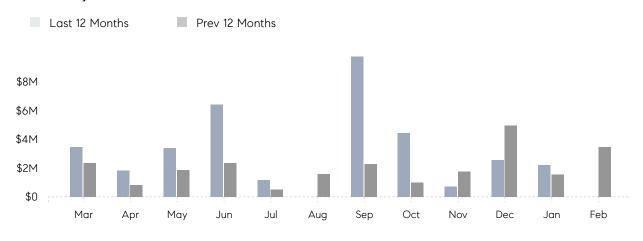
NORTH FORK, FEBRUARY 2022

Property Statistics

		Feb 2022	Feb 2021	% Change	
Single-Family	# OF SALES	0	2	0.0%	
	SALES VOLUME	\$0	\$3,470,000	-	
	AVERAGE PRICE	\$0	\$1,735,000	-	
	AVERAGE DOM	0	29	-	

Monthly Sales





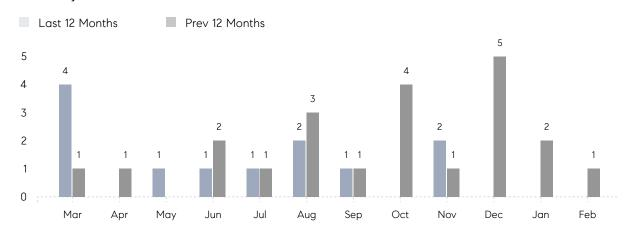
Peconic

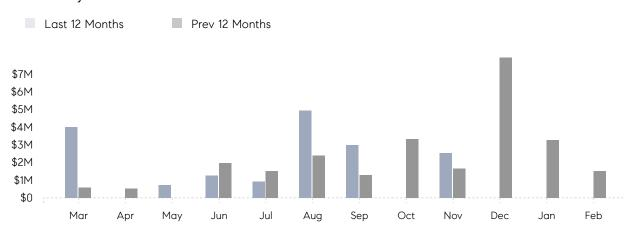
NORTH FORK, FEBRUARY 2022

Property Statistics

		Feb 2022	Feb 2021	% Change	
Single-Family	# OF SALES	0	1	0.0%	
	SALES VOLUME	\$0	\$1,525,000	-	
	AVERAGE PRICE	\$0	\$1,525,000	-	
	AVERAGE DOM	0	1	_	

Monthly Sales





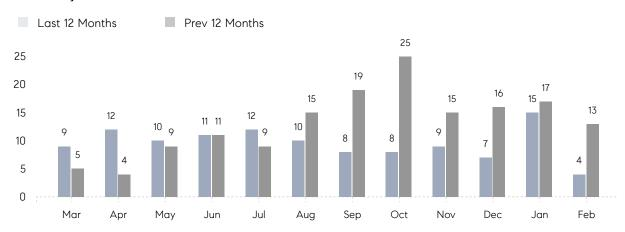
Southold

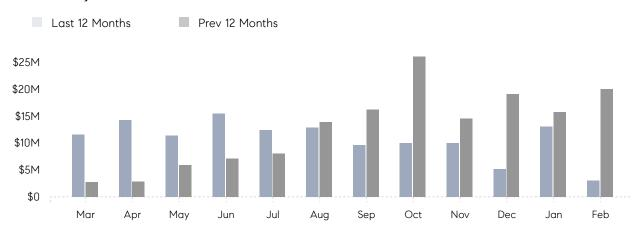
NORTH FORK, FEBRUARY 2022

Property Statistics

		Feb 2022	Feb 2021	% Change
Single-Family	# OF SALES	4	13	-69.2%
	SALES VOLUME	\$3,067,499	\$20,008,750	-84.7%
	AVERAGE PRICE	\$766,875	\$1,539,135	-50.2%
	AVERAGE DOM	63	97	-35.1%

Monthly Sales





COMPASS



Compass makes no representations or warranties, express or implied, with respect to future market conditions or prices of residential product at the time the subject property or any competitive property is complete and ready for occupancy or with respect to any report, study, finding, recommendation or other information provided by Compass herein. Moreover, no warranty, express or implied, is made or should be assumed regarding the accuracy, adequacy, completeness, legality, reliability, merchantability or fitness for a particular purpose of any information, in part or whole, contained herein. All material is presented with the understanding that Compass shall not be deemed to provide legal, accounting or other professional services. This is not intended to solicit the purchase or sale of any property. Any and all such warranties are hereby expressly disclaimed. Equal Housing Opportunity.

© Compass. All Rights Reserved. This information may not be copied, used or distributed without Compass' consent.