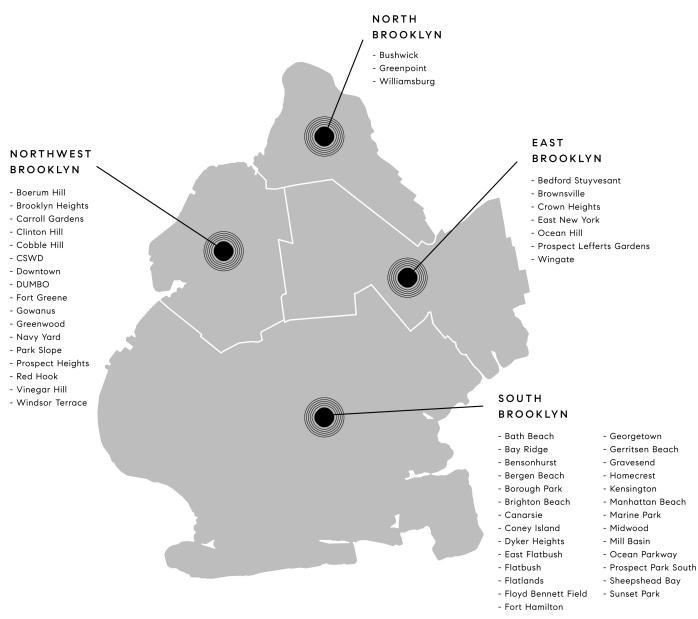
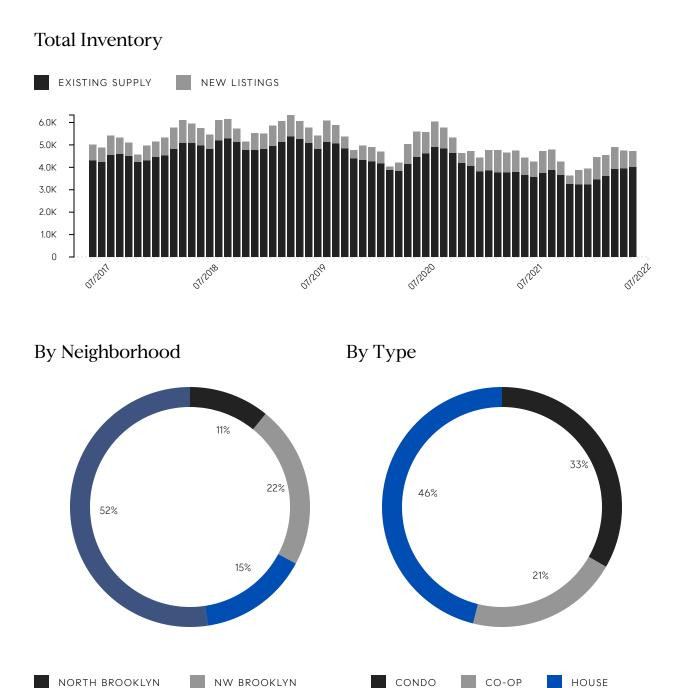


NEIGHBORHOOD MAP



INVENTORY

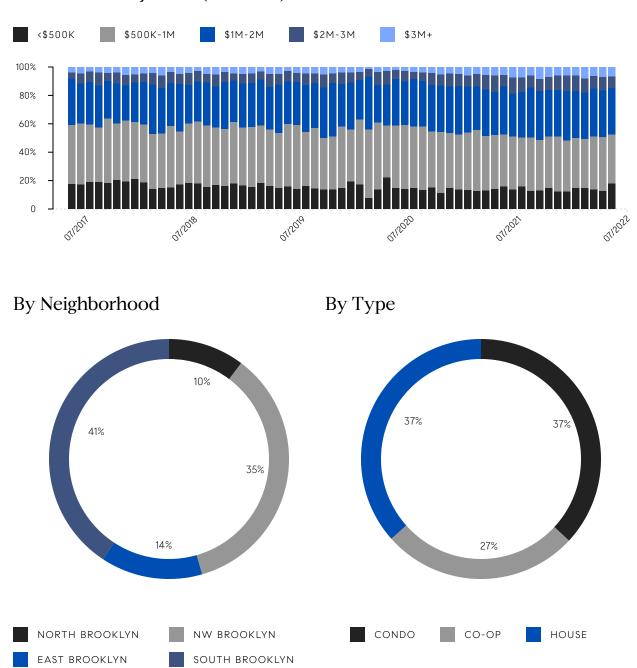


SOUTH BROOKLYN

Compass Brooklyn Monthly Market Insights

EAST BROOKLYN

CONTRACTS SIGNED



Market Share By Price (Last Ask)

04

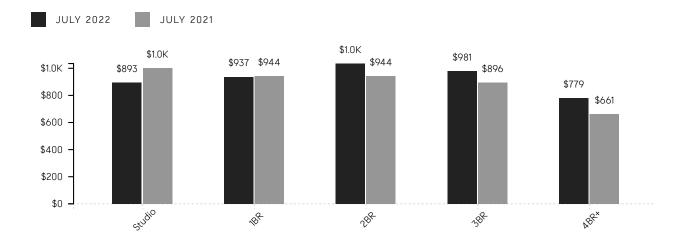
Compass

Brooklyn Monthly Market Insights

OVERALL

	JUL 2022	JUN 2022	% CHANGE	JUL 2021	% CHANGE
AVERAGE SALE PRICE	\$1,361,180	\$1,260,813	8.0%	\$1,182,739	15.1%
MEDIAN SALE PRICE	\$1,091,500	\$967,337	12.8%	\$930,000	17.4%
AVERAGE PRICE PER SQUARE FOOT	\$927	\$898	3.2%	\$857	8.2%
AVERAGE DAYS ON MARKET	109	125	-12.8%	137	-20.4%
AVERAGE DISCOUNT	1%	2%	-	4%	-
INVENTORY	4,009	3,956	1.3%	3,669	9.3%
CONTRACTS SIGNED	588	756	-22.2%	911	-35.5%

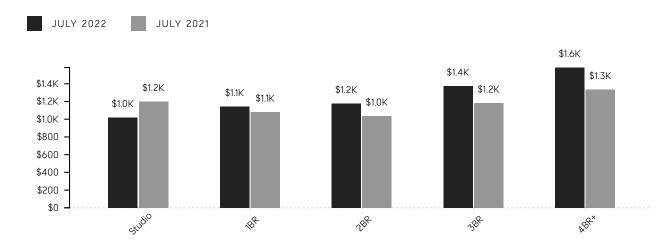
Average Price Per Square Foot



CONDOS

	JUL 2022	JUN 2022	% CHANGE	JUL 2021	% CHANGE
AVERAGE SALE PRICE	\$1,357,400	\$1,298,874	4.5%	\$1,147,186	18.3%
MEDIAN SALE PRICE	\$1,149,000	\$957,500	20.0%	\$952,500	20.6%
AVERAGE PRICE PER SQUARE FOOT	\$1,203	\$1,168	3.0%	\$1,091	10.3%
AVERAGE DAYS ON MARKET	108	139	-22.3%	150	-28.0%
AVERAGE DISCOUNT	1%	0%	-	3%	-
INVENTORY	1,335	1,350	-1.1%	1,339	-0.3%
CONTRACTS SIGNED	217	308	-29.5%	389	-44.2%

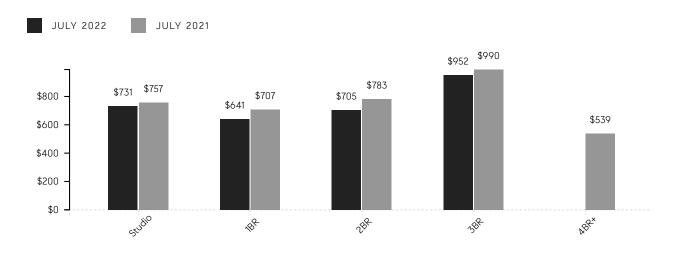
Average Price Per Square Foot



CO-OPS

	JUL 2022	JUN 2022	% CHANGE	JUL 2021	% CHANGE
AVERAGE SALE PRICE	\$730,709	\$680,061	7.4%	\$741,503	-1.5%
MEDIAN SALE PRICE	\$565,109	\$534,000	5.8%	\$545,000	3.7%
AVERAGE PRICE PER SQUARE FOOT	\$699	\$731	-4.4%	\$769	-9.1%
AVERAGE DAYS ON MARKET	117	137	-14.6%	100	17.0%
AVERAGE DISCOUNT	1%	1%	-	2%	-
INVENTORY	825	816	1.1%	809	2.0%
CONTRACTS SIGNED	156	183	-14.8%	225	-30.7%

Average Price Per Square Foot



HOUSES

	JUL 2022	JUN 2022	% CHANGE	JUL 2021	% CHANGE
AVERAGE SALE PRICE	\$1,763,038	\$1,501,279	17.4%	\$1,410,472	25.0%
MEDIAN SALE PRICE	\$1,400,000	\$1,200,000	16.7%	\$1,100,000	27.3%
AVERAGE PRICE PER SQUARE FOOT	\$732	\$687	6.6%	\$633	15.6%
AVERAGE DAYS ON MARKET	103	100	3.0%	150	-31.3%
AVERAGE DISCOUNT	2%	3%	-	6%	-
INVENTORY	1,849	1,790	3.3%	1,521	21.6%
CONTRACTS SIGNED	215	265	-18.9%	297	-27.6%

COMPASS

 \sim \sim \sim \sim \sim / / / / / / / //// | | | | | / ------

Compass makes no representations or warranties, express or implied, with respect to future market conditions or prices of residential product at the time the subject property or any competitive property is complete and ready for occupancy or with respect to any report, study, finding, recommendation or other information provided by Compass herein. Moreover, no warranty, express or implied, is made or should be assumed regarding the accuracy, adequacy, completeness, legality, reliability, merchantability or fitness for a particular purpose of any information, in part or whole, contained herein. All material is presented with the understanding that Compass shall not be deemed to provide legal, accounting or other professional services. This is not intended to solicit the purchase or sale of any property. Any and all such warranties are hereby expressly disclaimed. Equal Housing Opportunity.

© Compass. All Rights Reserved. This information may not be copied, used or distributed without Compass' consent.