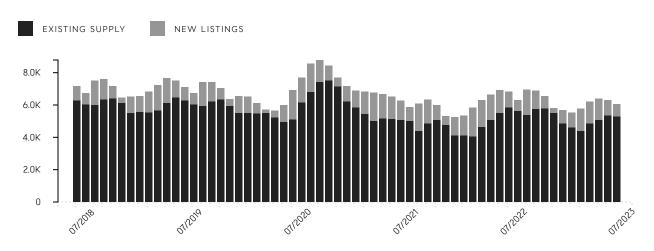
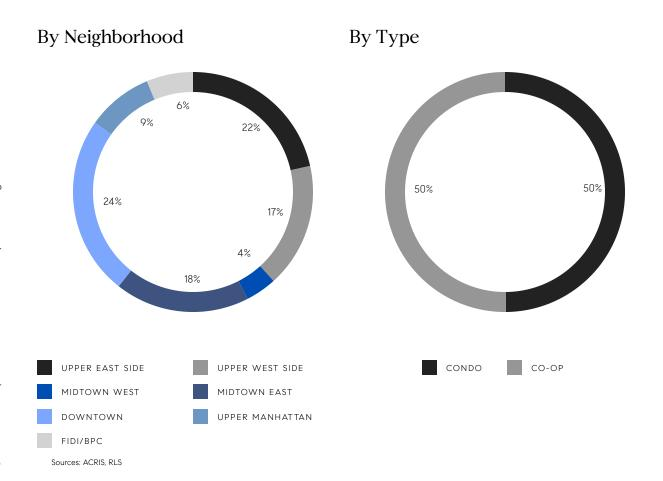


Manhattan Market Insights July 2023

INVENTORY

Total Inventory

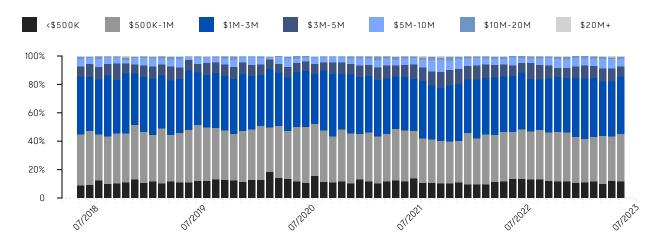


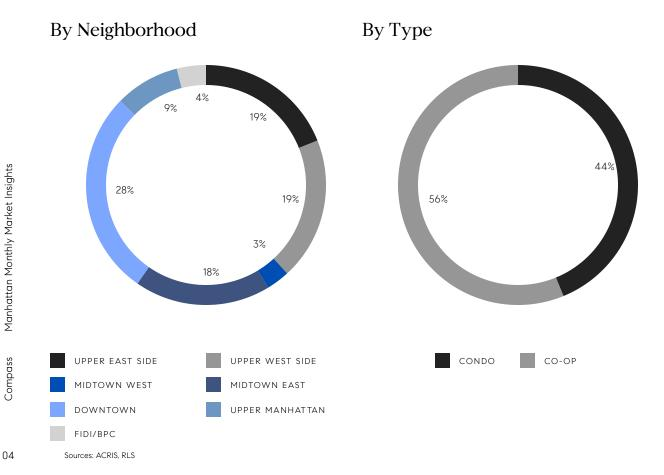


Manhattan Market Insights July 2023

CONTRACTS SIGNED

Market Share By Price (Last Ask)





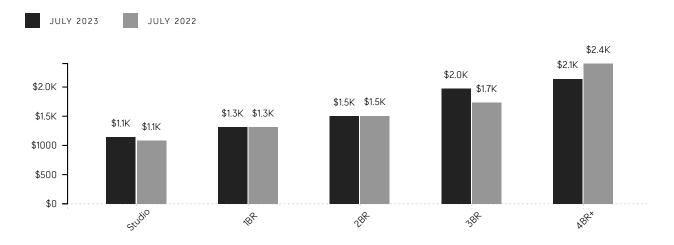
Manhattan Monthly Market Insights

Manhattan Market Insights July 2023

OVERALL

	JUL 2023	JUN 2023	% CHANGE	JUL 2022	% CHANGE
AVERAGE SALE PRICE	\$1,941,795	\$2,153,494	-9.8%	\$1,953,169	-0.6%
MEDIAN SALE PRICE	\$1,127,000	\$1,200,000	-6.1%	\$1,117,250	0.9%
AVERAGE PRICE PER SQUARE FOOT	\$1,525	\$1,499	1.7%	\$1,457	4.7%
AVERAGE DAYS ON MARKET	161	188	-14.4%	128	25.8%
AVERAGE DISCOUNT	5%	7%		4%	
INVENTORY	6,062	6,300	-3.8%	6,826	-11.2%
CONTRACTS SIGNED	792	1,059	-25.2%	827	-4.2%

Average Price Per Square Foot



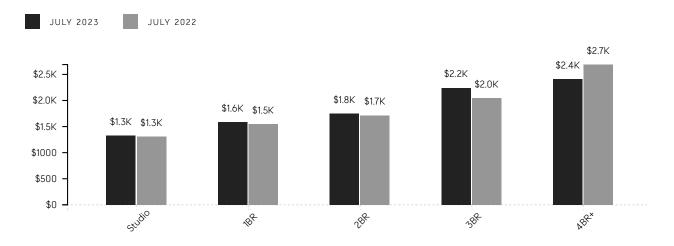
Manhattan Monthly Market Insights

Manhattan Market Insights July 2023

CONDOS

	JUL 2023	JUN 2023	% CHANGE	JUL 2022	% CHANGE
AVERAGE SALE PRICE	\$2,937,088	\$3,171,412	-7.4%	\$2,868,078	2.4%
MEDIAN SALE PRICE	\$1,830,000	\$1,700,000	7.6%	\$1,660,000	10.2%
AVERAGE PRICE PER SQUARE FOOT	\$1,829	\$1,743	4.9%	\$1,728	5.8%
AVERAGE DAYS ON MARKET	200	200	0.0%	142	40.8%
AVERAGE DISCOUNT	5%	7%		4%	
INVENTORY	3,024	3,142	-3.8%	3,516	-14.0%
CONTRACTS SIGNED	347	437	-20.6%	391	-11.3%

Average Price Per Square Foot



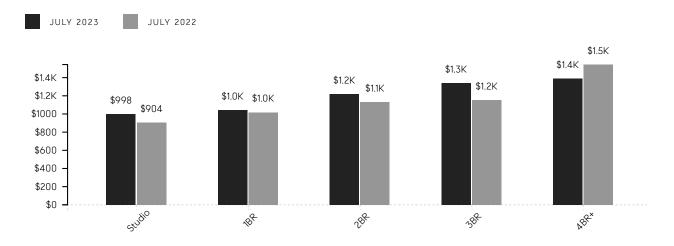
Manhattan Monthly Market Insights

Manhattan Market Insights July 2023

CO-OPS

		JUL 2023	JUN 2023	% CHANGE	JUL 2022	% CHANGE
AVERAGE SALE PRIC	E	\$1,288,496	\$1,346,358	-4.3%	\$1,241,843	3.8%
MEDIAN SALE PRICE		\$880,000	\$825,000	6.7%	\$840,000	4.8%
AVERAGE PRICE PER	SQUARE FOOT	\$1,148	\$1,126	2.0%	\$1,062	8.1%
AVERAGE DAYS ON M	ARKET	137	179	-23.5%	119	15.1%
AVERAGE DISCOUNT		4%	7%		3%	
INVENTORY		3,038	3,158	-3.8%	3,310	-8.2%
CONTRACTS SIGNED		445	622	-28.5%	436	2.1%

Average Price Per Square Foot



COMPASS



Compass makes no representations or warranties, express or implied, with respect to future market conditions or prices of residential product at the time the subject property or any competitive property is complete and ready for occupancy or with respect to any report, study, finding, recommendation or other information provided by Compass herein. Moreover, no warranty, express or implied, is made or should be assumed regarding the accuracy, adequacy, completeness, legality, reliability, merchantability or fitness for a particular purpose of any information, in part or whole, contained herein. All material is presented with the understanding that Compass shall not be deemed to provide legal, accounting or other professional services. This is not intended to solicit the purchase or sale of any property. Any and all such warranties are hereby expressly disclaimed. Equal Housing Opportunity.

© Compass. All Rights Reserved. This information may not be copied, used or distributed without Compass' consent.