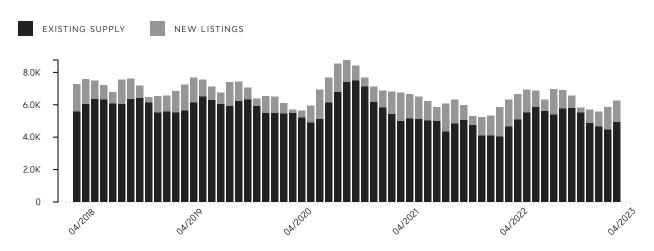


## Manhattan Market Insights April 2023

INVENTORY

### **Total Inventory**

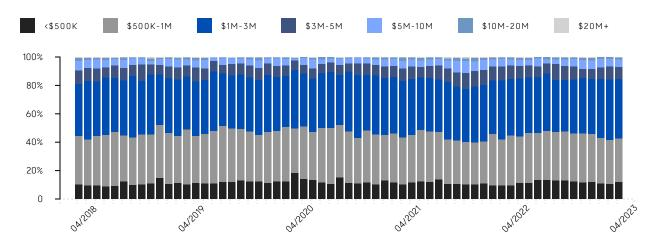


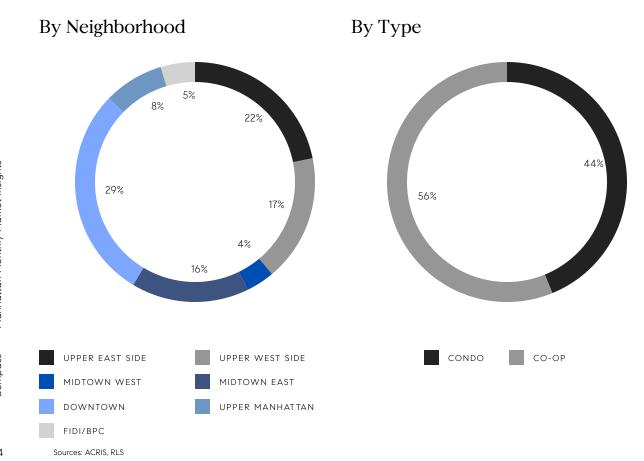


## Manhattan Market Insights April 2023

CONTRACTS SIGNED

### Market Share By Price (Last Ask)





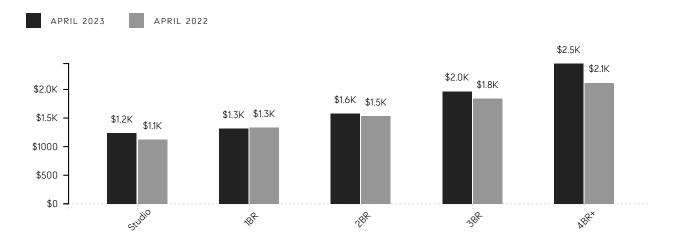
# Manhattan Monthly Market Insights

## Manhattan Market Insights April 2023

OVERALL

	APR 2023	MAR 2023	% CHANGE	APR 2022	% CHANGE
AVERAGE SALE PRICE	\$2,205,003	\$2,093,305	5.3%	\$2,119,556	4.0%
MEDIAN SALE PRICE	\$1,200,000	\$1,150,000	4.3%	\$1,279,099	-6.2%
AVERAGE PRICE PER SQUARE FOOT	\$1,575	\$1,512	4.2%	\$1,507	4.5%
AVERAGE DAYS ON MARKET	180	176	2.3%	158	13.9%
AVERAGE DISCOUNT	6%	8%		5%	
INVENTORY	6,250	5,869	6.5%	6,307	-0.9%
CONTRACTS SIGNED	890	1,181	-24.6%	1,448	-38.5%

## Average Price Per Square Foot



# Manhattan Monthly Market Insights

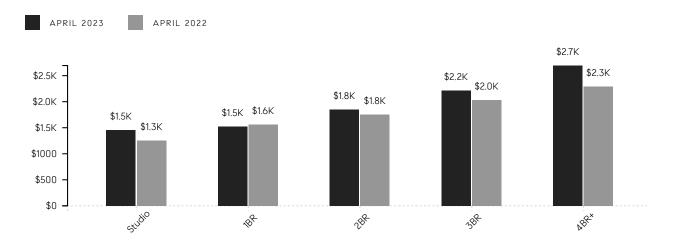
## 22000

## Manhattan Market Insights April 2023

CONDOS

	APR 2023	MAR 2023	% CHANGE	APR 2022	% CHANGE
AVERAGE SALE PRICE	\$3,265,767	\$2,920,816	11.8%	\$2,902,658	12.5%
MEDIAN SALE PRICE	\$1,812,526	\$1,775,000	2.1%	\$1,792,250	1.1%
AVERAGE PRICE PER SQUARE FOOT	\$1,853	\$1,757	5.5%	\$1,737	6.7%
AVERAGE DAYS ON MARKET	206	192	7.3%	176	17.0%
AVERAGE DISCOUNT	5%	8%		5%	
INVENTORY	3,035	2,932	3.5%	3,190	-4.9%
CONTRACTS SIGNED	390	487	-19.9%	592	-34.1%

## Average Price Per Square Foot



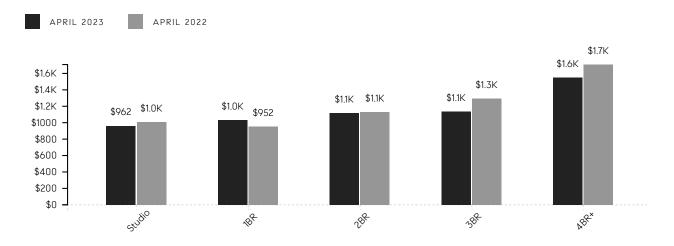
# Manhattan Monthly Market Insights

## Manhattan Market Insights April 2023

CO-OPS

	APR 2023	MAR 2023	% CHANGE	APR 2022	% CHANGE
AVERAGE SALE PRICE	\$1,292,651	\$1,250,291	3.4%	\$1,325,759	-2.5%
MEDIAN SALE PRICE	\$850,000	\$800,000	6.3%	\$850,000	-
AVERAGE PRICE PER SQUARE FOOT	\$1,081	\$986	9.6%	\$1,090	-0.8%
AVERAGE DAYS ON MARKET	159	160	-0.6%	143	11.2%
AVERAGE DISCOUNT	6%	8%		6%	
INVENTORY	3,215	2,937	9.5%	3,117	3.1%
CONTRACTS SIGNED	500	694	-28.0%	856	-41.6%

## Average Price Per Square Foot



## COMPASS



Compass makes no representations or warranties, express or implied, with respect to future market conditions or prices of residential product at the time the subject property or any competitive property is complete and ready for occupancy or with respect to any report, study, finding, recommendation or other information provided by Compass herein. Moreover, no warranty, express or implied, is made or should be assumed regarding the accuracy, adequacy, completeness, legality, reliability, merchantability or fitness for a particular purpose of any information, in part or whole, contained herein. All material is presented with the understanding that Compass shall not be deemed to provide legal, accounting or other professional services. This is not intended to solicit the purchase or sale of any property. Any and all such warranties are hereby expressly disclaimed. Equal Housing Opportunity.

© Compass. All Rights Reserved. This information may not be copied, used or distributed without Compass' consent.