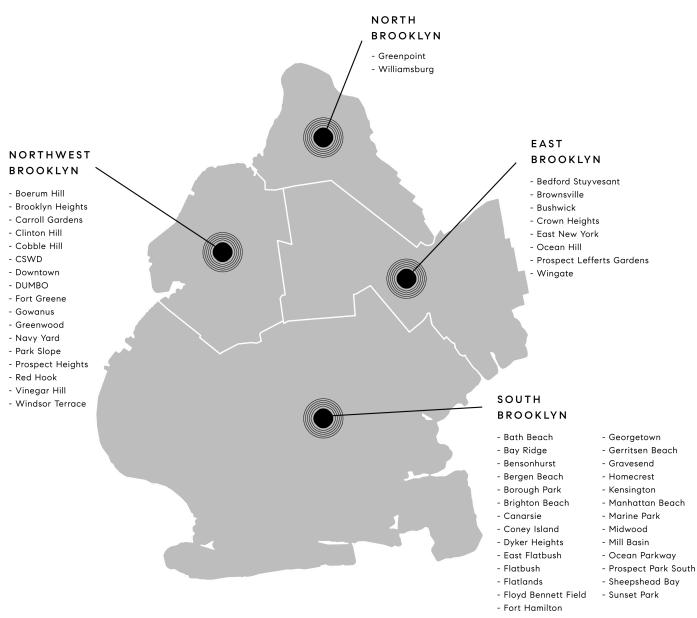
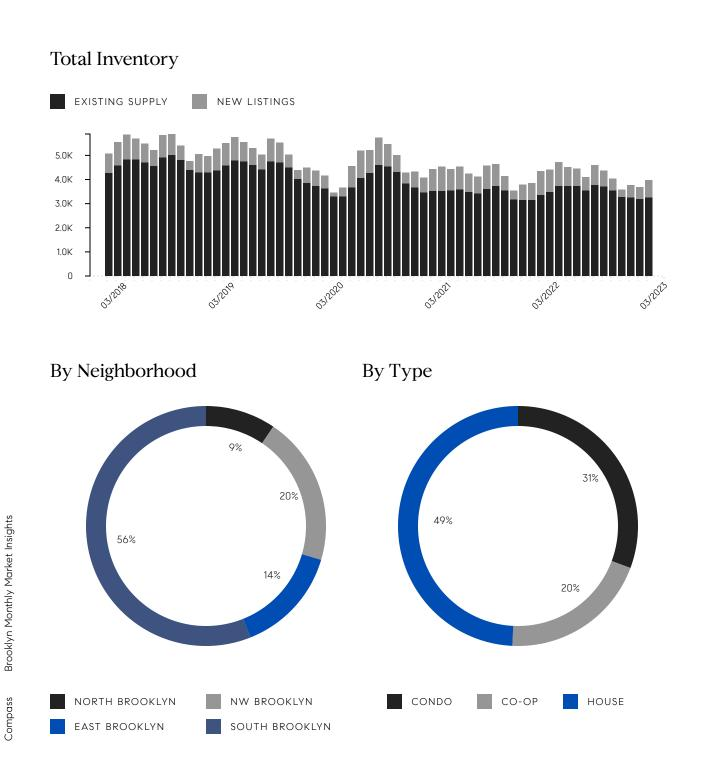


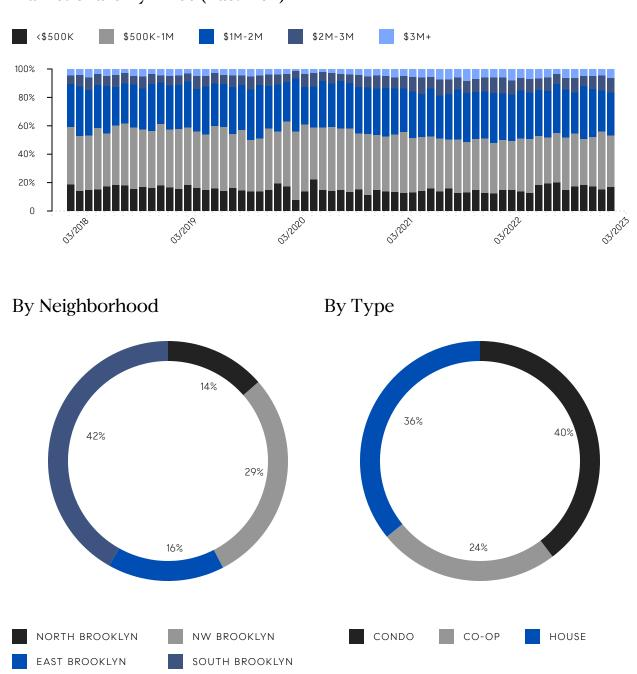
NEIGHBORHOOD MAP



INVENTORY



CONTRACTS SIGNED



Market Share By Price (Last Ask)

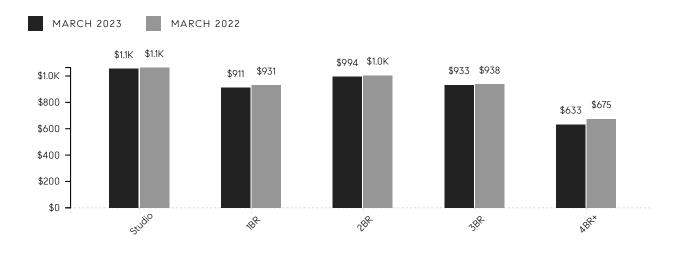
Brooklyn Monthly Market Insights

Compass

OVERALL

	MAR 2023	FEB 2023	% CHANGE	MAR 2022	% CHANGE
AVERAGE SALE PRICE	\$1,219,039	\$1,152,230	5.8%	\$1,149,634	6.0%
MEDIAN SALE PRICE	\$966,169	\$885,000	9.2%	\$940,000	2.8%
AVERAGE PRICE PER SQUARE FOOT	\$850	\$743	14.4%	\$885	-4.0%
AVERAGE DAYS ON MARKET	133	107	24.3%	148	-10.1%
AVERAGE DISCOUNT	5%	6%	-	4%	-
INVENTORY	3,255	3,196	1.8%	3,367	-3.3%
CONTRACTS SIGNED	711	486	46.3%	1,016	-30.0%

Average Price Per Square Foot



CONDOS

	MAR 2023	FEB 2023	% CHANGE	MAR 2022	% CHANGE
AVERAGE SALE PRICE	\$1,193,078	\$1,152,865	3.5%	\$1,183,104	0.8%
MEDIAN SALE PRICE	\$925,000	\$825,000	12.1%	\$975,000	-5.1%
AVERAGE PRICE PER SQUARE FOOT	\$1,149	\$1,054	9.0%	\$1,158	-0.8%
AVERAGE DAYS ON MARKET	123	122	0.8%	164	-25.0%
AVERAGE DISCOUNT	2%	3%	-	3%	-
INVENTORY	999	970	3.0%	1,125	-11.2%
CONTRACTS SIGNED	282	210	34.3%	469	-39.9%

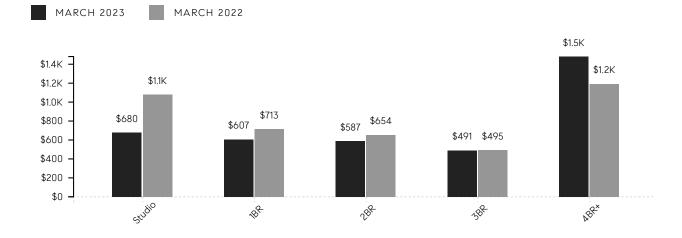
Average Price Per Square Foot



CO-OPS

	MAR 2023	FEB 2023	% CHANGE	MAR 2022	% CHANGE
AVERAGE SALE PRICE	\$662,535	\$668,967	-1.0%	\$642,478	3.1%
MEDIAN SALE PRICE	\$429,500	\$510,000	-15.8%	\$470,000	-8.6%
AVERAGE PRICE PER SQUARE FOOT	\$623	\$684	-8.9%	\$696	-10.5%
AVERAGE DAYS ON MARKET	152	115	32.2%	133	14.3%
AVERAGE DISCOUNT	5%	5%	-	4%	-
INVENTORY	653	638	2.4%	736	-11.3%
CONTRACTS SIGNED	174	110	58.2%	237	-26.6%

Average Price Per Square Foot



HOUSES

	MAR 2023	FEB 2023	% CHANGE	MAR 2022	% CHANGE
AVERAGE SALE PRICE	\$1,492,572	\$1,351,500	10.4%	\$1,318,373	13.2%
MEDIAN SALE PRICE	\$1,225,000	\$1,070,000	14.5%	\$1,077,500	13.7%
AVERAGE PRICE PER SQUARE FOOT	\$637	\$569	12.0%	\$621	2.6%
AVERAGE DAYS ON MARKET	131	93	40.9%	140	-6.4%
AVERAGE DISCOUNT	8%	9%	-	6%	-
INVENTORY	1,603	1,588	0.9%	1,506	6.4%
CONTRACTS SIGNED	255	166	53.6%	310	-17.7%

08

COMPASS

 \sim \sim \sim \sim \sim / / / / / / / //// | | | | | / ------

Compass makes no representations or warranties, express or implied, with respect to future market conditions or prices of residential product at the time the subject property or any competitive property is complete and ready for occupancy or with respect to any report, study, finding, recommendation or other information provided by Compass herein. Moreover, no warranty, express or implied, is made or should be assumed regarding the accuracy, adequacy, completeness, legality, reliability, merchantability or fitness for a particular purpose of any information, in part or whole, contained herein. All material is presented with the understanding that Compass shall not be deemed to provide legal, accounting or other professional services. This is not intended to solicit the purchase or sale of any property. Any and all such warranties are hereby expressly disclaimed. Equal Housing Opportunity.

© Compass. All Rights Reserved. This information may not be copied, used or distributed without Compass' consent.