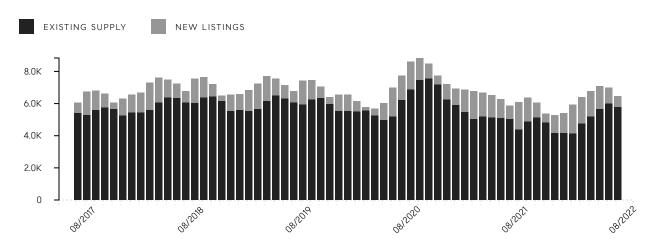


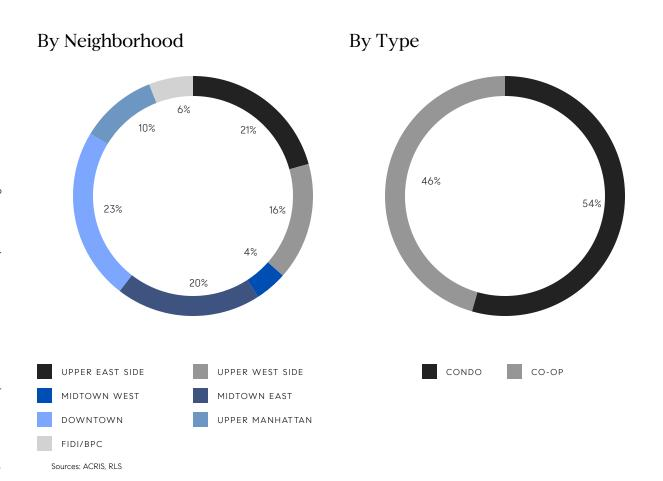


Manhattan Market Insights August 2022

INVENTORY

Total Inventory

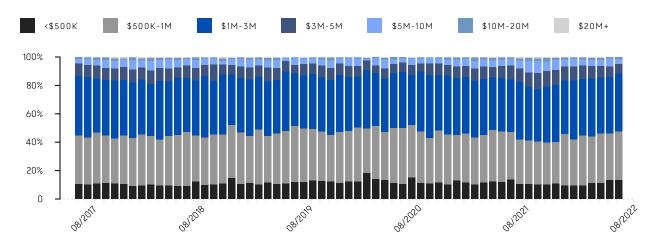


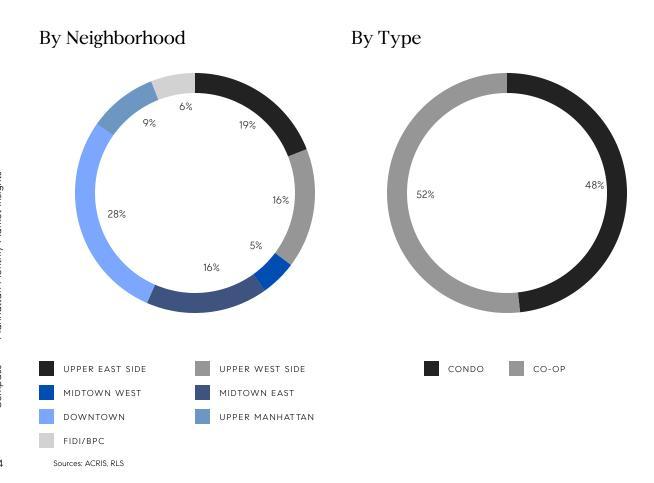


Manhattan Market Insights August 2022

CONTRACTS SIGNED

Market Share By Price (Last Ask)





. Manhattan Monthly Market Insights

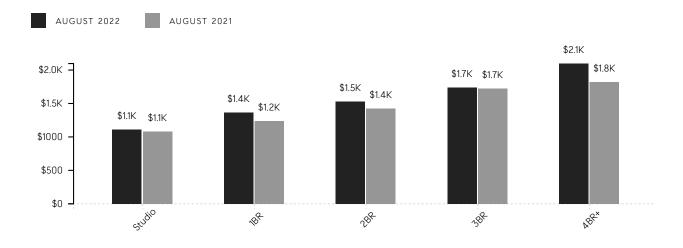
7

Manhattan Market Insights August 2022

OVERALL

	AUG 2022	JUL 2022	% CHANGE	AUG 2021	% CHANGE
AVERAGE SALE PRICE	\$1,917,818	\$1,961,650	-2.2%	\$1,761,767	8.9%
MEDIAN SALE PRICE	\$1,212,000	\$1,141,178	6.2%	\$999,000	21.3%
AVERAGE PRICE PER SQUARE FOOT	\$1,496	\$1,464	2.2%	\$1,376	8.7%
AVERAGE DAYS ON MARKET	138	129	7.0%	172	-19.8%
AVERAGE DISCOUNT	3%	4%		6%	
INVENTORY	6,477	6,991	-7.4%	5,871	10.3%
CONTRACTS SIGNED	860	825	4.2%	1,322	-34.9%

Average Price Per Square Foot



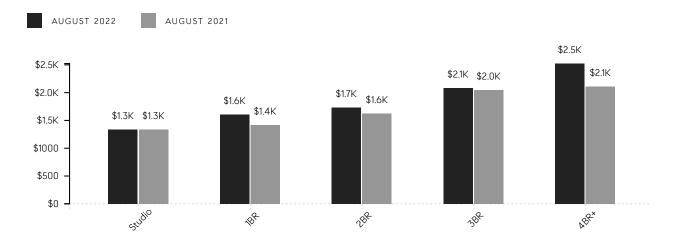
Manhattan Monthly Market Insights

Manhattan Market Insights August 2022

CONDOS

	AUG 2022	JUL 2022	% CHANGE	AUG 2021	% CHANGE
AVERAGE SALE PRICE	\$2,589,096	\$2,871,702	-9.8%	\$2,261,150	14.5%
MEDIAN SALE PRICE	\$1,650,000	\$1,655,000	-0.3%	\$1,377,351	19.8%
AVERAGE PRICE PER SQUARE FOOT	\$1,765	\$1,732	1.9%	\$1,620	9.0%
AVERAGE DAYS ON MARKET	158	142	11.3%	191	-17.3%
AVERAGE DISCOUNT	3%	4%		7%	
INVENTORY	3,526	3,796	-7.1%	3,230	9.2%
CONTRACTS SIGNED	415	399	4.0%	643	-35.5%

Average Price Per Square Foot



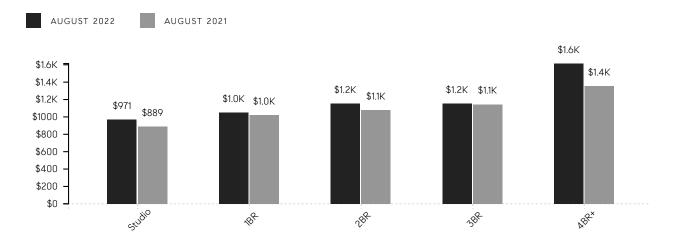
Manhattan Monthly Market Insights

Manhattan Market Insights August 2022

CO-OPS

	AUG 2022	JUL 2022	% CHANGE	AUG 2021	% CHANGE
AVERAGE SALE PRICE	\$1,415,746	\$1,238,405	14.3%	\$1,317,603	7.4%
MEDIAN SALE PRICE	\$863,500	\$845,000	2.2%	\$795,000	8.6%
AVERAGE PRICE PER SQUARE FOOT	\$1,119	\$1,063	5.3%	\$1,049	6.7%
AVERAGE DAYS ON MARKET	125	121	3.3%	159	-21.4%
AVERAGE DISCOUNT	3%	3%		6%	
INVENTORY	2,951	3,195	-7.6%	2,641	11.7%
CONTRACTS SIGNED	445	426	4.5%	679	-34.5%

Average Price Per Square Foot



COMPASS



Compass makes no representations or warranties, express or implied, with respect to future market conditions or prices of residential product at the time the subject property or any competitive property is complete and ready for occupancy or with respect to any report, study, finding, recommendation or other information provided by Compass herein. Moreover, no warranty, express or implied, is made or should be assumed regarding the accuracy, adequacy, completeness, legality, reliability, merchantability or fitness for a particular purpose of any information, in part or whole, contained herein. All material is presented with the understanding that Compass shall not be deemed to provide legal, accounting or other professional services. This is not intended to solicit the purchase or sale of any property. Any and all such warranties are hereby expressly disclaimed. Equal Housing Opportunity.

© Compass. All Rights Reserved. This information may not be copied, used or distributed without Compass' consent.