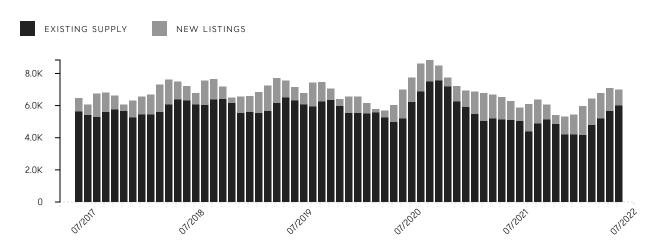


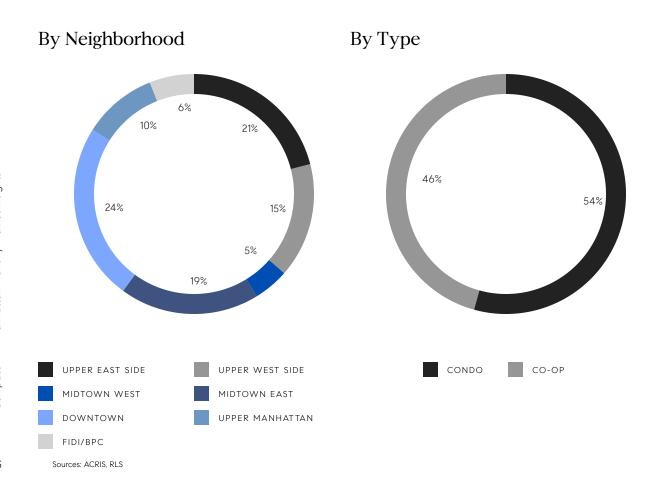


Manhattan Market Insights July 2022

INVENTORY

Total Inventory

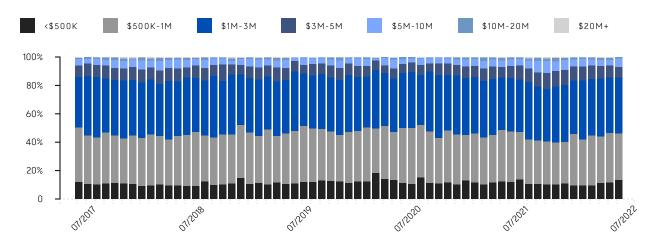


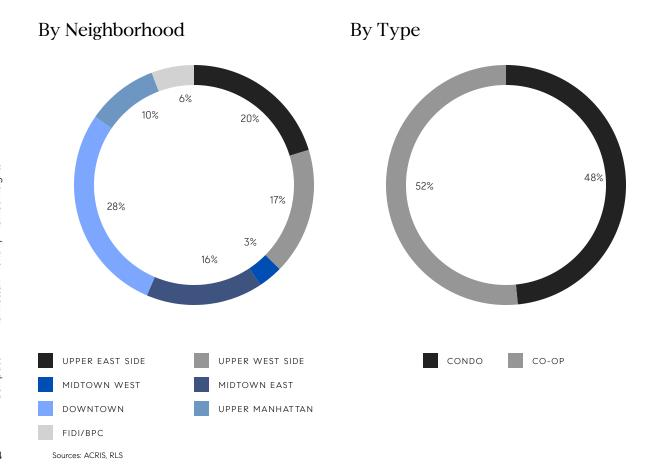


Manhattan Market Insights July 2022

CONTRACTS SIGNED

Market Share By Price (Last Ask)





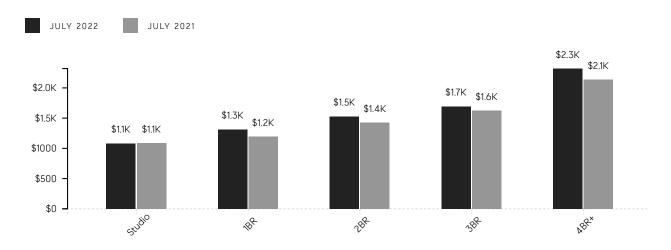
Manhattan Monthly Market Insights

Manhattan Market Insights July 2022

OVERALL

	JUL 2022	JUN 2022	% CHANGE	JUL 2021	% CHANGE
AVERAGE SALE PRICE	\$1,939,702	\$2,061,430	-5.9%	\$1,854,975	4.6%
MEDIAN SALE PRICE	\$1,180,000	\$1,221,500	-3.4%	\$1,200,000	-1.7%
AVERAGE PRICE PER SQUARE FOOT	\$1,468	\$1,494	-1.7%	\$1,376	6.7%
AVERAGE DAYS ON MARKET	134	157	-14.6%	197	-32.0%
AVERAGE DISCOUNT	3%	4%		7%	
INVENTORY	7,006	7,092	-1.2%	6,283	11.5%
CONTRACTS SIGNED	824	1,105	-25.4%	1,459	-43.5%

Average Price Per Square Foot



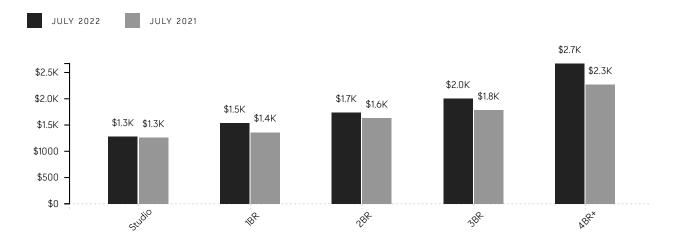
. Manhattan Monthly Market Insights

Manhattan Market Insights July 2022

CONDOS

	JUL 2022	JUN 2022	% CHANGE	JUL 2021	% CHANGE
AVERAGE SALE PRICE	\$2,797,687	\$2,910,089	-3.9%	\$2,456,321	13.9%
MEDIAN SALE PRICE	\$1,720,000	\$1,800,000	-4.4%	\$1,650,000	4.2%
AVERAGE PRICE PER SQUARE FOOT	\$1,733	\$1,794	-3.4%	\$1,583	9.5%
AVERAGE DAYS ON MARKET	150	181	-17.1%	221	-32.1%
AVERAGE DISCOUNT	3%	4%		8%	
INVENTORY	3,804	3,854	-1.3%	3,400	11.9%
CONTRACTS SIGNED	399	506	-21.1%	683	-41.6%

Average Price Per Square Foot



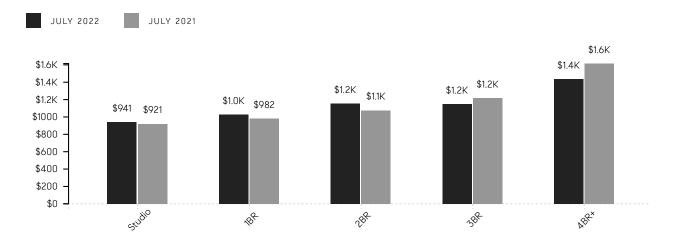
Manhattan Monthly Market Insights

Manhattan Market Insights July 2022

CO-OPS

	JUL 2022	JUN 2022	% CHANGE	JUL 2021	% CHANGE
AVERAGE SALE PRICE	\$1,287,565	\$1,423,780	-9.6%	\$1,315,372	-2.1%
MEDIAN SALE PRICE	\$865,000	\$849,000	1.9%	\$870,000	-0.6%
AVERAGE PRICE PER SQUARE FOOT	\$1,077	\$1,106	-2.6%	\$1,048	2.8%
AVERAGE DAYS ON MARKET	122	141	-13.5%	178	-31.5%
AVERAGE DISCOUNT	3%	4%		7%	
INVENTORY	3,202	3,238	-1.1%	2,883	11.1%
CONTRACTS SIGNED	425	599	-29.0%	776	-45.2%

Average Price Per Square Foot



COMPASS



Compass makes no representations or warranties, express or implied, with respect to future market conditions or prices of residential product at the time the subject property or any competitive property is complete and ready for occupancy or with respect to any report, study, finding, recommendation or other information provided by Compass herein. Moreover, no warranty, express or implied, is made or should be assumed regarding the accuracy, adequacy, completeness, legality, reliability, merchantability or fitness for a particular purpose of any information, in part or whole, contained herein. All material is presented with the understanding that Compass shall not be deemed to provide legal, accounting or other professional services. This is not intended to solicit the purchase or sale of any property. Any and all such warranties are hereby expressly disclaimed. Equal Housing Opportunity.

© Compass. All Rights Reserved. This information may not be copied, used or distributed without Compass' consent.