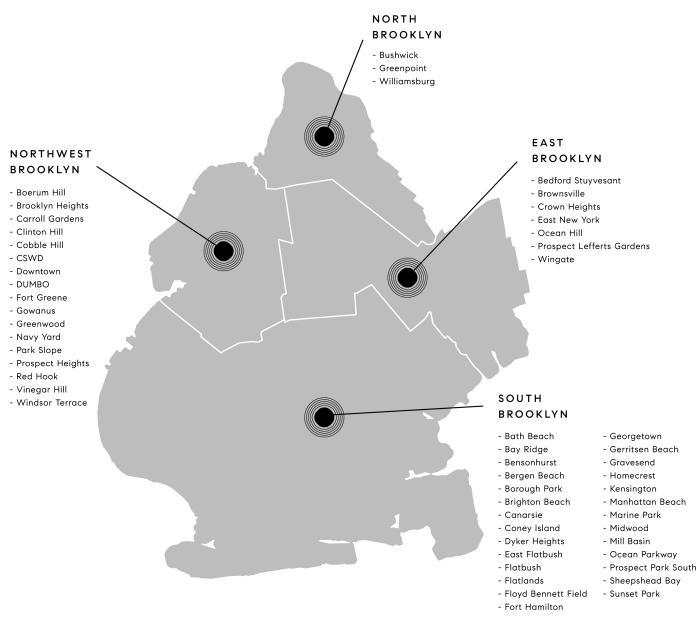
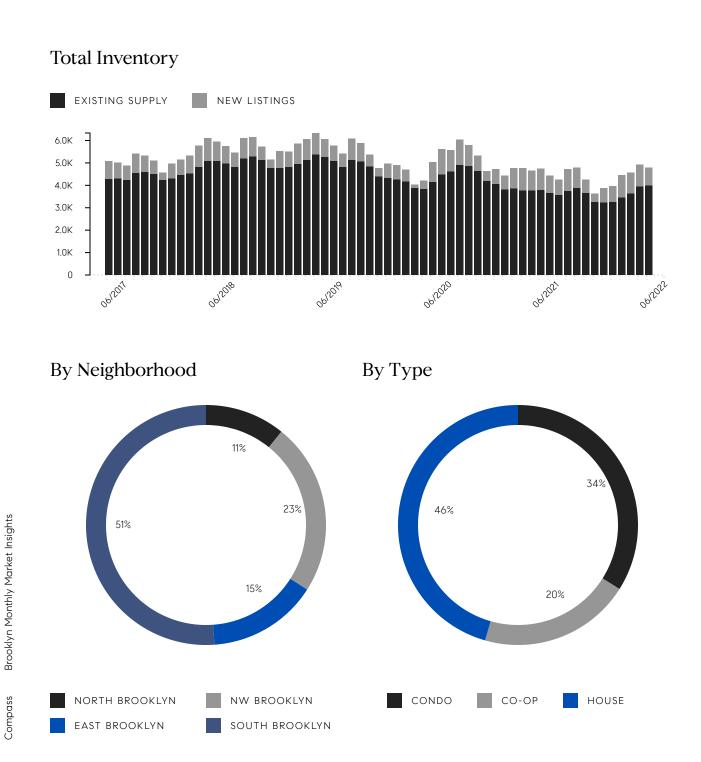


1 Montague Terrace (Photo: Evan Joseph)

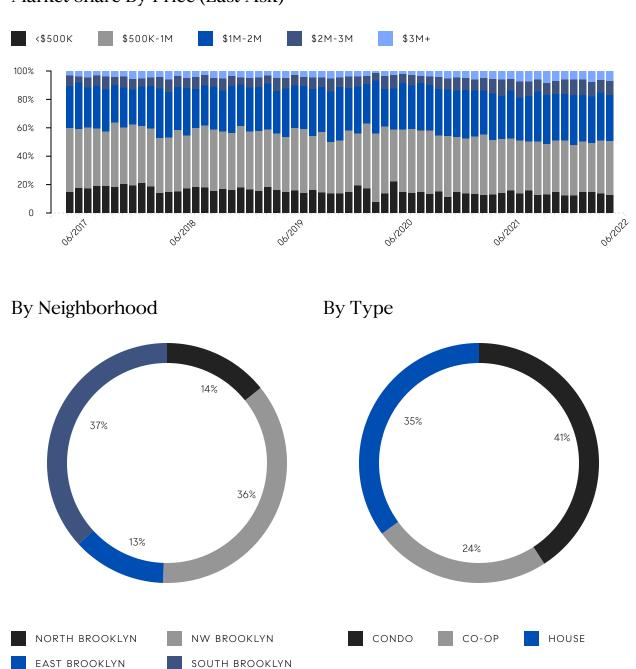
#### NEIGHBORHOOD MAP



### INVENTORY



### CONTRACTS SIGNED

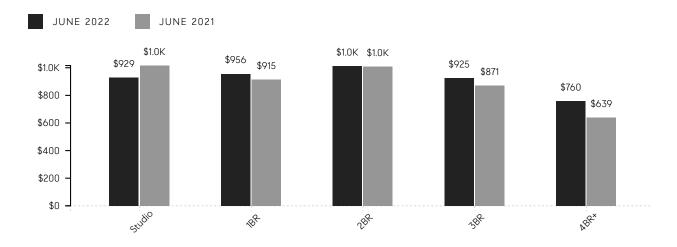


### Market Share By Price (Last Ask)

#### OVERALL

	JUN 2022	MAY 2022	% CHANGE	JUN 2021	% CHANGE
AVERAGE SALE PRICE	\$1,307,004	\$1,233,666	5.9%	\$1,153,937	13.3%
MEDIAN SALE PRICE	\$961,400	\$960,000	0.1%	\$925,000	3.9%
AVERAGE PRICE PER SQUARE FOOT	\$917	\$879	4.3%	\$869	5.5%
AVERAGE DAYS ON MARKET	119	149	-20.1%	156	-23.7%
AVERAGE DISCOUNT	2%	3%	-	5%	-
INVENTORY	3,993	3,939	1.4%	3,801	5.1%
CONTRACTS SIGNED	754	827	-8.8%	1,044	-27.8%

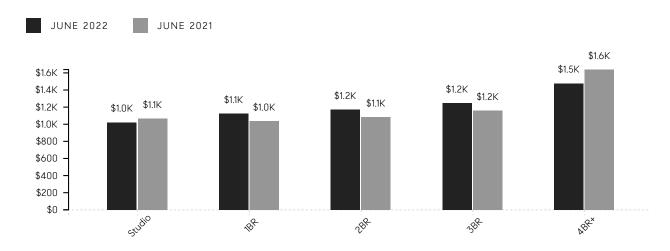
## Average Price Per Square Foot



#### CONDOS

	JUN 2022	MAY 2022	% CHANGE	JUN 2021	% CHANGE
AVERAGE SALE PRICE	\$1,302,153	\$1,190,436	9.4%	\$1,126,928	15.5%
MEDIAN SALE PRICE	\$975,000	\$925,000	5.4%	\$955,500	2.0%
AVERAGE PRICE PER SQUARE FOOT	\$1,174	\$1,136	3.3%	\$1,091	7.6%
AVERAGE DAYS ON MARKET	134	180	-25.6%	169	-20.7%
AVERAGE DISCOUNT	1%	1%	-	4%	-
INVENTORY	1,356	1,373	-1.2%	1,352	0.3%
CONTRACTS SIGNED	308	336	-8.3%	429	-28.2%

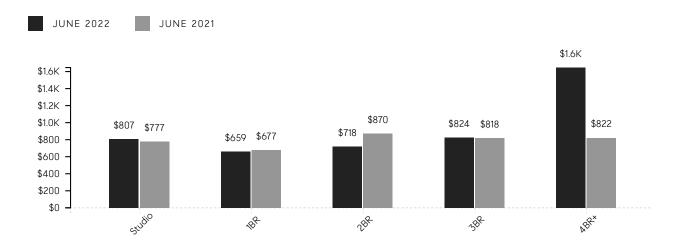
## Average Price Per Square Foot



#### CO-OPS

	JUN 2022	MAY 2022	% CHANGE	JUN 2021	% CHANGE
AVERAGE SALE PRICE	\$677,523	\$737,838	-8.2%	\$735,395	-7.9%
MEDIAN SALE PRICE	\$535,000	\$545,000	-1.8%	\$610,000	-12.3%
AVERAGE PRICE PER SQUARE FOOT	\$708	\$782	-9.5%	\$779	-9.1%
AVERAGE DAYS ON MARKET	125	131	-4.6%	141	-11.3%
AVERAGE DISCOUNT	2%	3%	-	4%	-
INVENTORY	817	809	1.0%	881	-7.3%
CONTRACTS SIGNED	182	211	-13.7%	248	-26.6%

### Average Price Per Square Foot



### HOUSES

	JUN 2022	MAY 2022	% CHANGE	JUN 2021	% CHANGE
AVERAGE SALE PRICE	\$1,726,960	\$1,465,899	17.8%	\$1,375,524	25.5%
MEDIAN SALE PRICE	\$1,300,000	\$1,150,000	13.0%	\$995,500	30.6%
AVERAGE PRICE PER SQUARE FOOT	\$703	\$655	7.3%	\$601	17.0%
AVERAGE DAYS ON MARKET	98	128	-23.4%	151	-35.1%
AVERAGE DISCOUNT	2%	5%	-	7%	-
INVENTORY	1,820	1,757	3.6%	1,568	16.1%
CONTRACTS SIGNED	264	280	-5.7%	367	-28.1%

COMPASS

 $\sim$   $\sim$   $\sim$   $\sim$   $\sim$ / / / / / / / //// | | | | | / ------

Compass makes no representations or warranties, express or implied, with respect to future market conditions or prices of residential product at the time the subject property or any competitive property is complete and ready for occupancy or with respect to any report, study, finding, recommendation or other information provided by Compass herein. Moreover, no warranty, express or implied, is made or should be assumed regarding the accuracy, adequacy, completeness, legality, reliability, merchantability or fitness for a particular purpose of any information, in part or whole, contained herein. All material is presented with the understanding that Compass shall not be deemed to provide legal, accounting or other professional services. This is not intended to solicit the purchase or sale of any property. Any and all such warranties are hereby expressly disclaimed. Equal Housing Opportunity.

© Compass. All Rights Reserved. This information may not be copied, used or distributed without Compass' consent.