

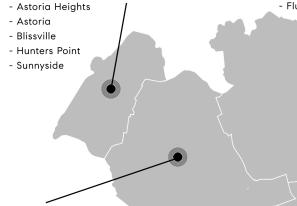
NEIGHBORHOOD MAP

NORTHWESTERN QUEENS



- Auburndale
- Bay Terrace
- Bayside
- Bellerose
- College Point
- Douglaston-Little Neck
- Floral Park
- Flushing Meadows/Corona Park
- Flushing

- Fresh Meadows
- Glen Oaks
- Hillcrest
- Kew Gardens Hills
- Malba
- Murray Hill
- Oakland Gardens
- Pomonok
- Utopia
- Whitestone



CENTRAL QUEENS

- Briarwood
- Corona
- East Elmhurst
- Forest Hills Gardens
- Forest Hills
- Glendale
- Jackson Heights
- Kew Gardens
- Maspeth
- Middle Village
- Rego Park
- Ridgewood
- Woodside

SOUTHWESTERN QUEENS

- Howard Beach
- Ozone Park
- Richmond Hill
- South Ozone Park
- Woodhaven

SOUTHEASTERN QUEENS

- Cambria Heights
- Hollis
- Holliswood
- Jamaica Estates
- Jamaica Hills
- Jamaica
- Laurelton
- Queens Village
- Rochdale
- Rosedale
- Springfield Gardens
- St. Albans

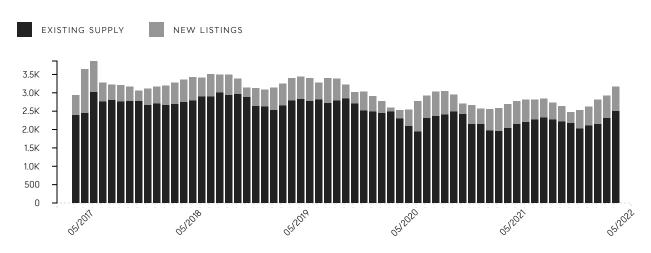
THE ROCKAWAYS

- Arverne
- Belle Harbor
- Breezy Point
- Broad Channel
- Far Rockaway
- Fort Tilden
- Jacob Riis Park
- Neponsit
- Rockaway Beach
- Rockaway Park
- Roxbury

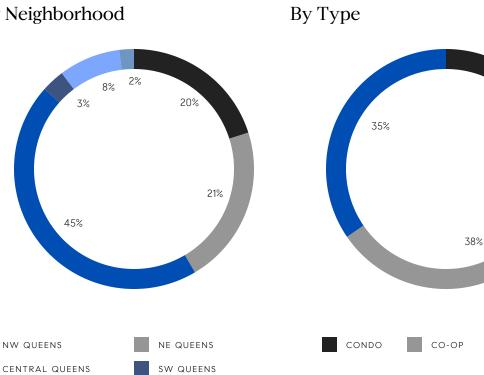


INVENTORY

Total Inventory







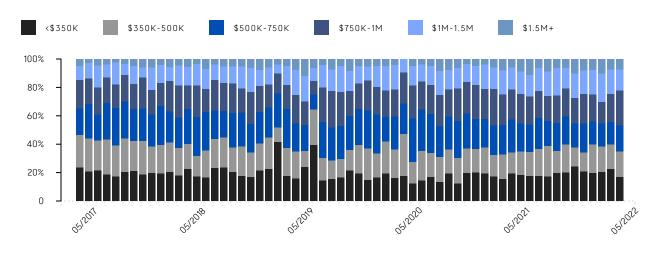
THE ROCKAWAYS

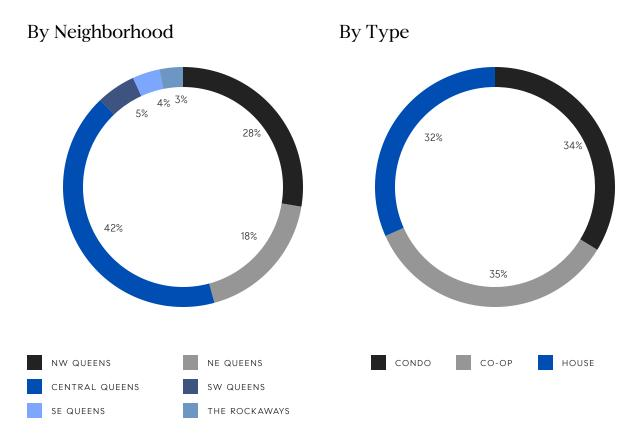
HOUSE

SE QUEENS

CONTRACTS SIGNED

Market Share By Price (Last Ask)





Queens Monthly Market Insights

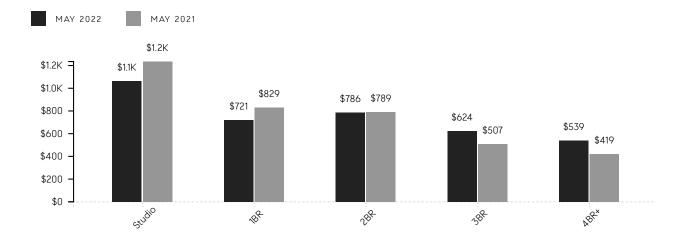
obbudge

Queens Market Insights May 2022

OVERALL

	MAY 2022	APR 2022	% CHANGE	MAY 2021	% CHANGE
AVERAGE SALE PRICE	\$761,982	\$737,794	3.3%	\$725,696	5.0%
MEDIAN SALE PRICE	\$639,000	\$660,000	-3.2%	\$690,000	-7.4%
AVERAGE PRICE PER SQUARE FOOT	\$687	\$613	12.1%	\$665	3.3%
AVERAGE DAYS ON MARKET	155	132	17.4%	132	17.4%
AVERAGE DISCOUNT	3%	5%		7%	
INVENTORY	3,171	2,925	8.4%	2,693	17.7%
CONTRACTS SIGNED	385	480	-19.8%	453	-15.0%

Average Price Per Square Foot



Queens Monthly Market Insights

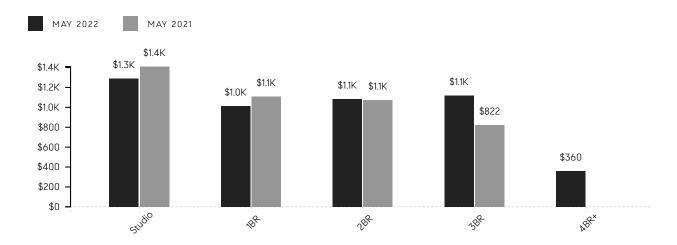
obbudge

Queens Market Insights May 2022

CONDOS

	MAY 2022	APR 2022	% CHANGE	MAY 2021	% CHANGE
AVERAGE SALE PRICE	\$859,815	\$684,776	25.6%	\$799,324	7.6%
MEDIAN SALE PRICE	\$749,500	\$610,950	22.7%	\$715,000	4.8%
AVERAGE PRICE PER SQUARE FOOT	\$1,055	\$919	14.8%	\$1,096	-3.7%
AVERAGE DAYS ON MARKET	196	143	37.1%	162	21.0%
AVERAGE DISCOUNT	3%	4%		7%	
INVENTORY	838	742	12.9%	748	12.0%
CONTRACTS SIGNED	130	121	7.4%	135	-3.7%

Average Price Per Square Foot



Queens Monthly Market Insights

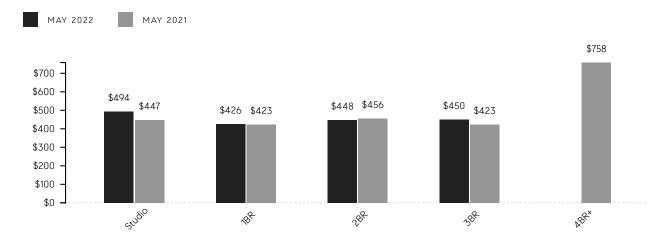
obbudge

Queens Market Insights May 2022

CO-OPS

	MAY 2022	APR 2022	% CHANGE	MAY 2021	% CHANGE
AVERAGE SALE PRICE	\$366,024	\$351,754	4.1%	\$360,864	1.4%
MEDIAN SALE PRICE	\$330,000	\$325,000	1.5%	\$328,529	0.4%
AVERAGE PRICE PER SQUARE FOOT	\$437	\$436	0.2%	\$439	-0.5%
AVERAGE DAYS ON MARKET	191	155	23.2%	143	33.6%
AVERAGE DISCOUNT	4%	7%		6%	
INVENTORY	1,212	1,158	4.7%	1,095	10.7%
CONTRACTS SIGNED	133	200	-33.5%	172	-22.7%


Average Price Per Square Foot



HOUSES

	MAY 2022	APR 2022	% CHANGE	MAY 2021	% CHANGE
AVERAGE SALE PRICE	\$1,035,210	\$928,326	11.5%	\$841,476	23.0%
MEDIAN SALE PRICE	\$935,000	\$850,000	10.0%	\$797,500	17.2%
AVERAGE PRICE PER SQUARE FOOT	\$558	\$536	4.1%	\$453	23.2%
AVERAGE DAYS ON MARKET	90	101	-10.9%	100	-10.0%
AVERAGE DISCOUNT	3%	5%		7%	
INVENTORY	1,121	1,025	9.4%	850	31.9%
CONTRACTS SIGNED	122	159	-23.3%	146	-16.4%

COMPASS



Compass makes no representations or warranties, express or implied, with respect to future market conditions or prices of residential product at the time the subject property or any competitive property is complete and ready for occupancy or with respect to any report, study, finding, recommendation or other information provided by Compass herein. Moreover, no warranty, express or implied, is made or should be assumed regarding the accuracy, adequacy, completeness, legality, reliability, merchantability or fitness for a particular purpose of any information, in part or whole, contained herein. All material is presented with the understanding that Compass shall not be deemed to provide legal, accounting or other professional services. This is not intended to solicit the purchase or sale of any property. Any and all such warranties are hereby expressly disclaimed. Equal Housing Opportunity.

© Compass. All Rights Reserved. This information may not be copied, used or distributed without Compass' consent.