February 2022

West New York Market Insights

West New York

FEBRUARY 2022

UNDER CONTRACT

UNITS SOLD

\$522K \$461K \$311K 22 \$412K 25 Total Median Median Average Total Average Price **Properties** Price Price **Properties** Price 0% 127% Change From Decrease From Increase From Increase From Increase From Decrease From Feb 2021 Feb 2021 Feb 2021 Feb 2021 Feb 2021 Feb 2021

Feb 2022

Feb 2021

% Change

Property Statistics

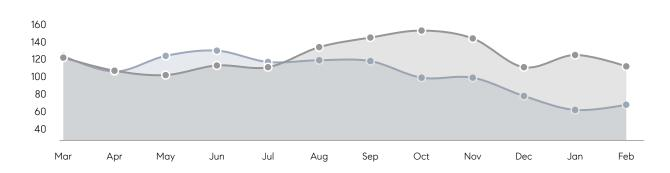
| | | reb zuzz | reb 2021 | % Change |
|----------------|--------------------|-----------|-----------|----------|
| Overall | AVERAGE DOM | 60 | 73 | -18% |
| | % OF ASKING PRICE | 97% | 95% | |
| | AVERAGE SOLD PRICE | \$461,773 | \$508,091 | -9.1% |
| | # OF CONTRACTS | 22 | 22 | 0.0% |
| | NEW LISTINGS | 36 | 25 | 44% |
| Houses | AVERAGE DOM | 36 | 42 | -14% |
| | % OF ASKING PRICE | 94% | 91% | |
| | AVERAGE SOLD PRICE | \$339,500 | \$400,000 | -15% |
| | # OF CONTRACTS | 3 | 0 | 0% |
| | NEW LISTINGS | 2 | 0 | 0% |
| Condo/Co-op/TH | AVERAGE DOM | 62 | 76 | -18% |
| | % OF ASKING PRICE | 98% | 95% | |
| | AVERAGE SOLD PRICE | \$474,000 | \$518,900 | -9% |
| | # OF CONTRACTS | 19 | 22 | -14% |
| | NEW LISTINGS | 34 | 25 | 36% |
| | | | | |

West New York

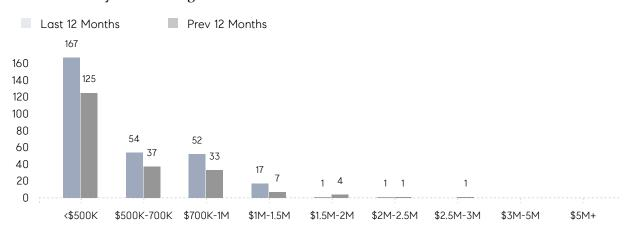
FEBRUARY 2022

Monthly Inventory

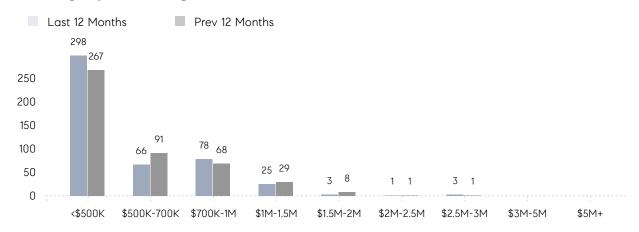




Contracts By Price Range



Listings By Price Range



COMPASS



Compass makes no representations or warranties, express or implied, with respect to future market conditions or prices of residential product at the time the subject property or any competitive property is complete and ready for occupancy or with respect to any report, study, finding, recommendation or other information provided by Compass herein. Moreover, no warranty, express or implied, is made or should be assumed regarding the accuracy, adequacy, completeness, legality, reliability, merchantability or fitness for a particular purpose of any information, in part or whole, contained herein. All material is presented with the understanding that Compass shall not be deemed to provide legal, accounting or other professional services. This is not intended to solicit the purchase or sale of any property. Any and all such warranties are hereby expressly disclaimed. Equal Housing Opportunity.

© Compass. All Rights Reserved. This information may not be copied, used or distributed without Compass' consent.