February 2022

Morris Plains Market Insights

Morris Plains

FEBRUARY 2022

UNDER CONTRACT

Feb 2021

UNITS SOLD

Feb 2021

Feb 2021

\$565K \$512K 9 \$514K Median Median Total Total Average Average Price **Properties** Price Price **Properties** Price 29% Increase From Decrease From Increase From Increase From Decrease From Decrease From Feb 2021

Property Statistics

Feb 2021

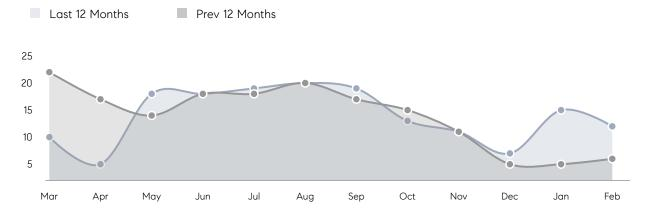
Feb 2021

| | | Feb 2022 | Feb 2021 | % Change |
|----------------|--------------------|-----------|-----------|----------|
| Overall | AVERAGE DOM | 22 | 32 | -31% |
| | % OF ASKING PRICE | 103% | 101% | |
| | AVERAGE SOLD PRICE | \$512,750 | \$539,278 | -4.9% |
| | # OF CONTRACTS | 9 | 7 | 28.6% |
| | NEW LISTINGS | 11 | 9 | 22% |
| Houses | AVERAGE DOM | 16 | 29 | -45% |
| | % OF ASKING PRICE | 104% | 101% | |
| | AVERAGE SOLD PRICE | \$533,000 | \$596,571 | -11% |
| | # OF CONTRACTS | 8 | 6 | 33% |
| | NEW LISTINGS | 5 | 8 | -37% |
| Condo/Co-op/TH | AVERAGE DOM | 41 | 43 | -5% |
| | % OF ASKING PRICE | 99% | 102% | |
| | AVERAGE SOLD PRICE | \$452,000 | \$338,750 | 33% |
| | # OF CONTRACTS | 1 | 1 | 0% |
| | NEW LISTINGS | 6 | 1 | 500% |

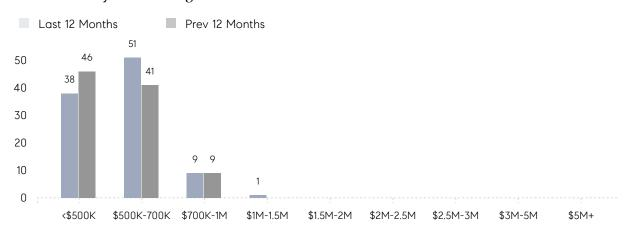
Morris Plains

FEBRUARY 2022

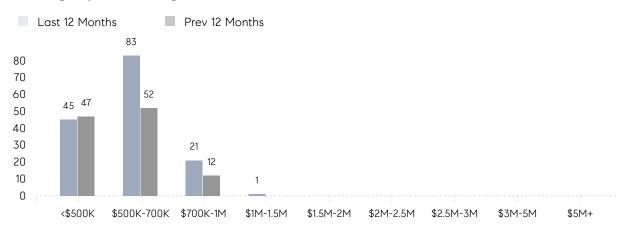
Monthly Inventory



Contracts By Price Range



Listings By Price Range



COMPASS



Compass makes no representations or warranties, express or implied, with respect to future market conditions or prices of residential product at the time the subject property or any competitive property is complete and ready for occupancy or with respect to any report, study, finding, recommendation or other information provided by Compass herein. Moreover, no warranty, express or implied, is made or should be assumed regarding the accuracy, adequacy, completeness, legality, reliability, merchantability or fitness for a particular purpose of any information, in part or whole, contained herein. All material is presented with the understanding that Compass shall not be deemed to provide legal, accounting or other professional services. This is not intended to solicit the purchase or sale of any property. Any and all such warranties are hereby expressly disclaimed. Equal Housing Opportunity.

© Compass. All Rights Reserved. This information may not be copied, used or distributed without Compass' consent.