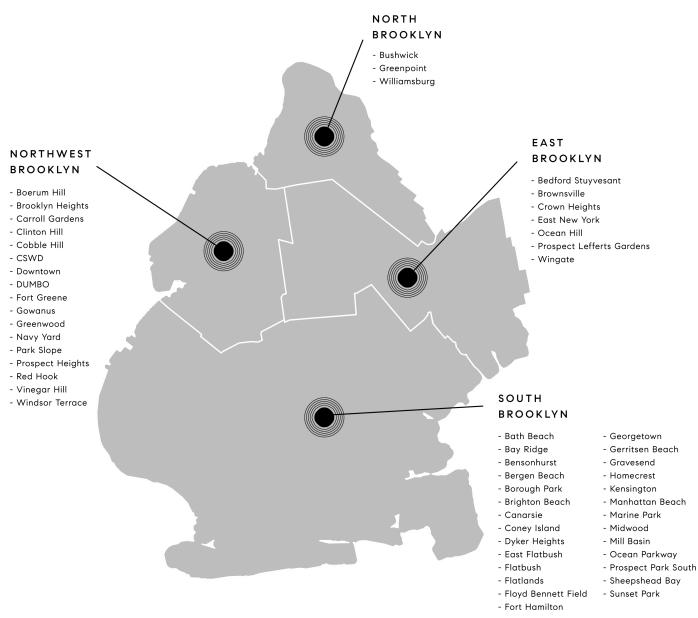
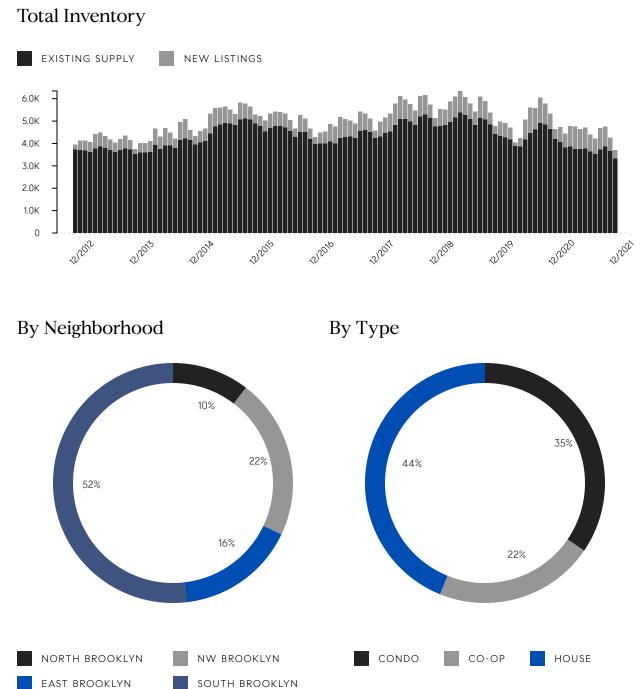


NEIGHBORHOOD MAP

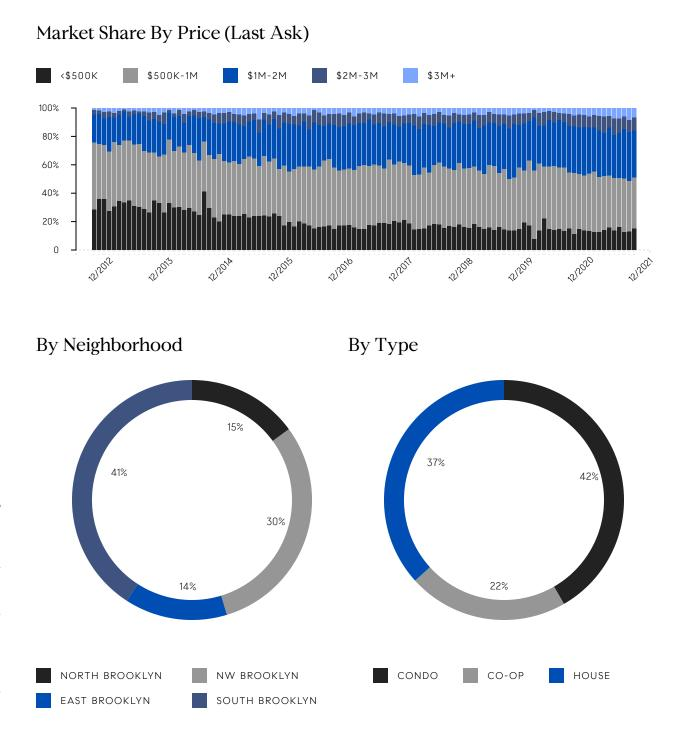


INVENTORY



Brooklyn Monthly Market Insights Compass

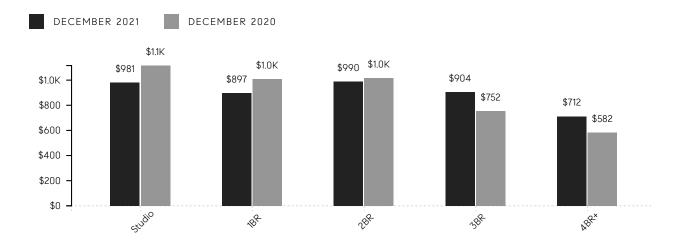
CONTRACTS SIGNED



OVERALL

	DEC 2021	NOV 2021	% CHANGE	DEC 2020	% CHANGE
AVERAGE SALE PRICE	\$1,295,736	\$1,117,602	15.9%	\$1,082,181	19.7%
MEDIAN SALE PRICE	\$968,500	\$940,000	3.0%	\$875,000	10.7%
AVERAGE PRICE PER SQUARE FOOT	\$878	\$836	5.0%	\$833	5.4%
AVERAGE DAYS ON MARKET	123	123	0.0%	138	-10.9%
AVERAGE DISCOUNT	2%	4%	-	7%	-
INVENTORY	3,327	3,681	-9.6%	4,204	-20.9%
CONTRACTS SIGNED	708	842	-15.9%	769	-7.9%

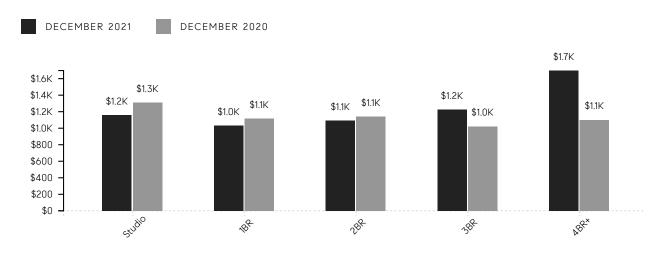
Average Price Per Square Foot



CONDOS

	DEC 2021	NOV 2021	% CHANGE	DEC 2020	% CHANGE
AVERAGE SALE PRICE	\$1,371,400	\$1,150,607	19.2%	\$1,043,795	31.4%
MEDIAN SALE PRICE	\$995,000	\$935,000	6.4%	\$905,000	9.9%
AVERAGE PRICE PER SQUARE FOOT	\$1,126	\$1,116	0.9%	\$1,123	0.3%
AVERAGE DAYS ON MARKET	141	144	-2.1%	152	-7.2%
AVERAGE DISCOUNT	2%	3%	-	6%	-
INVENTORY	1,149	1,298	-11.5%	1,476	-22.2%
CONTRACTS SIGNED	295	352	-16.2%	331	-10.9%

Average Price Per Square Foot



CO-OPS

	DEC 2021	NOV 2021	% CHANGE	DEC 2020	% CHANGE
AVERAGE SALE PRICE	\$699,855	\$675,395	3.6%	\$689,593	1.5%
MEDIAN SALE PRICE	\$552,000	\$468,834	17.7%	\$546,984	0.9%
AVERAGE PRICE PER SQUARE FOOT	\$678	\$755	-10.2%	\$770	-11.9%
AVERAGE DAYS ON MARKET	107	116	-7.8%	116	-7.8%
AVERAGE DISCOUNT	2%	2%	-	5%	-
INVENTORY	718	806	-10.9%	913	-21.4%
CONTRACTS SIGNED	153	168	-8.9%	165	-7.3%

Average Price Per Square Foot



HOUSES

		DEC 2021	NOV 2021	% CHANGE	DEC 2020	% CHANGE	
AVERA	GE SALE PRICE	\$1,519,292	\$1,286,931	18.1%	\$1,253,743	21.2%	
MEDIA	N SALE PRICE	\$1,249,000	\$1,064,000	17.4%	\$965,000	29.4%	
AVER/	GE PRICE PER SQUARE FOOT	\$647	\$589	9.8%	\$573	12.9%	
AVER/	GE DAYS ON MARKET	113	108	4.6%	141	-19.9%	
AVER/	GE DISCOUNT	2%	7%	-	10%	-	
INVEN	ITORY	1,460	1,577	-7.4%	1,815	-19.6%	
CONTR	ACTS SIGNED	260	322	-19.3%	273	-4.8%	

COMPASS

 \sim \sim \sim \sim \sim / / / / / / / //// | | | | | / ------

Compass makes no representations or warranties, express or implied, with respect to future market conditions or prices of residential product at the time the subject property or any competitive property is complete and ready for occupancy or with respect to any report, study, finding, recommendation or other information provided by Compass herein. Moreover, no warranty, express or implied, is made or should be assumed regarding the accuracy, adequacy, completeness, legality, reliability, merchantability or fitness for a particular purpose of any information, in part or whole, contained herein. All material is presented with the understanding that Compass shall not be deemed to provide legal, accounting or other professional services. This is not intended to solicit the purchase or sale of any property. Any and all such warranties are hereby expressly disclaimed. Equal Housing Opportunity.

© Compass. All Rights Reserved. This information may not be copied, used or distributed without Compass' consent.