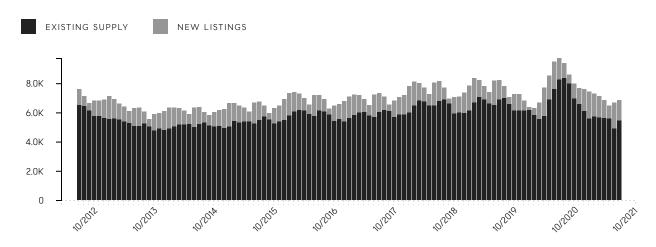
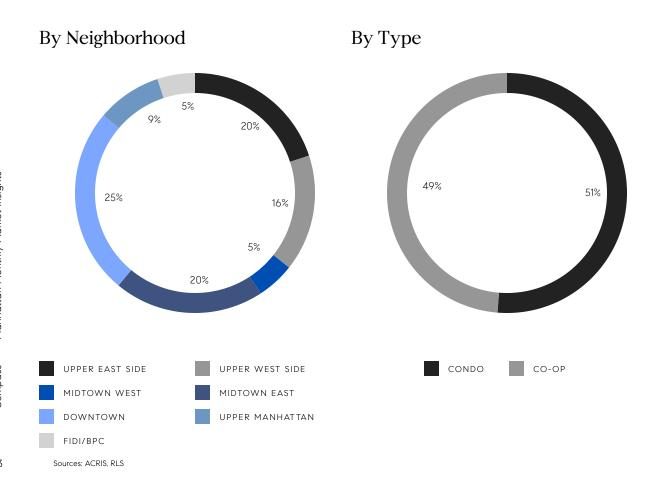


Manhattan Market Insights October 2021

INVENTORY

Total Inventory

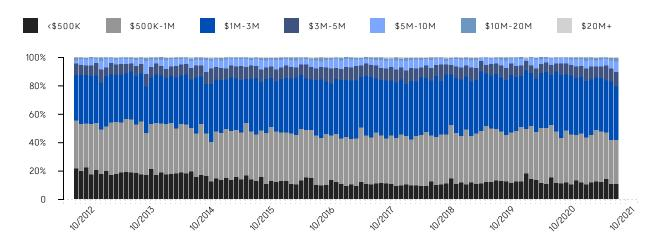


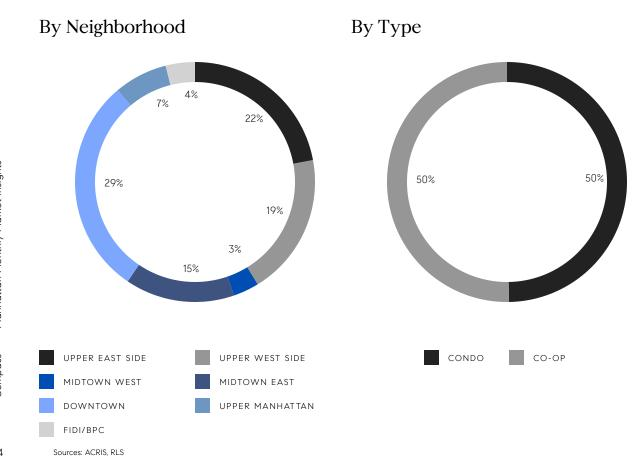


Manhattan Market Insights October 2021

CONTRACTS SIGNED

Market Share By Price (Last Ask)





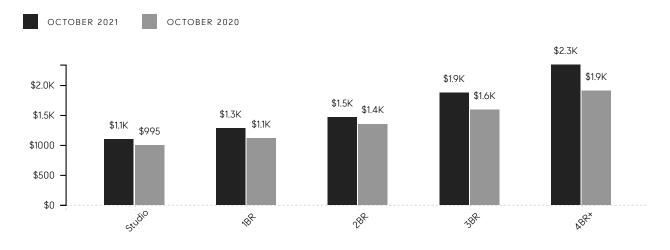
Manhattan Monthly Market Insights

Manhattan Market Insights October 2021

OVERALL

	OCT 2021	SEP 2021	% CHANGE	OCT 2020	% CHANGE
AVERAGE SALE PRICE	\$1,989,749	\$1,944,537	2.3%	\$1,807,892	10.1%
MEDIAN SALE PRICE	\$1,195,000	\$1,027,500	16.3%	\$980,000	21.9%
AVERAGE PRICE PER SQUARE FOOT	\$1,465	\$1,382	6.0%	\$1,268	15.5%
AVERAGE DAYS ON MARKET	169	165	2.4%	189	-10.6%
AVERAGE DISCOUNT	4%	6%		10%	
INVENTORY	6,839	6,669	2.5%	9,724	-29.7%
CONTRACTS SIGNED	1,325	1,047	26.6%	990	33.8%

Average Price Per Square Foot



Manhattan Monthly Market Insights

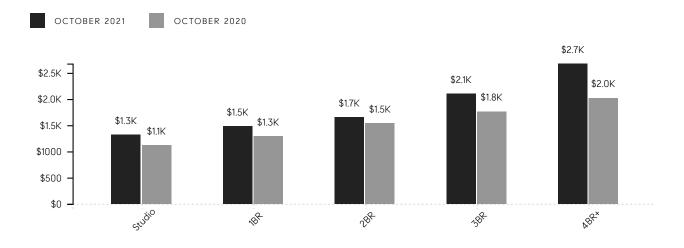
000000

Manhattan Market Insights October 2021

CONDOS

	OCT 2021	SEP 2021	% CHANGE	OCT 2020	% CHANGE
AVERAGE SALE PRICE	\$2,759,454	\$3,020,266	-8.6%	\$2,562,959	7.7%
MEDIAN SALE PRICE	\$1,800,000	\$1,700,000	5.9%	\$1,575,000	14.3%
AVERAGE PRICE PER SQUARE FOOT	\$1,713	\$1,658	3.3%	\$1,479	15.8%
AVERAGE DAYS ON MARKET	205	190	7.9%	212	-3.3%
AVERAGE DISCOUNT	4%	7%		11%	
INVENTORY	3,506	3,425	2.4%	4,949	-29.2%
CONTRACTS SIGNED	659	573	15.0%	408	61.5%

Average Price Per Square Foot



Manhattan Monthly Market Insights

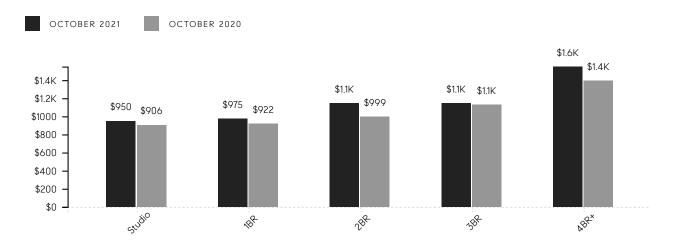
220000

Manhattan Market Insights October 2021

CO-OPS

	OCT 2021	SEP 2021	% CHANGE	OCT 2020	% CHANGE
AVERAGE SALE PRICE	\$1,360,784	\$1,180,399	15.3%	\$1,103,872	23.3%
MEDIAN SALE PRICE	\$840,000	\$761,250	10.3%	\$750,000	12.0%
AVERAGE PRICE PER SQUARE FOOT	\$1,066	\$1,006	6.0%	\$967	10.2%
AVERAGE DAYS ON MARKET	143	147	-2.7%	170	-15.9%
AVERAGE DISCOUNT	4%	6%		9%	
INVENTORY	3,333	3,244	2.7%	4,775	-30.2%
CONTRACTS SIGNED	666	474	40.5%	582	14.4%

Average Price Per Square Foot



COMPASS

Compass makes no representations or warranties, express or implied, with respect to future market conditions or prices of residential product at the time the subject property or any competitive property is complete and ready for occupancy or with respect to any report, study, finding, recommendation or other information provided by Compass herein. Moreover, no warranty, express or implied, is made or should be assumed regarding the accuracy, adequacy, completeness, legality, reliability, merchantability or fitness for a particular purpose of any information, in part or whole, contained herein. All material is presented with the understanding that Compass shall not be deemed to provide legal, accounting or other professional services. This is not intended to solicit the purchase or sale of any property. Any and all such warranties are hereby expressly disclaimed. Equal Housing Opportunity.

© Compass. All Rights Reserved. This information may not be copied, used or distributed without Compass' consent.