COMPASS

August 2022

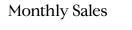
Woodbury Market Insights

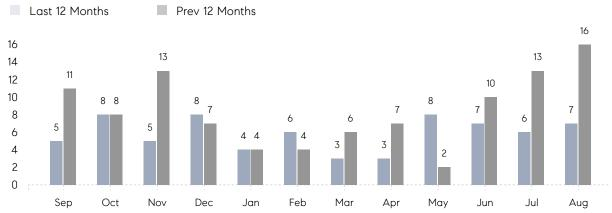
Woodbury

NASSAU, AUGUST 2022

Property Statistics

		Aug 2022	Aug 2021	% Change	
Single-Family	# OF SALES	7	16	-56.2%	_
	SALES VOLUME	\$8,482,000	\$19,375,000	-56.2%	
	AVERAGE PRICE	\$1,211,714	\$1,210,938	0.1%	
	AVERAGE DOM	46	45	2.2%	

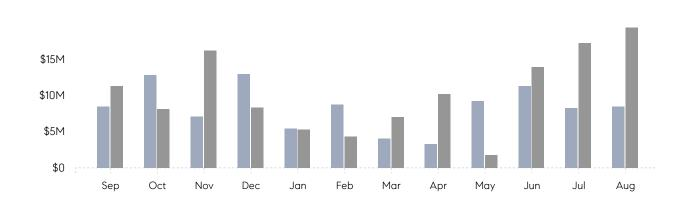




Monthly Total Sales Volume

Prev 12 Months

Last 12 Months



COMPASS

 \sim \sim \sim \sim \sim / / / / / / / //// | | | | | / ------

Compass makes no representations or warranties, express or implied, with respect to future market conditions or prices of residential product at the time the subject property or any competitive property is complete and ready for occupancy or with respect to any report, study, finding, recommendation or other information provided by Compass herein. Moreover, no warranty, express or implied, is made or should be assumed regarding the accuracy, adequacy, completeness, legality, reliability, merchantability or fitness for a particular purpose of any information, in part or whole, contained herein. All material is presented with the understanding that Compass shall not be deemed to provide legal, accounting or other professional services. This is not intended to solicit the purchase or sale of any property. Any and all such warranties are hereby expressly disclaimed. Equal Housing Opportunity.

© Compass. All Rights Reserved. This information may not be copied, used or distributed without Compass' consent.