January 2022

Wood-Ridge Market Insights

Wood-Ridge

JANUARY 2022

UNDER CONTRACT

UNITS SOLD

Jan 2022 Jan 2021

% Change

6	\$506K	\$497K	15	\$558K	\$560K
Total	Average	Median	Total	Average	Median
Properties	Price	Price	Properties	Price	Price
-40%	-5%	-13%	25%	4%	0%
Decrease From	Decrease From	Decrease From	Increase From	Increase From	Change From
Jan 2021	Jan 2021				

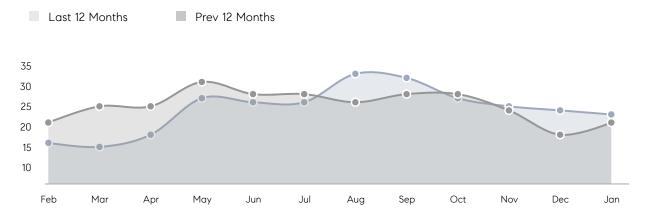
Property Statistics

29	14%
98%	
\$535,458	4.2%
10	-40.0%
14	-64%
16	75%
98%	
\$612,071	-13%
4	-25%
7	-86%
48	-23%
99%	
\$428,200	34%
6	-50%
7	-43%
	98% \$535,458 10 14 16 98% \$612,071 4 7 48 99% \$428,200 6

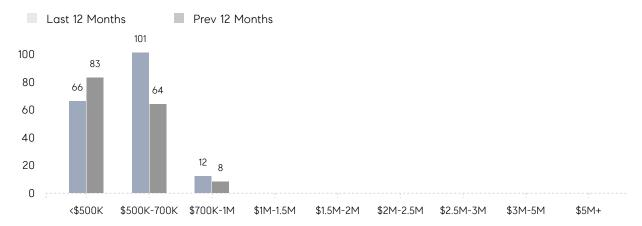
Wood-Ridge

JANUARY 2022

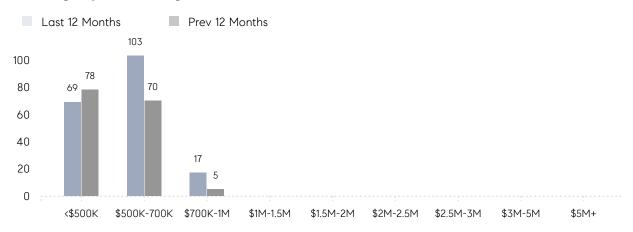
Monthly Inventory



Contracts By Price Range



Listings By Price Range



COMPASS



Compass makes no representations or warranties, express or implied, with respect to future market conditions or prices of residential product at the time the subject property or any competitive property is complete and ready for occupancy or with respect to any report, study, finding, recommendation or other information provided by Compass herein. Moreover, no warranty, express or implied, is made or should be assumed regarding the accuracy, adequacy, completeness, legality, reliability, merchantability or fitness for a particular purpose of any information, in part or whole, contained herein. All material is presented with the understanding that Compass shall not be deemed to provide legal, accounting or other professional services. This is not intended to solicit the purchase or sale of any property. Any and all such warranties are hereby expressly disclaimed. Equal Housing Opportunity.

© Compass. All Rights Reserved. This information may not be copied, used or distributed without Compass' consent.