February 2023

# West Orange Market Insights

# West Orange

FEBRUARY 2023

UNDER CONTRACT

Feb 2022

UNITS SOLD

Feb 2022

% Chanae

Feb 2022

\$647K \$662K 55 \$549K 20 Median Median Total Total Average Average **Properties** Price Price **Properties** Price Price 10% Increase From Increase From Increase From Increase From Decrease From Increase From Feb 2022 Feb 2022

## **Property Statistics**

Feb 2022

Feb 2022

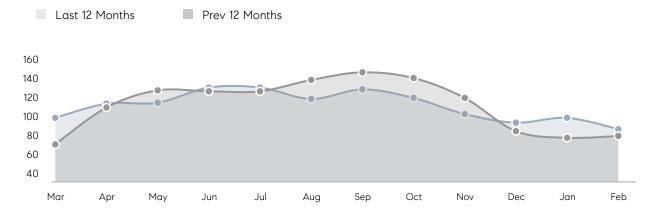
|                |                    | reb 2023  | reb zuzz  | ∞ Change |
|----------------|--------------------|-----------|-----------|----------|
| Overall        | AVERAGE DOM        | 35        | 53        | -34%     |
|                | % OF ASKING PRICE  | 100%      | 105%      |          |
|                | AVERAGE SOLD PRICE | \$647,075 | \$490,472 | 31.9%    |
|                | # OF CONTRACTS     | 55        | 50        | 10.0%    |
|                | NEW LISTINGS       | 42        | 52        | -19%     |
| Houses         | AVERAGE DOM        | 34        | 58        | -41%     |
|                | % OF ASKING PRICE  | 101%      | 106%      |          |
|                | AVERAGE SOLD PRICE | \$668,969 | \$521,034 | 28%      |
|                | # OF CONTRACTS     | 40        | 34        | 18%      |
|                | NEW LISTINGS       | 29        | 38        | -24%     |
| Condo/Co-op/TH | AVERAGE DOM        | 38        | 34        | 12%      |
|                | % OF ASKING PRICE  | 97%       | 103%      |          |
|                | AVERAGE SOLD PRICE | \$559,500 | \$363,857 | 54%      |
|                | # OF CONTRACTS     | 15        | 16        | -6%      |
|                | NEW LISTINGS       | 13        | 14        | -7%      |
|                |                    |           |           |          |

Feb 2023

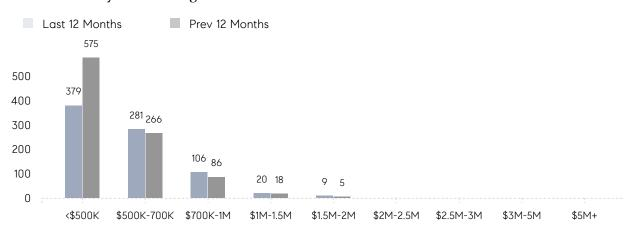
# West Orange

### FEBRUARY 2023

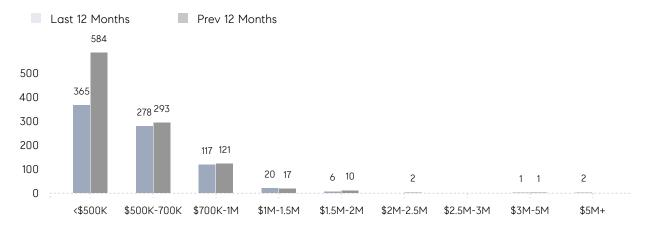
### Monthly Inventory



### Contracts By Price Range



### Listings By Price Range



# COMPASS



Compass makes no representations or warranties, express or implied, with respect to future market conditions or prices of residential product at the time the subject property or any competitive property is complete and ready for occupancy or with respect to any report, study, finding, recommendation or other information provided by Compass herein. Moreover, no warranty, express or implied, is made or should be assumed regarding the accuracy, adequacy, completeness, legality, reliability, merchantability or fitness for a particular purpose of any information, in part or whole, contained herein. All material is presented with the understanding that Compass shall not be deemed to provide legal, accounting or other professional services. This is not intended to solicit the purchase or sale of any property. Any and all such warranties are hereby expressly disclaimed. Equal Housing Opportunity.

© Compass. All Rights Reserved. This information may not be copied, used or distributed without Compass' consent.