September 2022

Washington Township Market Insights

Washington Township

SEPTEMBER 2022

UNDER CONTRACT

UNITS SOLD

20 \$596K

Total Average Price Price

\$509K Median Price 33 Total Properties \$646K Average

Price

\$620K

-56%

Sep 2021

Decrease From

4%
Increase From

Sep 2021

-/% Decrease From Sep 2021 -20%
Decrease From

Sep 2021

15% Increase From

Sep 2021

6%

Price

Increase From Sep 2021

Property Statistics

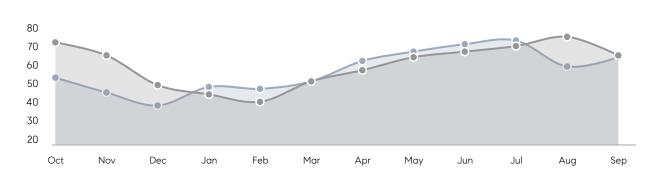
	Sep 2022	Sep 2021	% Change
AVERAGE DOM	33	25	32%
% OF ASKING PRICE	102%	101%	
AVERAGE SOLD PRICE	\$646,545	\$573,559	12.7%
# OF CONTRACTS	20	45	-55.6%
NEW LISTINGS	26	45	-42%
AVERAGE DOM	36	27	33%
% OF ASKING PRICE	103%	100%	
AVERAGE SOLD PRICE	\$714,173	\$601,111	19%
# OF CONTRACTS	18	38	-53%
NEW LISTINGS	22	37	-41%
AVERAGE DOM	23	9	156%
% OF ASKING PRICE	101%	104%	
AVERAGE SOLD PRICE	\$395,354	\$375,180	5%
# OF CONTRACTS	2	7	-71%
NEW LISTINGS	4	8	-50%
	% OF ASKING PRICE AVERAGE SOLD PRICE # OF CONTRACTS NEW LISTINGS AVERAGE DOM % OF ASKING PRICE AVERAGE SOLD PRICE # OF CONTRACTS NEW LISTINGS AVERAGE DOM % OF ASKING PRICE AVERAGE DOM % OF ASKING PRICE # OF CONTRACTS AVERAGE SOLD PRICE # OF CONTRACTS	AVERAGE DOM 33 % OF ASKING PRICE 102% AVERAGE SOLD PRICE \$646,545 # OF CONTRACTS 20 NEW LISTINGS 26 AVERAGE DOM 36 % OF ASKING PRICE 103% AVERAGE SOLD PRICE \$714,173 # OF CONTRACTS 18 NEW LISTINGS 22 AVERAGE DOM 23 % OF ASKING PRICE 101% AVERAGE SOLD PRICE \$395,354 # OF CONTRACTS 2	AVERAGE DOM 33 25 % OF ASKING PRICE 102% 101% AVERAGE SOLD PRICE \$646,545 \$573,559 # OF CONTRACTS 20 45 NEW LISTINGS 26 45 AVERAGE DOM 36 27 % OF ASKING PRICE 103% 100% AVERAGE SOLD PRICE \$714,173 \$601,111 # OF CONTRACTS 18 38 NEW LISTINGS 22 37 AVERAGE DOM 23 9 % OF ASKING PRICE 101% 104% AVERAGE SOLD PRICE \$395,354 \$375,180 # OF CONTRACTS 2 7

Washington Township

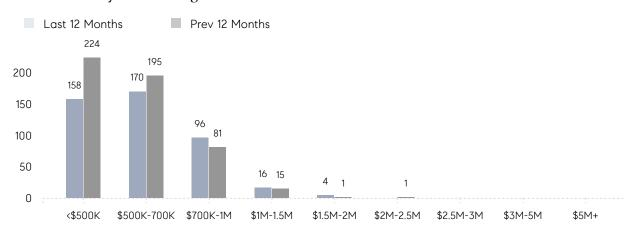
SEPTEMBER 2022

Monthly Inventory

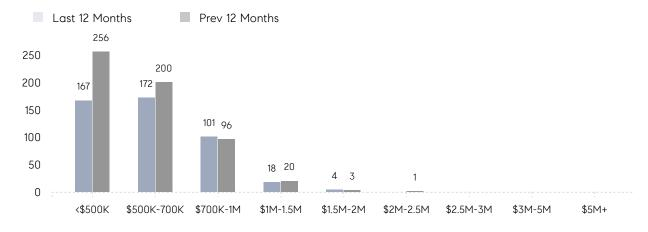




Contracts By Price Range



Listings By Price Range



COMPASS



Compass makes no representations or warranties, express or implied, with respect to future market conditions or prices of residential product at the time the subject property or any competitive property is complete and ready for occupancy or with respect to any report, study, finding, recommendation or other information provided by Compass herein. Moreover, no warranty, express or implied, is made or should be assumed regarding the accuracy, adequacy, completeness, legality, reliability, merchantability or fitness for a particular purpose of any information, in part or whole, contained herein. All material is presented with the understanding that Compass shall not be deemed to provide legal, accounting or other professional services. This is not intended to solicit the purchase or sale of any property. Any and all such warranties are hereby expressly disclaimed. Equal Housing Opportunity.

© Compass. All Rights Reserved. This information may not be copied, used or distributed without Compass' consent.