/ / / / / / / / / / / / / / / / ////////// 1111111 1111 /

COMPASS

July 2022

/

/

/

/

Tewksbury Township Market Insights

Tewksbury Township

JULY 2022

UNDER CONTRACT

7 Total Properties



\$715K Median Price

-30%

Jul 2021

-24% Decrease From Decrease From Jul 2021

-3% Decrease From Jul 2021

-25%

Properties

UNITS SOLD

9

Total

Decrease From Increase From Jul 2021 Jul 2021

11% -5%

\$930K

Average

Price

Decrease From Jul 2021

\$780K

Median

Price

Property Statistics

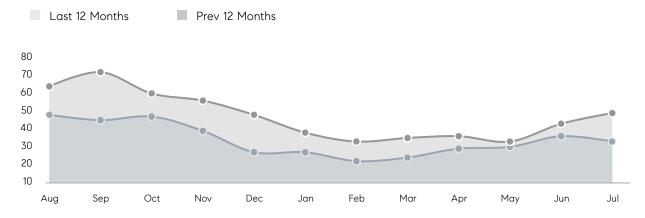
	Jul 2022	Jul 2021	% Change
AVERAGE DOM	40	38	5%
% OF ASKING PRICE	101%	99%	
AVERAGE SOLD PRICE	\$930,550	\$841,167	10.6%
# OF CONTRACTS	7	10	-30.0%
NEW LISTINGS	6	19	-68%
AVERAGE DOM	42	41	2%
% OF ASKING PRICE	101%	99%	
AVERAGE SOLD PRICE	\$1,074,158	\$854,818	26%
# OF CONTRACTS	6	8	-25%
NEW LISTINGS	5	14	-64%
AVERAGE DOM	36	7	414%
% OF ASKING PRICE	103%	101%	
AVERAGE SOLD PRICE	\$643,333	\$691,000	-7%
# OF CONTRACTS	1	2	-50%
	% OF ASKING PRICE AVERAGE SOLD PRICE # OF CONTRACTS NEW LISTINGS AVERAGE DOM % OF ASKING PRICE AVERAGE SOLD PRICE # OF CONTRACTS NEW LISTINGS AVERAGE DOM % OF ASKING PRICE AVERAGE SOLD PRICE	AVERAGE DOM40% OF ASKING PRICE101%AVERAGE SOLD PRICE\$930,550# OF CONTRACTS7NEW LISTINGS6AVERAGE DOM42% OF ASKING PRICE101%AVERAGE SOLD PRICE\$1,074,158# OF CONTRACTS6NEW LISTINGS5AVERAGE DOM36% OF ASKING PRICE103%AVERAGE SOLD PRICE\$643,333	AVERAGE DOM4038% OF ASKING PRICE101%99%AVERAGE SOLD PRICE\$930,550\$841,167# OF CONTRACTS710NEW LISTINGS619AVERAGE DOM4241% OF ASKING PRICE101%99%AVERAGE SOLD PRICE\$1,074,158\$854,818# OF CONTRACTS68MEW LISTINGS514AVERAGE DOM367% OF ASKING PRICE103%101%AVERAGE DOM365691,000

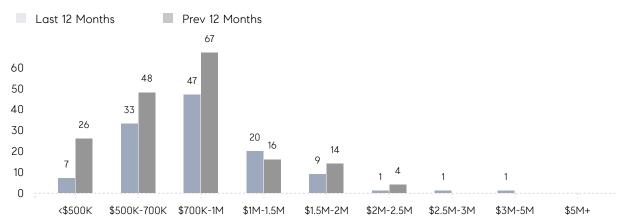
Sources: Garden State MLS, Hudson MLS, NJ MLS

Tewksbury Township

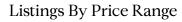
JULY 2022

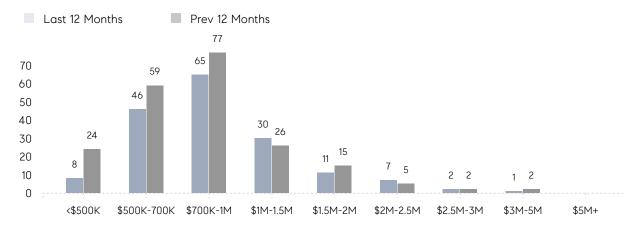
Monthly Inventory





Contracts By Price Range





COMPASS

 \sim \sim \sim \sim \sim / / / / / / / //// | | | | | / ------

Compass makes no representations or warranties, express or implied, with respect to future market conditions or prices of residential product at the time the subject property or any competitive property is complete and ready for occupancy or with respect to any report, study, finding, recommendation or other information provided by Compass herein. Moreover, no warranty, express or implied, is made or should be assumed regarding the accuracy, adequacy, completeness, legality, reliability, merchantability or fitness for a particular purpose of any information, in part or whole, contained herein. All material is presented with the understanding that Compass shall not be deemed to provide legal, accounting or other professional services. This is not intended to solicit the purchase or sale of any property. Any and all such warranties are hereby expressly disclaimed. Equal Housing Opportunity.

© Compass. All Rights Reserved. This information may not be copied, used or distributed without Compass' consent.