COMPASS

July 2023

Secaucus Market Insights

Secaucus

JULY 2023

UNDER CONTRACT

16 Total Properties



\$508K Median Price

-6%

Jul 2022

-1% Decrease From Decrease From Jul 2022

-15% Decrease From Jul 2022

-39%

11

Total

Properties

Decrease From Increase From Jul 2022 Jul 2022

UNITS SOLD

36%

\$570K

Average Price

> 47% Increase From Jul 2022

\$591K

Median

Price

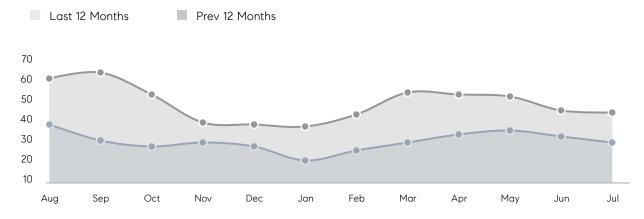
Property Statistics

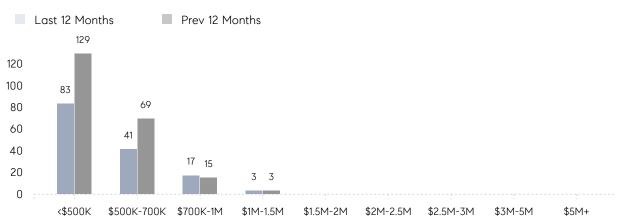
| | | Jul 2023 | Jul 2022 | % Change |
|----------------|--------------------|-----------|-----------|----------|
| Overall | AVERAGE DOM | 36 | 36 | 0% |
| | % OF ASKING PRICE | 101% | 101% | |
| | AVERAGE SOLD PRICE | \$570,545 | \$418,010 | 36.5% |
| | # OF CONTRACTS | 16 | 17 | -5.9% |
| | NEW LISTINGS | 15 | 26 | -42% |
| Houses | AVERAGE DOM | 17 | 59 | -71% |
| | % OF ASKING PRICE | 100% | 104% | |
| | AVERAGE SOLD PRICE | \$809,000 | \$559,975 | 44% |
| | # OF CONTRACTS | 3 | 7 | -57% |
| | NEW LISTINGS | 3 | 9 | -67% |
| Condo/Co-op/TH | AVERAGE DOM | 52 | 31 | 68% |
| | % OF ASKING PRICE | 102% | 100% | |
| | AVERAGE SOLD PRICE | \$371,833 | \$389,617 | -5% |
| | # OF CONTRACTS | 13 | 10 | 30% |
| | NEW LISTINGS | 12 | 17 | -29% |

Secaucus

JULY 2023

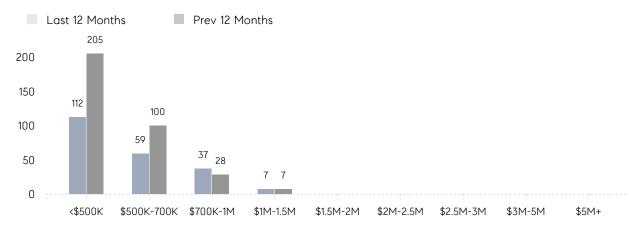
Monthly Inventory





Contracts By Price Range

Listings By Price Range



COMPASS

 \sim \sim \sim \sim \sim / / / / / / / //// | | | | | / ------

Compass makes no representations or warranties, express or implied, with respect to future market conditions or prices of residential product at the time the subject property or any competitive property is complete and ready for occupancy or with respect to any report, study, finding, recommendation or other information provided by Compass herein. Moreover, no warranty, express or implied, is made or should be assumed regarding the accuracy, adequacy, completeness, legality, reliability, merchantability or fitness for a particular purpose of any information, in part or whole, contained herein. All material is presented with the understanding that Compass shall not be deemed to provide legal, accounting or other professional services. This is not intended to solicit the purchase or sale of any property. Any and all such warranties are hereby expressly disclaimed. Equal Housing Opportunity.

© Compass. All Rights Reserved. This information may not be copied, used or distributed without Compass' consent.