November 2021

River Edge Market Insights

River Edge

NOVEMBER 2021

UNDER CONTRACT

UNITS SOLD

\$598K \$602K \$668K \$580K 10 11 Median Total Median Total Average Average **Properties** Price Price **Properties** Price Price -27% Change From Decrease From Decrease From Decrease From Decrease From Increase From Nov 2020 Nov 2020 Nov 2020 Nov 2020 Nov 2020 Nov 2020

Nov 2021

Nov 2020

% Change

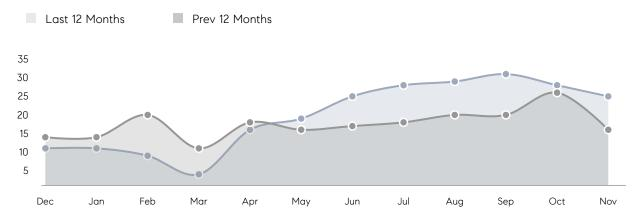
Property Statistics

AVERAGE DOM	24	17	41%
% OF ASKING PRICE	101%	101%	
AVERAGE SOLD PRICE	\$668,231	\$578,267	15.6%
# OF CONTRACTS	10	19	-47.4%
NEW LISTINGS	9	8	13%
AVERAGE DOM	24	17	41%
% OF ASKING PRICE	101%	101%	
AVERAGE SOLD PRICE	\$684,054	\$588,857	16%
# OF CONTRACTS	10	18	-44%
NEW LISTINGS	8	8	0%
AVERAGE DOM	19	19	0%
% OF ASKING PRICE	99%	99%	
AVERAGE SOLD PRICE	\$510,000	\$430,000	19%
# OF CONTRACTS	0	1	0%
NEW LISTINGS	1	0	0%
	% OF ASKING PRICE AVERAGE SOLD PRICE # OF CONTRACTS NEW LISTINGS AVERAGE DOM % OF ASKING PRICE AVERAGE SOLD PRICE # OF CONTRACTS NEW LISTINGS AVERAGE DOM % OF ASKING PRICE AVERAGE DOM % OF ASKING PRICE AVERAGE SOLD PRICE # OF CONTRACTS	% OF ASKING PRICE 101% AVERAGE SOLD PRICE \$668,231 # OF CONTRACTS 10 NEW LISTINGS 9 AVERAGE DOM 24 % OF ASKING PRICE 101% AVERAGE SOLD PRICE \$684,054 # OF CONTRACTS 10 NEW LISTINGS 8 AVERAGE DOM 19 % OF ASKING PRICE 99% AVERAGE SOLD PRICE \$510,000 # OF CONTRACTS 0	% OF ASKING PRICE 101% 101% AVERAGE SOLD PRICE \$668,231 \$578,267 # OF CONTRACTS 10 19 NEW LISTINGS 9 8 AVERAGE DOM 24 17 % OF ASKING PRICE 101% 101% AVERAGE SOLD PRICE \$684,054 \$588,857 # OF CONTRACTS 10 18 NEW LISTINGS 8 8 AVERAGE DOM 19 19 % OF ASKING PRICE 99% 99% AVERAGE SOLD PRICE \$510,000 \$430,000 # OF CONTRACTS 0 1

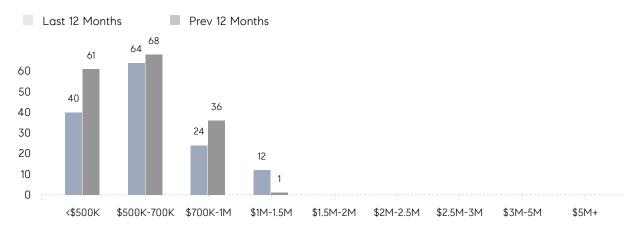
River Edge

NOVEMBER 2021

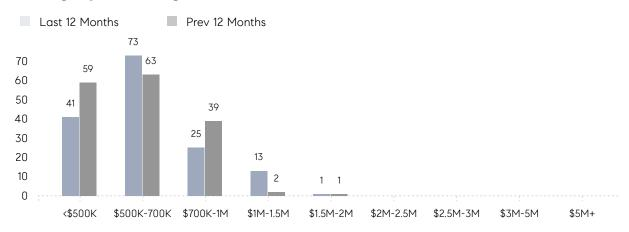
Monthly Inventory



Contracts By Price Range



Listings By Price Range



COMPASS



Compass makes no representations or warranties, express or implied, with respect to future market conditions or prices of residential product at the time the subject property or any competitive property is complete and ready for occupancy or with respect to any report, study, finding, recommendation or other information provided by Compass herein. Moreover, no warranty, express or implied, is made or should be assumed regarding the accuracy, adequacy, completeness, legality, reliability, merchantability or fitness for a particular purpose of any information, in part or whole, contained herein. All material is presented with the understanding that Compass shall not be deemed to provide legal, accounting or other professional services. This is not intended to solicit the purchase or sale of any property. Any and all such warranties are hereby expressly disclaimed. Equal Housing Opportunity.

© Compass. All Rights Reserved. This information may not be copied, used or distributed without Compass' consent.