April 2022

Raritan Township Market Insights

Raritan Township

APRIL 2022

UNDER CONTRACT

UNITS SOLD

35 \$512K \$525K 33 \$550K \$520K Median Median Total Total Average Average **Properties** Price Price **Properties** Price Price Change From Decrease From Increase From Increase From Increase From Increase From Apr 2021 Apr 2021 Apr 2021 Apr 2021 Apr 2021 Apr 2021

Apr 2022

Apr 2021

% Change

Property Statistics

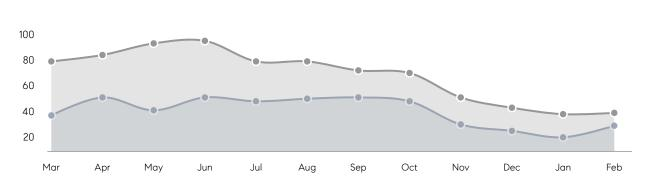
	, .p. 2022	, .p. 202.	
RAGE DOM	20	35	-43%
F ASKING PRICE	105%	101%	
RAGE SOLD PRICE	\$550,333	\$548,273	0.4%
F CONTRACTS	35	26	34.6%
LISTINGS	31	42	-26%
RAGE DOM	24	37	-35%
F ASKING PRICE	106%	101%	
RAGE SOLD PRICE	\$713,118	\$572,600	25%
F CONTRACTS	22	15	47%
LISTINGS	25	30	-17%
RAGE DOM	15	15	0%
F ASKING PRICE	104%	100%	
RAGE SOLD PRICE	\$377,375	\$305,000	24%
F CONTRACTS	13	11	18%
	F ASKING PRICE RAGE SOLD PRICE F CONTRACTS LISTINGS RAGE DOM F ASKING PRICE RAGE SOLD PRICE F CONTRACTS LISTINGS RAGE DOM F ASKING PRICE RAGE SOLD PRICE	RAGE DOM 20 F ASKING PRICE 105% RAGE SOLD PRICE \$550,333 F CONTRACTS 35 LISTINGS 31 RAGE DOM 24 F ASKING PRICE 106% RAGE SOLD PRICE \$713,118 F CONTRACTS 22 LISTINGS 25 RAGE DOM 15 F ASKING PRICE 104% RAGE SOLD PRICE \$377,375	RAGE DOM 20 35 F ASKING PRICE 105% 101% RAGE SOLD PRICE \$550,333 \$548,273 F CONTRACTS 35 26 LISTINGS 31 42 RAGE DOM 24 37 F ASKING PRICE 106% 101% RAGE SOLD PRICE \$713,118 \$572,600 F CONTRACTS 22 15 LISTINGS 25 30 RAGE DOM 15 15 F ASKING PRICE 104% 100% RAGE SOLD PRICE \$377,375 \$305,000

Raritan Township

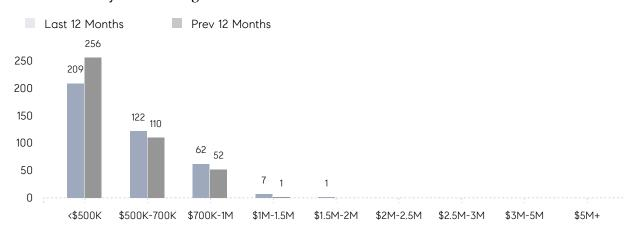
APRIL 2022

Monthly Inventory

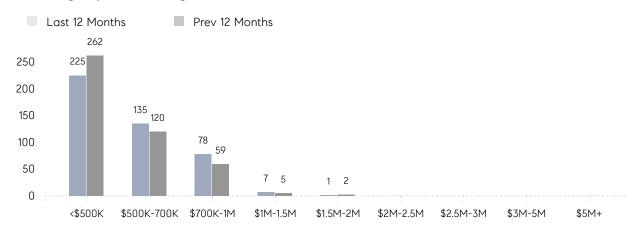




Contracts By Price Range



Listings By Price Range



COMPASS



Compass makes no representations or warranties, express or implied, with respect to future market conditions or prices of residential product at the time the subject property or any competitive property is complete and ready for occupancy or with respect to any report, study, finding, recommendation or other information provided by Compass herein. Moreover, no warranty, express or implied, is made or should be assumed regarding the accuracy, adequacy, completeness, legality, reliability, merchantability or fitness for a particular purpose of any information, in part or whole, contained herein. All material is presented with the understanding that Compass shall not be deemed to provide legal, accounting or other professional services. This is not intended to solicit the purchase or sale of any property. Any and all such warranties are hereby expressly disclaimed. Equal Housing Opportunity.

© Compass. All Rights Reserved. This information may not be copied, used or distributed without Compass' consent.