October 2021

Randolph Market Insights

Randolph

OCTOBER 2021

UNDER CONTRACT

UNITS SOLD

\$593K \$575K \$593K 34 26 \$533K Total Median Median Average Total Average Price **Properties** Price Price **Properties** Price -52% Increase From Change From Change From Increase From Decrease From Decrease From Oct 2020 Oct 2020 Oct 2020 Oct 2020 Oct 2020 Oct 2020

Property Statistics

	000 2021	001 2020	o onango
ERAGE DOM	25	40	-37%
OF ASKING PRICE	102%	100%	
ERAGE SOLD PRICE	\$592,746	\$602,259	-1.6%
OF CONTRACTS	34	33	3.0%
W LISTINGS	27	48	-44%
ERAGE DOM	27	43	-37%
OF ASKING PRICE	102%	100%	
ERAGE SOLD PRICE	\$620,382	\$629,543	-1%
OF CONTRACTS	32	27	19%
W LISTINGS	23	43	-47%
ERAGE DOM	18	28	-36%
OF ASKING PRICE	102%	100%	
ERAGE SOLD PRICE	\$440,750	\$445,375	-1%
OF CONTRACTS	2	6	-67%
W LISTINGS	4	E	-20%
	OF ASKING PRICE ERAGE SOLD PRICE OF CONTRACTS W LISTINGS ERAGE DOM OF ASKING PRICE ERAGE SOLD PRICE OF CONTRACTS W LISTINGS ERAGE DOM OF ASKING PRICE ERAGE DOM OF ASKING PRICE	OF ASKING PRICE 102% ERAGE SOLD PRICE \$592,746 OF CONTRACTS 34 W LISTINGS 27 ERAGE DOM 27 OF ASKING PRICE 102% ERAGE SOLD PRICE \$620,382 OF CONTRACTS 32 W LISTINGS 23 ERAGE DOM 18 OF ASKING PRICE 102% ERAGE DOM 18 OF ASKING PRICE 102% ERAGE SOLD PRICE \$440,750 OF CONTRACTS 2	OF ASKING PRICE 102% 100% ERAGE SOLD PRICE \$592,746 \$602,259 OF CONTRACTS 34 33 W LISTINGS 27 48 ERAGE DOM 27 43 OF ASKING PRICE 102% 100% ERAGE SOLD PRICE \$620,382 \$629,543 OF CONTRACTS 32 27 W LISTINGS 23 43 ERAGE DOM 18 28 OF ASKING PRICE 102% 100% ERAGE DOM 29 445,375 OF CONTRACTS 2 6

Oct 2021

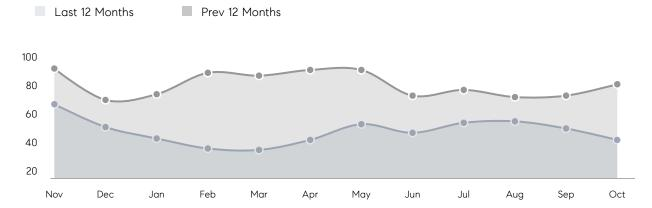
Oct 2020

% Change

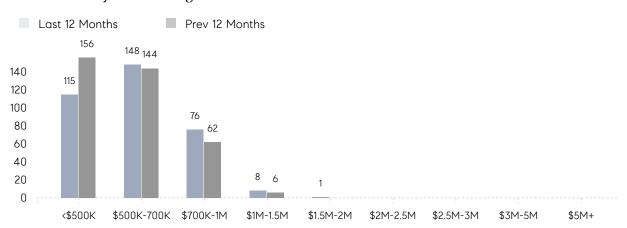
Randolph

OCTOBER 2021

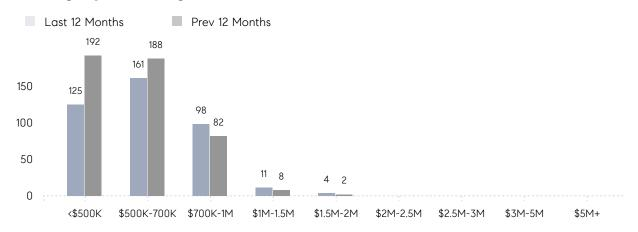
Monthly Inventory



Contracts By Price Range



Listings By Price Range



COMPASS



Compass makes no representations or warranties, express or implied, with respect to future market conditions or prices of residential product at the time the subject property or any competitive property is complete and ready for occupancy or with respect to any report, study, finding, recommendation or other information provided by Compass herein. Moreover, no warranty, express or implied, is made or should be assumed regarding the accuracy, adequacy, completeness, legality, reliability, merchantability or fitness for a particular purpose of any information, in part or whole, contained herein. All material is presented with the understanding that Compass shall not be deemed to provide legal, accounting or other professional services. This is not intended to solicit the purchase or sale of any property. Any and all such warranties are hereby expressly disclaimed. Equal Housing Opportunity.

© Compass. All Rights Reserved. This information may not be copied, used or distributed without Compass' consent.