COMPASS

July 2023

New Providence Market Insights

New Providence

JULY 2023

UNDER CONTRACT

7 Total Properties



\$836K Median Price

-67% Decrease From Increase From Jul 2022

5% Jul 2022

12% Increase From Jul 2022

-40%

Properties

12

Total

UNITS SOLD

Decrease From Jul 2022 Jul 2022

-18% -11% Decrease From

\$760K

Average Price

> Decrease From Jul 2022

\$736K

Median

Price

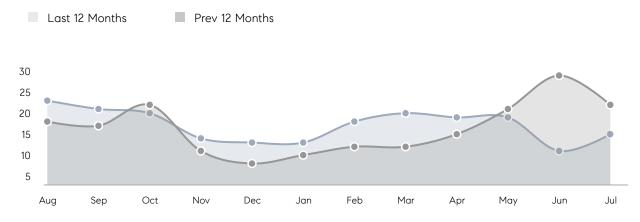
Property Statistics

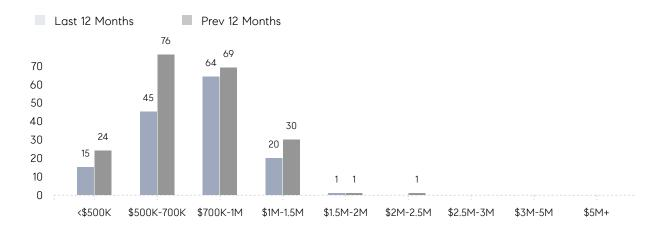
		Jul 2023	Jul 2022	% Change
Overall	AVERAGE DOM	14	16	-12%
	% OF ASKING PRICE	108%	106%	
	AVERAGE SOLD PRICE	\$760,458	\$925,050	-17.8%
	# OF CONTRACTS	7	21	-66.7%
	NEW LISTINGS	15	16	-6%
Houses	AVERAGE DOM	13	16	-19%
	% OF ASKING PRICE	108%	107%	
	AVERAGE SOLD PRICE	\$792,318	\$948,667	-16%
	# OF CONTRACTS	7	18	-61%
	NEW LISTINGS	12	14	-14%
Condo/Co-op/TH	AVERAGE DOM	26	19	37%
	% OF ASKING PRICE	102%	98%	
	AVERAGE SOLD PRICE	\$410,000	\$712,500	-42%
	# OF CONTRACTS	0	3	0%
	NEW LISTINGS	3	2	50%

New Providence

JULY 2023

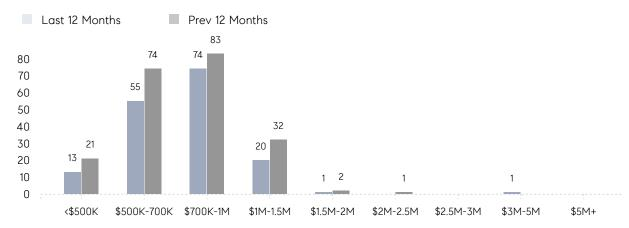
Monthly Inventory





Listings By Price Range

Contracts By Price Range



Compass New Jersey Market Report

COMPASS

 \sim \sim \sim \sim \sim / / / / / / / //// | | | | | / ------

Compass makes no representations or warranties, express or implied, with respect to future market conditions or prices of residential product at the time the subject property or any competitive property is complete and ready for occupancy or with respect to any report, study, finding, recommendation or other information provided by Compass herein. Moreover, no warranty, express or implied, is made or should be assumed regarding the accuracy, adequacy, completeness, legality, reliability, merchantability or fitness for a particular purpose of any information, in part or whole, contained herein. All material is presented with the understanding that Compass shall not be deemed to provide legal, accounting or other professional services. This is not intended to solicit the purchase or sale of any property. Any and all such warranties are hereby expressly disclaimed. Equal Housing Opportunity.

© Compass. All Rights Reserved. This information may not be copied, used or distributed without Compass' consent.