COMPASS

July 2022

Leonia Market Insights

Leonia

JULY 2022

UNDER CONTRACT

8 Total Properties



\$648K Median Price

-43%

Decrease From Jul 2021

21% Increase From Jul 2021 20% Increase From Jul 2021 Properties 17%

14

Total

UNITS SOLD

Increase From Jul 2021

9%

Jul 2021

Average

Price

\$714K

Increase From

-2% Decrease From Jul 2021

\$680K

Median

Price

Property Statistics

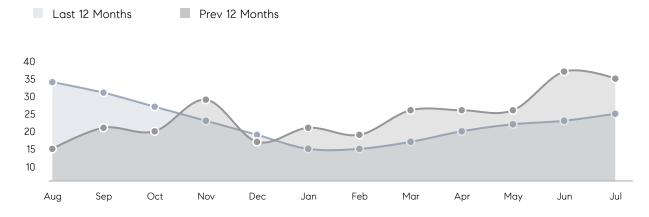
	Jul 2022	Jul 2021	% Change
AVERAGE DOM	25	36	-31%
% OF ASKING PRICE	100%	98%	
AVERAGE SOLD PRICE	\$714,211	\$657,092	8.7%
# OF CONTRACTS	8	14	-42.9%
NEW LISTINGS	11	14	-21%
AVERAGE DOM	23	31	-26%
% OF ASKING PRICE	100%	99%	
AVERAGE SOLD PRICE	\$760,542	\$729,510	4%
# OF CONTRACTS	7	10	-30%
NEW LISTINGS	8	12	-33%
AVERAGE DOM	37	60	-38%
% OF ASKING PRICE	100%	95%	
AVERAGE SOLD PRICE	\$436,225	\$295,000	48%
# OF CONTRACTS	1	4	-75%
NEW LISTINGS	3	2	50%
	% OF ASKING PRICE AVERAGE SOLD PRICE # OF CONTRACTS NEW LISTINGS AVERAGE DOM % OF ASKING PRICE AVERAGE SOLD PRICE # OF CONTRACTS NEW LISTINGS AVERAGE DOM % OF ASKING PRICE AVERAGE SOLD PRICE # OF CONTRACTS	AVERAGE DOM25% OF ASKING PRICE100%AVERAGE SOLD PRICE\$714,211# OF CONTRACTS8NEW LISTINGS11AVERAGE DOM23% OF ASKING PRICE100%AVERAGE SOLD PRICE\$760,542# OF CONTRACTS7NEW LISTINGS8AVERAGE DOM37% OF ASKING PRICE100%AVERAGE DOM37% OF ASKING PRICE\$436,225# OF CONTRACTS1	AVERAGE DOM 25 36 % OF ASKING PRICE 100% 98% AVERAGE SOLD PRICE \$714,211 \$657,092 # OF CONTRACTS 8 14 NEW LISTINGS 11 14 AVERAGE DOM 23 31 % OF ASKING PRICE 100% 99% AVERAGE SOLD PRICE \$760,542 \$729,510 # OF CONTRACTS 7 10 NEW LISTINGS 8 12 AVERAGE DOM 37 60 % OF ASKING PRICE 100% 95% AVERAGE DOM 37 \$295,000 # OF ASKING PRICE \$436,225 \$295,000

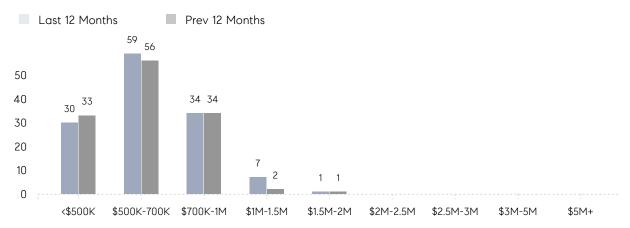
Compass New Jersey Monthly Market Insights

Leonia

JULY 2022

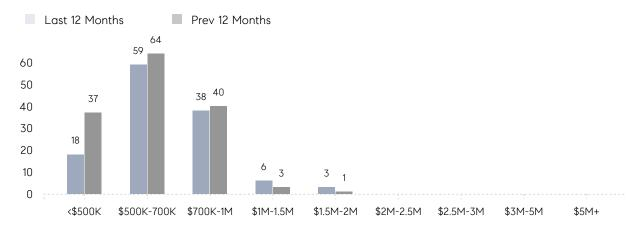
Monthly Inventory





Contracts By Price Range

Listings By Price Range



COMPASS

 \sim \sim \sim \sim \sim / / / / / / / //// | | | | | / ------

Compass makes no representations or warranties, express or implied, with respect to future market conditions or prices of residential product at the time the subject property or any competitive property is complete and ready for occupancy or with respect to any report, study, finding, recommendation or other information provided by Compass herein. Moreover, no warranty, express or implied, is made or should be assumed regarding the accuracy, adequacy, completeness, legality, reliability, merchantability or fitness for a particular purpose of any information, in part or whole, contained herein. All material is presented with the understanding that Compass shall not be deemed to provide legal, accounting or other professional services. This is not intended to solicit the purchase or sale of any property. Any and all such warranties are hereby expressly disclaimed. Equal Housing Opportunity.

© Compass. All Rights Reserved. This information may not be copied, used or distributed without Compass' consent.