June 2023

Hoboken Market Insights

Hoboken

JUNE 2023

UNDER CONTRACT

UNITS SOLD

\$710K \$933K \$1.0M \$840K 58 86 Median Total Total Average Average Price **Properties** Price Price **Properties** Price -31% -20% Decrease From Decrease From Increase From Increase From Decrease From Increase From Jun 2022 Jun 2022 Jun 2022 Jun 2022 Jun 2022 Jun 2022

Jun 2023

Jun 2022

% Chanae

Property Statistics

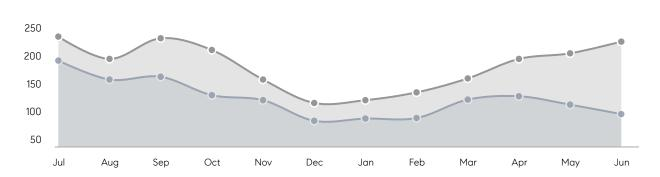
| | | Juli 2023 | Juli 2022 | % Change |
|----------------|--------------------|-------------|-------------|----------|
| Overall | AVERAGE DOM | 19 | 16 | 19% |
| | % OF ASKING PRICE | 101% | 101% | |
| | AVERAGE SOLD PRICE | \$1,013,814 | \$958,211 | 5.8% |
| | # OF CONTRACTS | 58 | 84 | -31.0% |
| | NEW LISTINGS | 60 | 164 | -63% |
| Houses | AVERAGE DOM | 11 | 12 | -8% |
| | % OF ASKING PRICE | 101% | 100% | |
| | AVERAGE SOLD PRICE | \$2,147,400 | \$2,596,667 | -17% |
| | # OF CONTRACTS | 2 | 4 | -50% |
| | NEW LISTINGS | 5 | 7 | -29% |
| Condo/Co-op/TH | AVERAGE DOM | 19 | 16 | 19% |
| | % OF ASKING PRICE | 101% | 102% | |
| | AVERAGE SOLD PRICE | \$943,840 | \$861,831 | 10% |
| | # OF CONTRACTS | 56 | 80 | -30% |
| | NEW LISTINGS | 55 | 157 | -65% |
| | | | | |

Hoboken

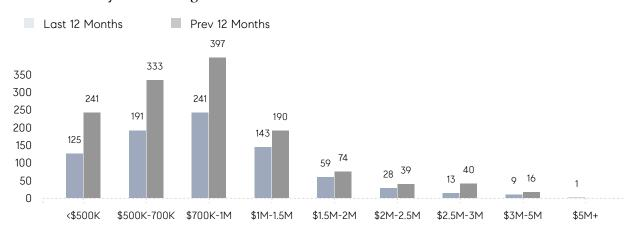
JUNE 2023

Monthly Inventory

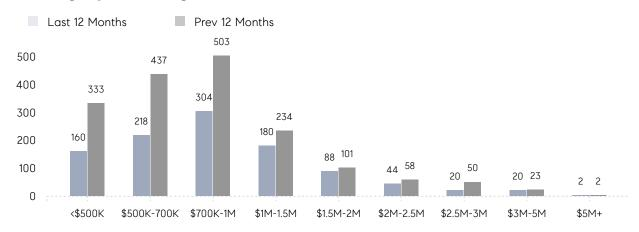




Contracts By Price Range



Listings By Price Range



COMPASS



Compass makes no representations or warranties, express or implied, with respect to future market conditions or prices of residential product at the time the subject property or any competitive property is complete and ready for occupancy or with respect to any report, study, finding, recommendation or other information provided by Compass herein. Moreover, no warranty, express or implied, is made or should be assumed regarding the accuracy, adequacy, completeness, legality, reliability, merchantability or fitness for a particular purpose of any information, in part or whole, contained herein. All material is presented with the understanding that Compass shall not be deemed to provide legal, accounting or other professional services. This is not intended to solicit the purchase or sale of any property. Any and all such warranties are hereby expressly disclaimed. Equal Housing Opportunity.

© Compass. All Rights Reserved. This information may not be copied, used or distributed without Compass' consent.