/ / / / / / / / / / / / / /////// 1111 /

COMPASS

March 2023

### Harrington Park Market Insights

# Harrington Park

MARCH 2023

UNDER CONTRACT

UNITS SOLD

\$897K \$859K **\$825K** 2 \$825K Median Total Average Total Average Median Properties Price Price Properties Price Price 34% 29% 15% 1% 28%

Increase From Mar 2022

9

Increase From Mar 2022

Increase From Mar 2022

-33% Decrease From Mar 2022

Change From

Mar 2022

Increase From Mar 2022

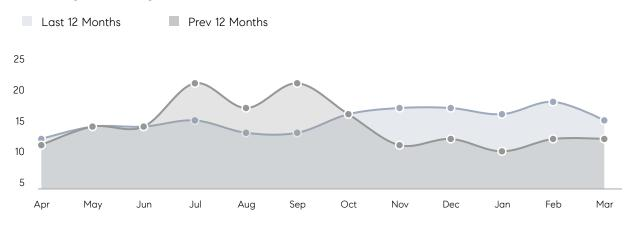
### **Property Statistics**

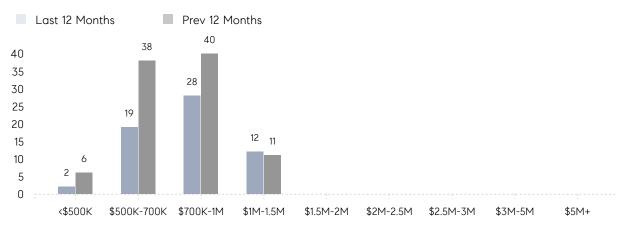
		Mar 2023	Mar 2022	% Change
Overall	AVERAGE DOM	14	63	-78%
	% OF ASKING PRICE	102%	99%	
	AVERAGE SOLD PRICE	\$825,000	\$819,000	0.7%
	# OF CONTRACTS	9	7	28.6%
	NEW LISTINGS	4	8	-50%
Houses	AVERAGE DOM	14	63	-78%
	% OF ASKING PRICE	102%	99%	
	AVERAGE SOLD PRICE	\$825,000	\$819,000	1%
	# OF CONTRACTS	9	7	29%
	NEW LISTINGS	4	7	-43%
Condo/Co-op/TH	AVERAGE DOM	-	-	-
	% OF ASKING PRICE	-	-	
	AVERAGE SOLD PRICE	-	-	-
	# OF CONTRACTS	0	0	0%
	NEW LISTINGS	0	1	0%

# Harrington Park

#### MARCH 2023

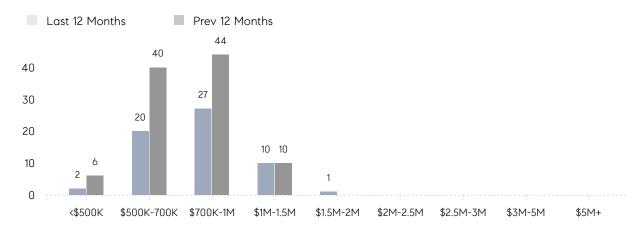
#### Monthly Inventory





### Contracts By Price Range

#### Listings By Price Range



COMPASS

 $\sim$   $\sim$   $\sim$   $\sim$   $\sim$ / / / / / / / //// | | | | | / ------

Compass makes no representations or warranties, express or implied, with respect to future market conditions or prices of residential product at the time the subject property or any competitive property is complete and ready for occupancy or with respect to any report, study, finding, recommendation or other information provided by Compass herein. Moreover, no warranty, express or implied, is made or should be assumed regarding the accuracy, adequacy, completeness, legality, reliability, merchantability or fitness for a particular purpose of any information, in part or whole, contained herein. All material is presented with the understanding that Compass shall not be deemed to provide legal, accounting or other professional services. This is not intended to solicit the purchase or sale of any property. Any and all such warranties are hereby expressly disclaimed. Equal Housing Opportunity.

© Compass. All Rights Reserved. This information may not be copied, used or distributed without Compass' consent.