April 2022

Fort Lee Market Insights

Fort Lee

APRIL 2022

UNDER CONTRACT

UNITS SOLD

Apr 2022 Apr 2021 % Change

86	\$500K	\$349K	58	\$496K	\$293K
Total	Average	Median	Total	Average	Median
Properties	Price	Price	Properties	Price	Price
8%	17%	15%	41%	15%	-5%
Increase From Apr 2021	Decrease From Apr 2021				

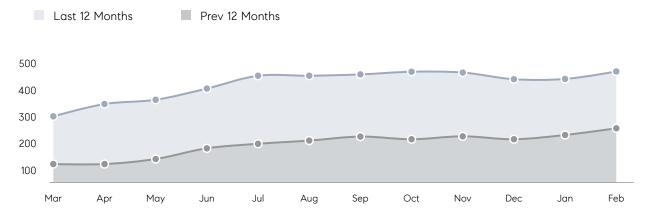
Property Statistics

	, 10. 2022	, 10. 202.	5 3g.
AVERAGE DOM	83	76	9%
% OF ASKING PRICE	94%	96%	
AVERAGE SOLD PRICE	\$496,616	\$433,506	14.6%
# OF CONTRACTS	86	80	7.5%
NEW LISTINGS	81	125	-35%
AVERAGE DOM	102	49	108%
% OF ASKING PRICE	86%	93%	
AVERAGE SOLD PRICE	\$1,931,000	\$1,139,667	69%
# OF CONTRACTS	10	6	67%
NEW LISTINGS	5	15	-67%
AVERAGE DOM	81	78	4%
% OF ASKING PRICE	95%	96%	
AVERAGE SOLD PRICE	\$355,990	\$377,757	-6%
# OF CONTRACTS	76	74	3%
NEW LISTINGS	76	110	-31%
	% OF ASKING PRICE AVERAGE SOLD PRICE # OF CONTRACTS NEW LISTINGS AVERAGE DOM % OF ASKING PRICE AVERAGE SOLD PRICE # OF CONTRACTS NEW LISTINGS AVERAGE DOM % OF ASKING PRICE AVERAGE DOM % OF ASKING PRICE # OF CONTRACTS AVERAGE SOLD PRICE # OF CONTRACTS	AVERAGE DOM 83 % OF ASKING PRICE 94% AVERAGE SOLD PRICE \$496,616 # OF CONTRACTS 86 NEW LISTINGS 81 AVERAGE DOM 102 % OF ASKING PRICE 86% AVERAGE SOLD PRICE \$1,931,000 # OF CONTRACTS 10 NEW LISTINGS 5 AVERAGE DOM 81 % OF ASKING PRICE 95% AVERAGE SOLD PRICE 95% AVERAGE SOLD PRICE \$355,990 # OF CONTRACTS 76	AVERAGE DOM 83 76 % OF ASKING PRICE 94% 96% AVERAGE SOLD PRICE \$496,616 \$433,506 # OF CONTRACTS 86 80 NEW LISTINGS 81 125 AVERAGE DOM 102 49 % OF ASKING PRICE 86% 93% AVERAGE SOLD PRICE \$1,931,000 \$1,139,667 # OF CONTRACTS 10 6 NEW LISTINGS 5 15 AVERAGE DOM 81 78 % OF ASKING PRICE 95% 96% AVERAGE SOLD PRICE \$355,990 \$377,757 # OF CONTRACTS 76 74

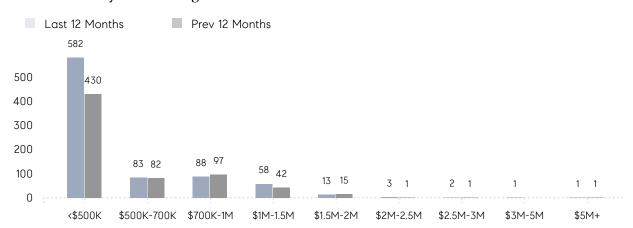
Fort Lee

APRIL 2022

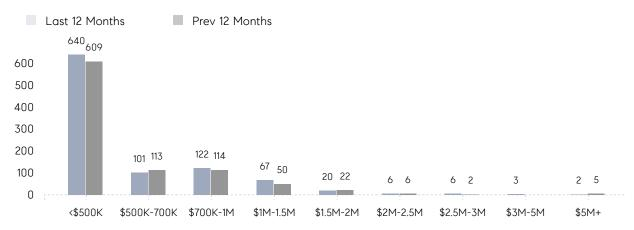
Monthly Inventory



Contracts By Price Range



Listings By Price Range



COMPASS



Compass makes no representations or warranties, express or implied, with respect to future market conditions or prices of residential product at the time the subject property or any competitive property is complete and ready for occupancy or with respect to any report, study, finding, recommendation or other information provided by Compass herein. Moreover, no warranty, express or implied, is made or should be assumed regarding the accuracy, adequacy, completeness, legality, reliability, merchantability or fitness for a particular purpose of any information, in part or whole, contained herein. All material is presented with the understanding that Compass shall not be deemed to provide legal, accounting or other professional services. This is not intended to solicit the purchase or sale of any property. Any and all such warranties are hereby expressly disclaimed. Equal Housing Opportunity.

© Compass. All Rights Reserved. This information may not be copied, used or distributed without Compass' consent.