July 2022

Elmwood Park Market Insights

Elmwood Park

JULY 2022

Jul 2021

UNDER CONTRACT

UNITS SOLD

Jul 2021

Jul 2021

Jul 2021

\$500K \$449K \$449K \$455K 13 16 Median Total Median Total Average Average Price **Properties** Price Price **Properties** Price -46% Decrease From Change From Increase From Decrease From Decrease From

Increase From

Jul 2021

Jul 2021

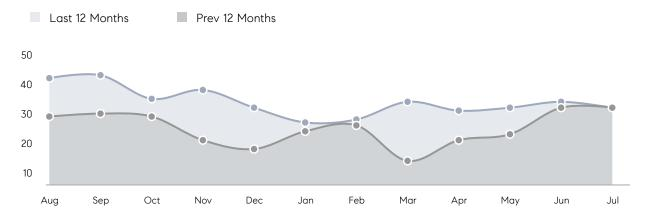
Property Statistics

| | | Jul 2022 | Jul 2021 | % Change |
|----------------|--------------------|-----------|-----------|----------|
| Overall | AVERAGE DOM | 27 | 59 | -54% |
| | % OF ASKING PRICE | 104% | 105% | |
| | AVERAGE SOLD PRICE | \$449,875 | \$482,500 | -6.8% |
| | # OF CONTRACTS | 13 | 24 | -45.8% |
| | NEW LISTINGS | 10 | 26 | -62% |
| Houses | AVERAGE DOM | 27 | 47 | -43% |
| | % OF ASKING PRICE | 104% | 106% | |
| | AVERAGE SOLD PRICE | \$455,533 | \$524,955 | -13% |
| | # OF CONTRACTS | 12 | 21 | -43% |
| | NEW LISTINGS | 9 | 22 | -59% |
| Condo/Co-op/TH | AVERAGE DOM | 18 | 91 | -80% |
| | % OF ASKING PRICE | 100% | 102% | |
| | AVERAGE SOLD PRICE | \$365,000 | \$365,750 | 0% |
| | # OF CONTRACTS | 1 | 3 | -67% |
| | NEW LISTINGS | 1 | 4 | -75% |

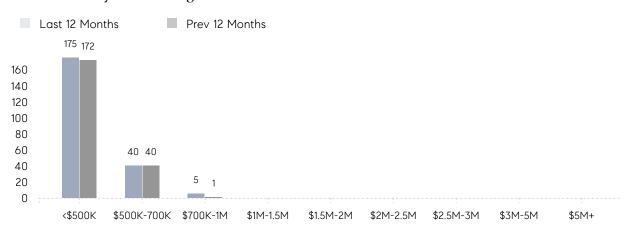
Elmwood Park

JULY 2022

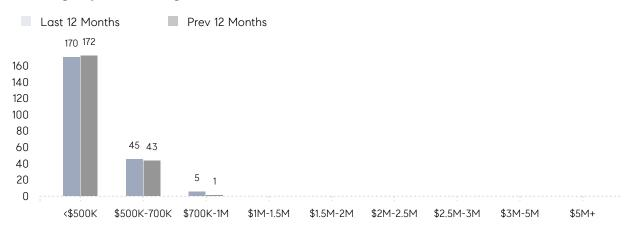
Monthly Inventory



Contracts By Price Range



Listings By Price Range



COMPASS



Compass makes no representations or warranties, express or implied, with respect to future market conditions or prices of residential product at the time the subject property or any competitive property is complete and ready for occupancy or with respect to any report, study, finding, recommendation or other information provided by Compass herein. Moreover, no warranty, express or implied, is made or should be assumed regarding the accuracy, adequacy, completeness, legality, reliability, merchantability or fitness for a particular purpose of any information, in part or whole, contained herein. All material is presented with the understanding that Compass shall not be deemed to provide legal, accounting or other professional services. This is not intended to solicit the purchase or sale of any property. Any and all such warranties are hereby expressly disclaimed. Equal Housing Opportunity.

© Compass. All Rights Reserved. This information may not be copied, used or distributed without Compass' consent.