September 2022

Colonia Market Insights

Colonia

SEPTEMBER 2022

UNDER CONTRACT

UNITS SOLD

6	\$522K	\$494K	13	\$495K	\$480K
Total	Average	Median	Total	Average	Median
Properties	Price	Price	Properties	Price	Price
-54%	-2%	-8%	30%	-13%	9%
Decrease From	Decrease From	Decrease From	Increase From	Decrease From	Increase From
Sep 2021					

Property Statistics

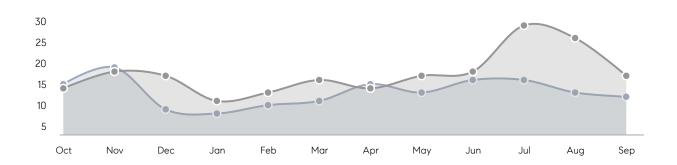
		Sep 2022	Sep 2021	% Change
Overall	AVERAGE DOM	43	23	87%
	% OF ASKING PRICE	102%	105%	
	AVERAGE SOLD PRICE	\$495,700	\$571,800	-13.3%
	# OF CONTRACTS	6	13	-53.8%
	NEW LISTINGS	7	10	-30%
Houses	AVERAGE DOM	43	23	87%
	% OF ASKING PRICE	102%	105%	
	AVERAGE SOLD PRICE	\$495,700	\$571,800	-13%
	# OF CONTRACTS	6	13	-54%
	NEW LISTINGS	7	10	-30%
Condo/Co-op/TH	AVERAGE DOM	-	-	-
	% OF ASKING PRICE	-	-	
	AVERAGE SOLD PRICE	-	-	-
	# OF CONTRACTS	0	0	0%
	NEW LISTINGS	0	0	0%

Colonia

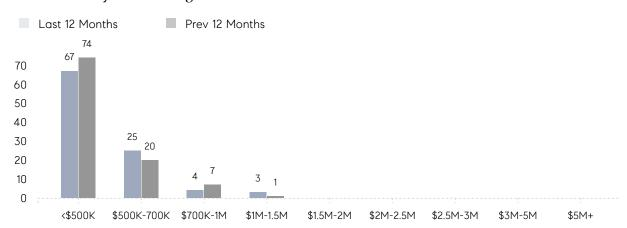
SEPTEMBER 2022

Monthly Inventory

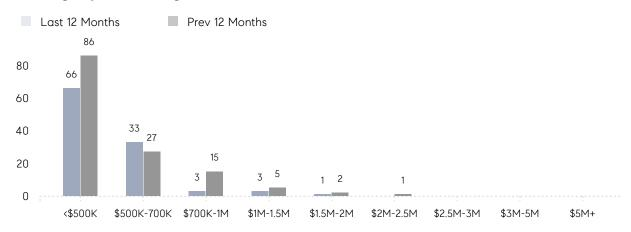




Contracts By Price Range



Listings By Price Range



COMPASS



Compass makes no representations or warranties, express or implied, with respect to future market conditions or prices of residential product at the time the subject property or any competitive property is complete and ready for occupancy or with respect to any report, study, finding, recommendation or other information provided by Compass herein. Moreover, no warranty, express or implied, is made or should be assumed regarding the accuracy, adequacy, completeness, legality, reliability, merchantability or fitness for a particular purpose of any information, in part or whole, contained herein. All material is presented with the understanding that Compass shall not be deemed to provide legal, accounting or other professional services. This is not intended to solicit the purchase or sale of any property. Any and all such warranties are hereby expressly disclaimed. Equal Housing Opportunity.

© Compass. All Rights Reserved. This information may not be copied, used or distributed without Compass' consent.