January 2023

Carlstadt Market Insights

Carlstadt

JANUARY 2023

UNDER CONTRACT

UNITS SOLD

Properties

Jan 2023

1 \$769K \$769K

Total Average Median Price Price Price

ge Median Price

Decrease From Jan 2022 Increase From Jan 2022

37% Increase From Jan 2022 O - - - Total Average Median

Price

0% -

Jan 2022

Change From Change From Change From Jan 2022 Jan 2022 Jan 2022

Price

% Change

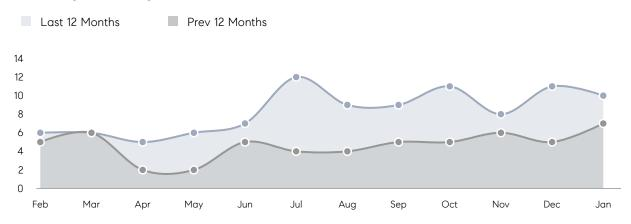
Property Statistics

		Jun 2023	Juli 2022	% Change
Overall	AVERAGE DOM	-	30	-
	% OF ASKING PRICE	-	102%	
	AVERAGE SOLD PRICE	-	\$447,750	-
	# OF CONTRACTS	1	2	-50.0%
	NEW LISTINGS	0	4	0%
Houses	AVERAGE DOM	-	30	-
	% OF ASKING PRICE	-	102%	
	AVERAGE SOLD PRICE	-	\$447,750	-
	# OF CONTRACTS	1	2	-50%
	NEW LISTINGS	0	4	0%
Condo/Co-op/TH	AVERAGE DOM	-	-	-
	% OF ASKING PRICE	-	-	
	AVERAGE SOLD PRICE	-	-	-
	# OF CONTRACTS	0	0	0%
	NEW LISTINGS	0	0	0%

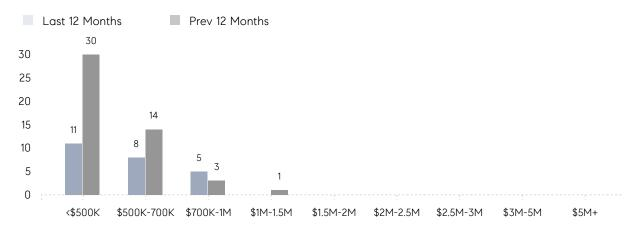
Carlstadt

JANUARY 2023

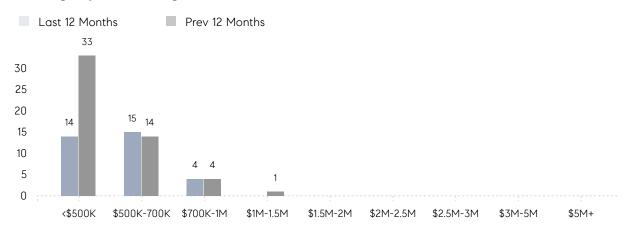
Monthly Inventory



Contracts By Price Range



Listings By Price Range



COMPASS



Compass makes no representations or warranties, express or implied, with respect to future market conditions or prices of residential product at the time the subject property or any competitive property is complete and ready for occupancy or with respect to any report, study, finding, recommendation or other information provided by Compass herein. Moreover, no warranty, express or implied, is made or should be assumed regarding the accuracy, adequacy, completeness, legality, reliability, merchantability or fitness for a particular purpose of any information, in part or whole, contained herein. All material is presented with the understanding that Compass shall not be deemed to provide legal, accounting or other professional services. This is not intended to solicit the purchase or sale of any property. Any and all such warranties are hereby expressly disclaimed. Equal Housing Opportunity.

© Compass. All Rights Reserved. This information may not be copied, used or distributed without Compass' consent.