COMPASS

July 2022

# Bergenfield Market Insights

## Bergenfield

JULY 2022

UNDER CONTRACT

16 Total

Properties

\$495K Average Price

\$449K Median Price

-52% Decrease From Jul 2021

0% Change From Jul 2021

5% Increase From Jul 2021

-15%

Properties

22

Total

UNITS SOLD

Decrease From Jul 2021 Jul 2021

9% Increase From

\$563K

Average

17%

Price

Increase From Jul 2021

\$517K

Median

Price

### **Property Statistics**

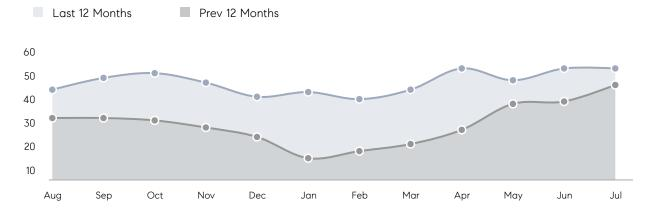
|                |                    | Jul 2022  | Jul 2021  | % Change |
|----------------|--------------------|-----------|-----------|----------|
| Overall        | AVERAGE DOM        | 28        | 23        | 22%      |
|                | % OF ASKING PRICE  | 102%      | 103%      |          |
|                | AVERAGE SOLD PRICE | \$563,086 | \$482,615 | 16.7%    |
|                | # OF CONTRACTS     | 16        | 33        | -51.5%   |
|                | NEW LISTINGS       | 16        | 40        | -60%     |
| Houses         | AVERAGE DOM        | 29        | 21        | 38%      |
|                | % OF ASKING PRICE  | 102%      | 104%      |          |
|                | AVERAGE SOLD PRICE | \$575,614 | \$492,120 | 17%      |
|                | # OF CONTRACTS     | 16        | 32        | -50%     |
|                | NEW LISTINGS       | 16        | 38        | -58%     |
| Condo/Co-op/TH | AVERAGE DOM        | 13        | 53        | -75%     |
|                | % OF ASKING PRICE  | 102%      | 94%       |          |
|                | AVERAGE SOLD PRICE | \$300,000 | \$245,000 | 22%      |
|                | # OF CONTRACTS     | 0         | 1         | 0%       |
|                | NEW LISTINGS       | 0         | 2         | 0%       |

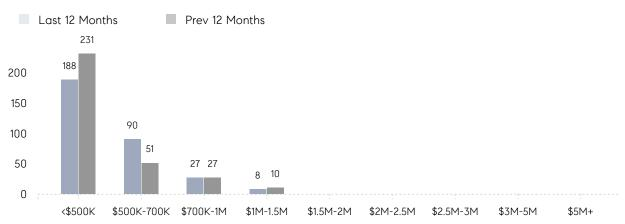
Compass New Jersey Monthly Market Insights

# Bergenfield

JULY 2022

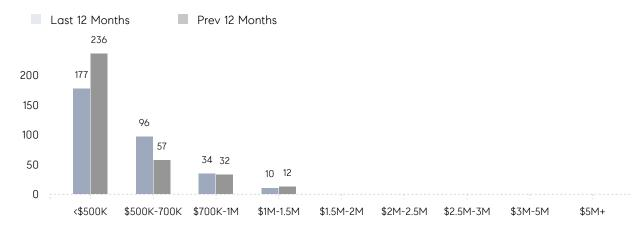
#### Monthly Inventory





### Contracts By Price Range

### Listings By Price Range



COMPASS

 $\sim$   $\sim$   $\sim$   $\sim$   $\sim$ / / / / / / / //// | | | | | / ------

Compass makes no representations or warranties, express or implied, with respect to future market conditions or prices of residential product at the time the subject property or any competitive property is complete and ready for occupancy or with respect to any report, study, finding, recommendation or other information provided by Compass herein. Moreover, no warranty, express or implied, is made or should be assumed regarding the accuracy, adequacy, completeness, legality, reliability, merchantability or fitness for a particular purpose of any information, in part or whole, contained herein. All material is presented with the understanding that Compass shall not be deemed to provide legal, accounting or other professional services. This is not intended to solicit the purchase or sale of any property. Any and all such warranties are hereby expressly disclaimed. Equal Housing Opportunity.

© Compass. All Rights Reserved. This information may not be copied, used or distributed without Compass' consent.