Q3 2022

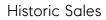
Washington Township Market Report

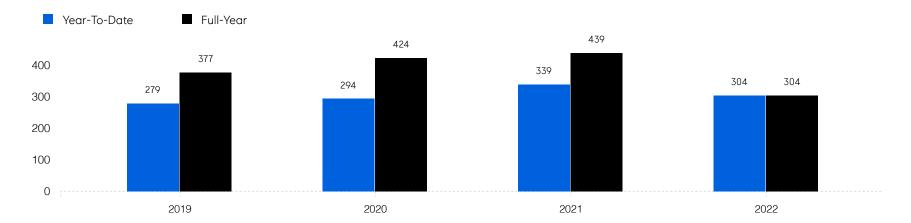
COMPASS

Washington Township

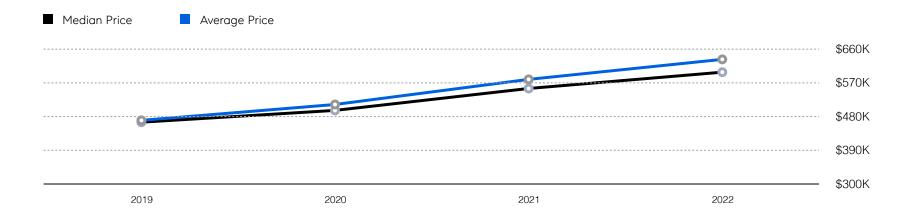
		YTD 2021	YTD 2022	% Change
Single-Family	# OF SALES	300	257	-14.3%
	SALES VOLUME	\$176,179,968	\$171,015,022	-2.9%
	MEDIAN PRICE	\$575,000	\$625,000	8.7%
	AVERAGE PRICE	\$587,267	\$665,428	13.3%
	AVERAGE DOM	30	29	-3.3%
	# OF CONTRACTS	321	278	-13.4%
	# NEW LISTINGS	376	311	-17.3%
Condo/Co-op/Townhouse	# OF SALES	39	47	20.5%
	SALES VOLUME	\$16,293,365	\$21,321,475	30.9%
	MEDIAN PRICE	\$410,000	\$450,000	9.8%
	AVERAGE PRICE	\$417,779	\$453,648	8.6%
	AVERAGE DOM	27	21	-22.2%
	# OF CONTRACTS	44	46	4.5%
	# NEW LISTINGS	51	50	-2.0%

Washington Township





Historic Sales Prices



COMPASS

Source: Garden State MLS, 01/01/2020 to 09/30/2022 Source: NJMLS, 01/01/2020 to 09/30/2022 Source: Hudson MLS, 01/01/2020 to 09/30/2022

Compass is a licensed real estate broker and abides by Equal Housing Opportunity laws. All material presented herein is intended for informational purposes only. Information is compiled from sources deemed reliable but is subject to errors, omissions, changes in price, condition, sale, or withdrawal without notice. No statement is made as to the accuracy of any description. All measurements and square footages are approximate. This is not intended to solicit property already listed. Nothing herein shall be construed as legal, accounting or other professional advice outside the realm of real estate brokerage.