COMPASS

July 2023

# Fanwood Market Insights

# Fanwood

JULY 2023

UNDER CONTRACT

7 Total Properties



Median

0% Change From Jul 2022

7% Increase From Jul 2022

13% Increase From Jul 2022

-55%

Properties

UNITS SOLD

5

Total

Decrease From Jul 2022

-11% 1% Decrease From

\$624K \$670K

Average Price

Jul 2022

Median

Price

Increase From Jul 2022

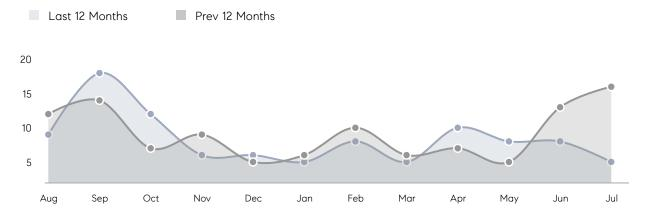
### **Property Statistics**

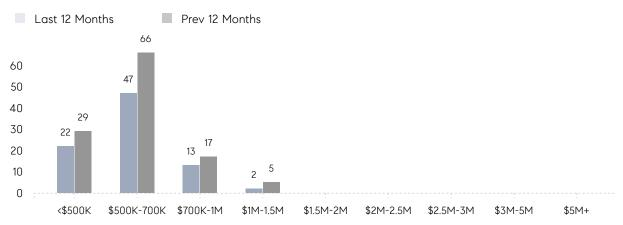
|                |                    | Jul 2023  | Jul 2022  | % Change |
|----------------|--------------------|-----------|-----------|----------|
| Overall        | AVERAGE DOM        | 12        | 13        | -8%      |
|                | % OF ASKING PRICE  | 109%      | 108%      |          |
|                | AVERAGE SOLD PRICE | \$624,000 | \$697,289 | -10.5%   |
|                | # OF CONTRACTS     | 7         | 7         | 0.0%     |
|                | NEW LISTINGS       | 6         | 11        | -45%     |
| Houses         | AVERAGE DOM        | 12        | 13        | -8%      |
|                | % OF ASKING PRICE  | 109%      | 109%      |          |
|                | AVERAGE SOLD PRICE | \$624,000 | \$720,400 | -13%     |
|                | # OF CONTRACTS     | 7         | 7         | 0%       |
|                | NEW LISTINGS       | 6         | 11        | -45%     |
| Condo/Co-op/TH | AVERAGE DOM        | -         | 6         | -        |
|                | % OF ASKING PRICE  | -         | 104%      |          |
|                | AVERAGE SOLD PRICE | -         | \$466,181 | -        |
|                | # OF CONTRACTS     | 0         | 0         | 0%       |
|                | NEW LISTINGS       | 0         | 0         | 0%       |

## Fanwood

#### JULY 2023

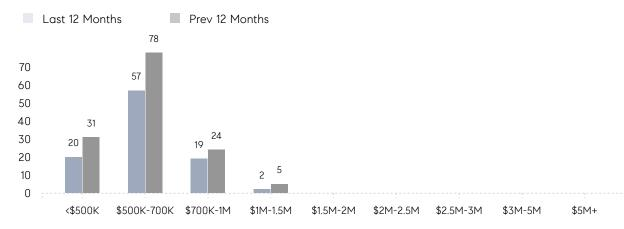
#### Monthly Inventory





### Contracts By Price Range

### Listings By Price Range



COMPASS

 $\sim$   $\sim$   $\sim$   $\sim$   $\sim$ / / / / / / / //// | | | | | / ------

Compass makes no representations or warranties, express or implied, with respect to future market conditions or prices of residential product at the time the subject property or any competitive property is complete and ready for occupancy or with respect to any report, study, finding, recommendation or other information provided by Compass herein. Moreover, no warranty, express or implied, is made or should be assumed regarding the accuracy, adequacy, completeness, legality, reliability, merchantability or fitness for a particular purpose of any information, in part or whole, contained herein. All material is presented with the understanding that Compass shall not be deemed to provide legal, accounting or other professional services. This is not intended to solicit the purchase or sale of any property. Any and all such warranties are hereby expressly disclaimed. Equal Housing Opportunity.

© Compass. All Rights Reserved. This information may not be copied, used or distributed without Compass' consent.