July 2023

Chester Borough Market Insights

Chester Borough

JULY 2023

UNDER CONTRACT

UNITS SOLD

Total

\$332K

\$332K

\$971K

Properties

Price

Median Price

Total **Properties** Price

Price

Jul 2022

Decrease From

Increase From

Decrease From Jul 2022

Decrease From Jul 2022

Jul 2022

Decrease From Jul 2022

Decrease From Jul 2022

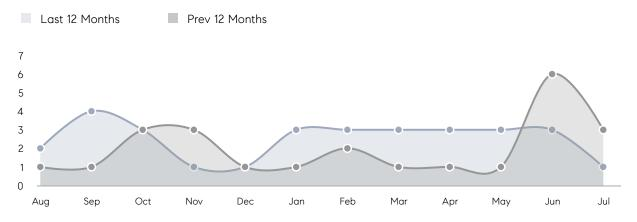
Property Statistics

		Jul 2023	Jul 2022	% Change
Overall	AVERAGE DOM	61	22	177%
	% OF ASKING PRICE	96%	106%	
	AVERAGE SOLD PRICE	\$677,000	\$999,000	-32.2%
	# OF CONTRACTS	2	5	-60.0%
	NEW LISTINGS	0	3	0%
Houses	AVERAGE DOM	61	22	177%
	% OF ASKING PRICE	96%	106%	
	AVERAGE SOLD PRICE	\$677,000	\$999,000	-32%
	# OF CONTRACTS	2	4	-50%
	NEW LISTINGS	0	3	0%
Condo/Co-op/TH	AVERAGE DOM	-	-	-
	% OF ASKING PRICE	-	-	
	AVERAGE SOLD PRICE	-	-	-
	# OF CONTRACTS	0	1	0%
	NEW LISTINGS	0	0	0%

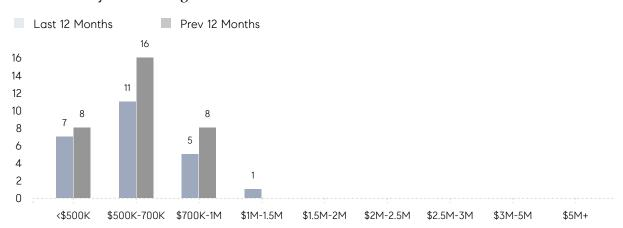
Chester Borough

JULY 2023

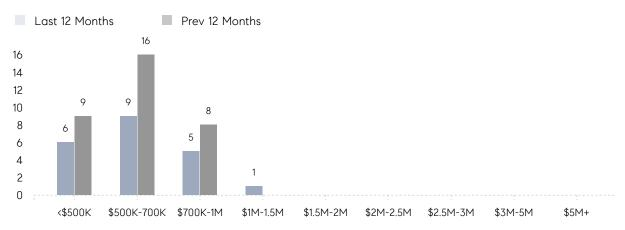
Monthly Inventory



Contracts By Price Range



Listings By Price Range



COMPASS



Compass makes no representations or warranties, express or implied, with respect to future market conditions or prices of residential product at the time the subject property or any competitive property is complete and ready for occupancy or with respect to any report, study, finding, recommendation or other information provided by Compass herein. Moreover, no warranty, express or implied, is made or should be assumed regarding the accuracy, adequacy, completeness, legality, reliability, merchantability or fitness for a particular purpose of any information, in part or whole, contained herein. All material is presented with the understanding that Compass shall not be deemed to provide legal, accounting or other professional services. This is not intended to solicit the purchase or sale of any property. Any and all such warranties are hereby expressly disclaimed. Equal Housing Opportunity.

© Compass. All Rights Reserved. This information may not be copied, used or distributed without Compass' consent.