COMPASS

June 2023

Rockaway Market Insights

Rockaway

JUNE 2023

UNDER CONTRACT

25 Total

Properties



\$474K Median Price

-57% Decrease From

2% Increase From Jun 2022 Jun 2022

12% Increase From Jun 2022

Decrease From Jun 2022

UNITS SOLD

15

Total

Properties

-61%

18%

Jun 2022

Increase From

Average

Price

10% Increase From

Median

Price

\$602K \$535K

Jun 2022

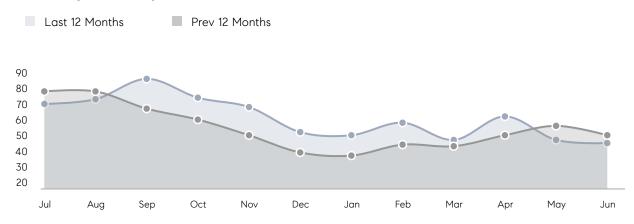
Property Statistics

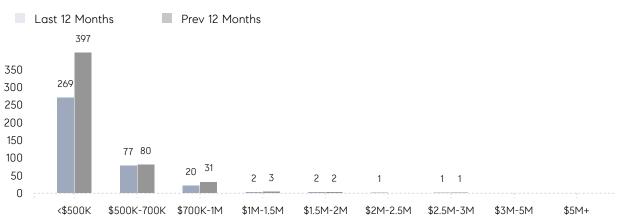
| | | Jun 2023 | Jun 2022 | % Change |
|----------------|--------------------|-----------|-----------|----------|
| Overall | AVERAGE DOM | 36 | 27 | 33% |
| | % OF ASKING PRICE | 107% | 108% | |
| | AVERAGE SOLD PRICE | \$602,867 | \$510,434 | 18.1% |
| | # OF CONTRACTS | 25 | 58 | -56.9% |
| | NEW LISTINGS | 29 | 61 | -52% |
| Houses | AVERAGE DOM | 31 | 12 | 158% |
| | % OF ASKING PRICE | 108% | 110% | |
| | AVERAGE SOLD PRICE | \$626,231 | \$544,848 | 15% |
| | # OF CONTRACTS | 14 | 45 | -69% |
| | NEW LISTINGS | 14 | 47 | -70% |
| Condo/Co-op/TH | AVERAGE DOM | 68 | 50 | 36% |
| | % OF ASKING PRICE | 99% | 106% | |
| | AVERAGE SOLD PRICE | \$451,000 | \$457,667 | -1% |
| | # OF CONTRACTS | 11 | 13 | -15% |
| | NEW LISTINGS | 15 | 14 | 7% |

Rockaway

JUNE 2023

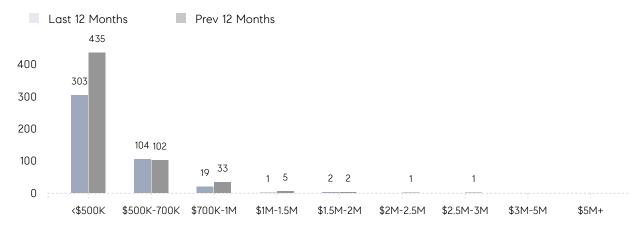
Monthly Inventory





Contracts By Price Range

Listings By Price Range



COMPASS

 \sim \sim \sim \sim \sim / / / / / / / //// | | | | | / ------

Compass makes no representations or warranties, express or implied, with respect to future market conditions or prices of residential product at the time the subject property or any competitive property is complete and ready for occupancy or with respect to any report, study, finding, recommendation or other information provided by Compass herein. Moreover, no warranty, express or implied, is made or should be assumed regarding the accuracy, adequacy, completeness, legality, reliability, merchantability or fitness for a particular purpose of any information, in part or whole, contained herein. All material is presented with the understanding that Compass shall not be deemed to provide legal, accounting or other professional services. This is not intended to solicit the purchase or sale of any property. Any and all such warranties are hereby expressly disclaimed. Equal Housing Opportunity.

© Compass. All Rights Reserved. This information may not be copied, used or distributed without Compass' consent.