June 2023

Andover Borough Market Insights

Andover Borough

JUNE 2023

UNDER CONTRACT

UNITS SOLD

U Total

Average

Median Price O Total

_

Median Price

% Change

0%

Properties

-

_

0%

Jun 2023

Properties

Change From

Jun 2022

-Change From

Jun 2022

Jun 2022

Average

Price

Change From Jun 2022

Change From Jun 2022 Change From Jun 2022

Price

Change From Jun 2022

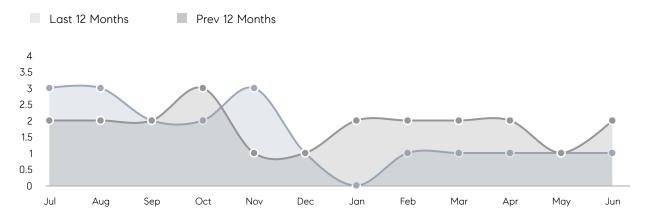
Property Statistics

		Juli 2023	Juli 2022	% Change
Overall	AVERAGE DOM	-	15	-
	% OF ASKING PRICE	-	110%	
	AVERAGE SOLD PRICE	-	\$385,000	-
	# OF CONTRACTS	0	1	0.0%
	NEW LISTINGS	0	2	0%
Houses	AVERAGE DOM	-	15	-
	% OF ASKING PRICE	-	110%	
	AVERAGE SOLD PRICE	-	\$385,000	-
	# OF CONTRACTS	0	1	0%
	NEW LISTINGS	0	2	0%
Condo/Co-op/TH	AVERAGE DOM	-	-	-
	% OF ASKING PRICE	-	-	
	AVERAGE SOLD PRICE	-	-	-
	# OF CONTRACTS	0	0	0%
	NEW LISTINGS	0	0	0%

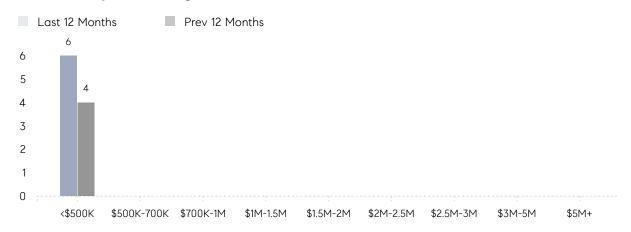
Andover Borough

JUNE 2023

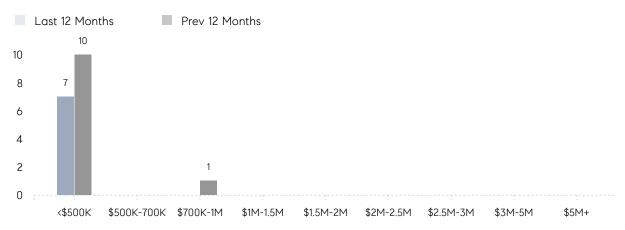
Monthly Inventory



Contracts By Price Range



Listings By Price Range



COMPASS



Compass makes no representations or warranties, express or implied, with respect to future market conditions or prices of residential product at the time the subject property or any competitive property is complete and ready for occupancy or with respect to any report, study, finding, recommendation or other information provided by Compass herein. Moreover, no warranty, express or implied, is made or should be assumed regarding the accuracy, adequacy, completeness, legality, reliability, merchantability or fitness for a particular purpose of any information, in part or whole, contained herein. All material is presented with the understanding that Compass shall not be deemed to provide legal, accounting or other professional services. This is not intended to solicit the purchase or sale of any property. Any and all such warranties are hereby expressly disclaimed. Equal Housing Opportunity.

© Compass. All Rights Reserved. This information may not be copied, used or distributed without Compass' consent.