May 2023

Clark Market Insights

Clark

MAY 2023

UNDER CONTRACT

UNITS SOLD

10	\$573K	\$549K	12	\$586K	\$599K
Total	Average	Median	Total	Average	Median
Properties	Price	Price	Properties	Price	Price
-17%	-8%	-18%	0%	9%	22%
Decrease From	Decrease From	Decrease From	Change From	Increase From	Increase From
May 2022	May 2022	May 2022	May 2022	May 2022	May 2022


Property Statistics

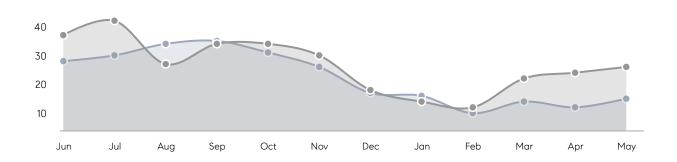
	May 2023	May 2022	% Change
AVERAGE DOM	40	21	90%
% OF ASKING PRICE	108%	104%	
AVERAGE SOLD PRICE	\$586,000	\$537,550	9.0%
# OF CONTRACTS	10	12	-16.7%
NEW LISTINGS	14	17	-18%
AVERAGE DOM	50	10	400%
% OF ASKING PRICE	108%	105%	
AVERAGE SOLD PRICE	\$634,333	\$596,110	6%
# OF CONTRACTS	9	10	-10%
NEW LISTINGS	13	16	-19%
AVERAGE DOM	10	72	-86%
% OF ASKING PRICE	108%	98%	
AVERAGE SOLD PRICE	\$441,000	\$244,750	80%
# OF CONTRACTS	1	2	-50%
NEW LISTINGS	1	1	0%
	% OF ASKING PRICE AVERAGE SOLD PRICE # OF CONTRACTS NEW LISTINGS AVERAGE DOM % OF ASKING PRICE AVERAGE SOLD PRICE # OF CONTRACTS NEW LISTINGS AVERAGE DOM % OF ASKING PRICE AVERAGE DOM % OF ASKING PRICE AVERAGE SOLD PRICE # OF CONTRACTS	AVERAGE DOM 40 % OF ASKING PRICE 108% AVERAGE SOLD PRICE \$586,000 # OF CONTRACTS 10 NEW LISTINGS 14 AVERAGE DOM 50 % OF ASKING PRICE 108% AVERAGE SOLD PRICE \$634,333 # OF CONTRACTS 9 NEW LISTINGS 13 AVERAGE DOM 10 % OF ASKING PRICE 108% AVERAGE SOLD PRICE \$441,000 # OF CONTRACTS 1	AVERAGE DOM 40 21 % OF ASKING PRICE 108% 104% AVERAGE SOLD PRICE \$586,000 \$537,550 # OF CONTRACTS 10 12 NEW LISTINGS 14 17 AVERAGE DOM 50 10 % OF ASKING PRICE 108% 105% AVERAGE SOLD PRICE \$634,333 \$596,110 # OF CONTRACTS 9 10 NEW LISTINGS 13 16 AVERAGE DOM 10 72 % OF ASKING PRICE 108% 98% AVERAGE SOLD PRICE \$441,000 \$244,750 # OF CONTRACTS 1 2

Clark

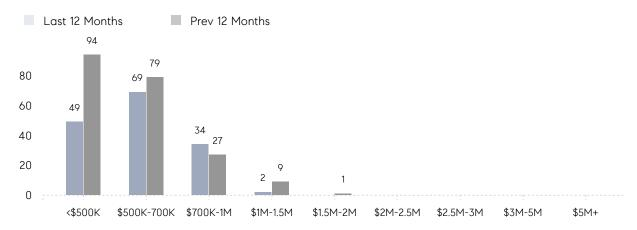
MAY 2023

Monthly Inventory





Contracts By Price Range



Listings By Price Range



COMPASS



Compass makes no representations or warranties, express or implied, with respect to future market conditions or prices of residential product at the time the subject property or any competitive property is complete and ready for occupancy or with respect to any report, study, finding, recommendation or other information provided by Compass herein. Moreover, no warranty, express or implied, is made or should be assumed regarding the accuracy, adequacy, completeness, legality, reliability, merchantability or fitness for a particular purpose of any information, in part or whole, contained herein. All material is presented with the understanding that Compass shall not be deemed to provide legal, accounting or other professional services. This is not intended to solicit the purchase or sale of any property. Any and all such warranties are hereby expressly disclaimed. Equal Housing Opportunity.

© Compass. All Rights Reserved. This information may not be copied, used or distributed without Compass' consent.