COMPASS

March 2023

Westfield Market Insights

# Westfield

#### MARCH 2023

UNDER CONTRACT

UNITS SOLD

\$990K \$829K \$1.1M \$801K 41 14 Total Median Total Median Average Average Price Properties Price Price Properties Price 2% 2% -62% 17% -7% -11% Increase From Decrease From Decrease From Decrease From Increase From Increase From Mar 2022 Mar 2022 Mar 2022 Mar 2022 Mar 2022 Mar 2022

# **Property Statistics**

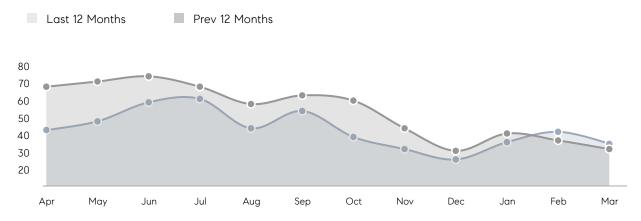
		Mar 2023	Mar 2022	% Change
Overall	AVERAGE DOM	30	32	-6%
	% OF ASKING PRICE	102%	105%	
	AVERAGE SOLD PRICE	\$1,138,964	\$974,030	16.9%
	# OF CONTRACTS	41	44	-6.8%
	NEW LISTINGS	42	44	-5%
Houses	AVERAGE DOM	30	30	0%
	% OF ASKING PRICE	102%	105%	
	AVERAGE SOLD PRICE	\$1,138,964	\$1,058,410	8%
	# OF CONTRACTS	41	43	-5%
	NEW LISTINGS	41	43	-5%
Condo/Co-op/TH	AVERAGE DOM	-	40	-
	% OF ASKING PRICE	-	99%	
	AVERAGE SOLD PRICE	-	\$434,000	-
	# OF CONTRACTS	0	1	0%
	NEW LISTINGS	1	1	0%

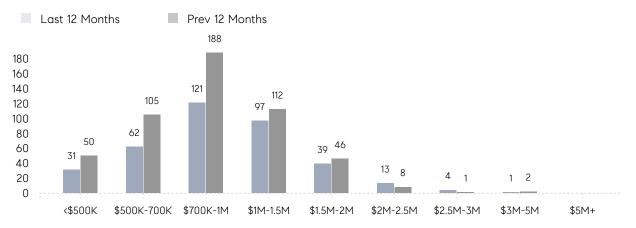
Compass New Jersey Monthly Market Insights

# Westfield

#### MARCH 2023

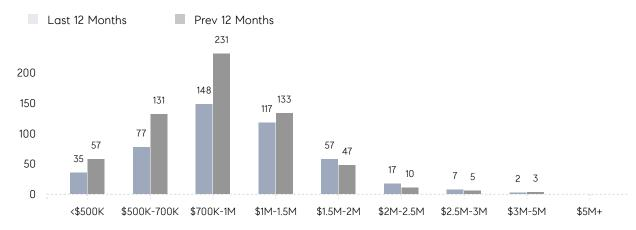
### Monthly Inventory





## Contracts By Price Range

### Listings By Price Range



Sources: Garden State MLS, Hudson MLS, NJ MLS

COMPASS

 $\sim$   $\sim$   $\sim$   $\sim$   $\sim$ / / / / / / / //// | | | | | / ------

Compass makes no representations or warranties, express or implied, with respect to future market conditions or prices of residential product at the time the subject property or any competitive property is complete and ready for occupancy or with respect to any report, study, finding, recommendation or other information provided by Compass herein. Moreover, no warranty, express or implied, is made or should be assumed regarding the accuracy, adequacy, completeness, legality, reliability, merchantability or fitness for a particular purpose of any information, in part or whole, contained herein. All material is presented with the understanding that Compass shall not be deemed to provide legal, accounting or other professional services. This is not intended to solicit the purchase or sale of any property. Any and all such warranties are hereby expressly disclaimed. Equal Housing Opportunity.

© Compass. All Rights Reserved. This information may not be copied, used or distributed without Compass' consent.