October 2022

# Mahwah Market Insights

# Mahwah

OCTOBER 2022

UNDER CONTRACT

UNITS SOLD

\$601K \$504K \$460K 20 \$597K 28 Total Median Median Total Average Average Price **Properties** Price Price **Properties** Price -62% Decrease From Change From Decrease From Decrease From Decrease From Decrease From Oct 2021 Oct 2021 Oct 2021 Oct 2021 Oct 2021 Oct 2021

Oct 2022

Oct 2021

% Change

## **Property Statistics**

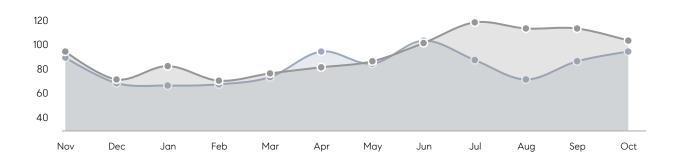
				3
verall	AVERAGE DOM	34	36	-6%
	% OF ASKING PRICE	101%	99%	
	AVERAGE SOLD PRICE	\$601,962	\$646,224	-6.8%
	# OF CONTRACTS	20	53	-62.3%
	NEW LISTINGS	27	47	-43%
Houses	AVERAGE DOM	56	50	12%
	% OF ASKING PRICE	101%	98%	
	AVERAGE SOLD PRICE	\$848,160	\$971,543	-13%
	# OF CONTRACTS	9	21	-57%
	NEW LISTINGS	19	19	0%
Condo/Co-op/TH	AVERAGE DOM	17	26	-35%
	% OF ASKING PRICE	102%	100%	
	AVERAGE SOLD PRICE	\$417,313	\$429,344	-3%
	# OF CONTRACTS	11	32	-66%
	NEW LISTINGS	8	28	-71%
	AVERAGE SOLD PRICE # OF CONTRACTS NEW LISTINGS  AVERAGE DOM % OF ASKING PRICE AVERAGE SOLD PRICE # OF CONTRACTS NEW LISTINGS  AVERAGE DOM % OF ASKING PRICE AVERAGE SOLD PRICE # OF CONTRACTS	\$601,962 20 27 56 101% \$848,160 9 19 17 102% \$417,313 11	\$646,224 53 47 50 98% \$971,543 21 19 26 100% \$429,344 32	-62.3% -43%  12%  -13% -57%  0%  -35%  -3% -66%

# Mahwah

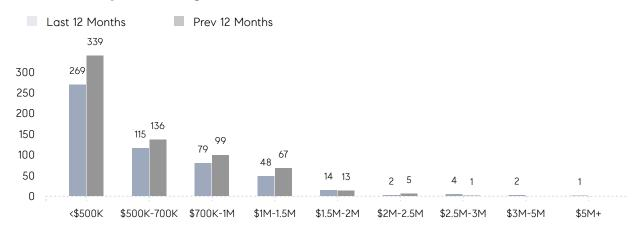
### OCTOBER 2022

### Monthly Inventory

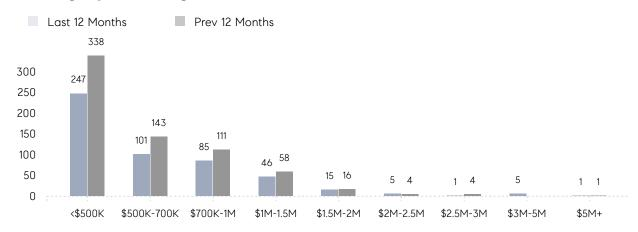




### Contracts By Price Range



### Listings By Price Range



# COMPASS



Compass makes no representations or warranties, express or implied, with respect to future market conditions or prices of residential product at the time the subject property or any competitive property is complete and ready for occupancy or with respect to any report, study, finding, recommendation or other information provided by Compass herein. Moreover, no warranty, express or implied, is made or should be assumed regarding the accuracy, adequacy, completeness, legality, reliability, merchantability or fitness for a particular purpose of any information, in part or whole, contained herein. All material is presented with the understanding that Compass shall not be deemed to provide legal, accounting or other professional services. This is not intended to solicit the purchase or sale of any property. Any and all such warranties are hereby expressly disclaimed. Equal Housing Opportunity.

© Compass. All Rights Reserved. This information may not be copied, used or distributed without Compass' consent.