COMPASS

October 2022

Bergenfield Market Insights

Bergenfield

OCTOBER 2022

UNDER CONTRACT

12 Total Properties



\$487K Median Price

-37%

Oct 2021

14% Decrease From Increase From Oct 2021

6% Increase From Oct 2021

-20%

Properties

UNITS SOLD

16

Total

Decrease From Oct 2021 Oct 2021

-3% Increase From

\$528K

Average Price

7%

Decrease From Oct 2021

\$455K

Median

Price

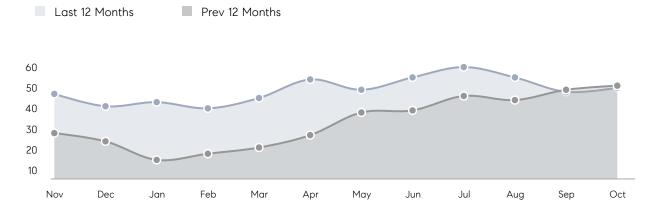
Property Statistics

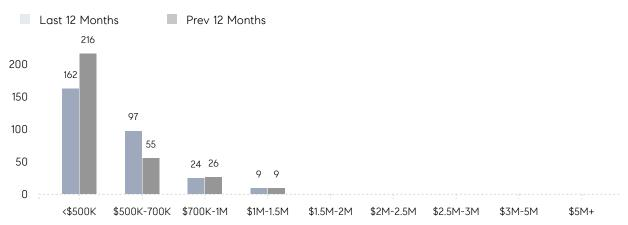
| | | Oct 2022 | Oct 2021 | % Change |
|----------------|--------------------|-----------|-----------|----------|
| Overall | AVERAGE DOM | 59 | 44 | 34% |
| | % OF ASKING PRICE | 98% | 99% | |
| | AVERAGE SOLD PRICE | \$528,438 | \$491,655 | 7.5% |
| | # OF CONTRACTS | 12 | 19 | -36.8% |
| | NEW LISTINGS | 12 | 22 | -45% |
| Houses | AVERAGE DOM | 70 | 47 | 49% |
| | % OF ASKING PRICE | 97% | 99% | |
| | AVERAGE SOLD PRICE | \$590,385 | \$521,839 | 13% |
| | # OF CONTRACTS | 12 | 18 | -33% |
| | NEW LISTINGS | 12 | 22 | -45% |
| Condo/Co-op/TH | AVERAGE DOM | 13 | 18 | -28% |
| | % OF ASKING PRICE | 101% | 97% | |
| | AVERAGE SOLD PRICE | \$260,000 | \$220,000 | 18% |
| | # OF CONTRACTS | 0 | 1 | 0% |
| | NEW LISTINGS | 0 | 0 | 0% |
| | | | | |

Bergenfield

OCTOBER 2022

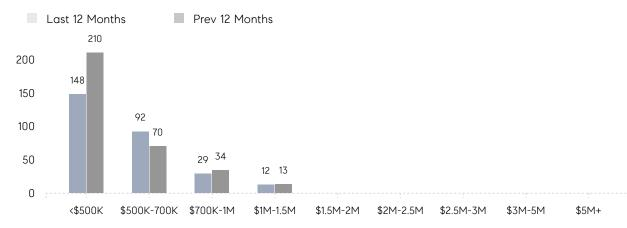
Monthly Inventory





Contracts By Price Range

Listings By Price Range



COMPASS

 \sim \sim \sim \sim \sim / / / / / / / //// | | | | | / ------

Compass makes no representations or warranties, express or implied, with respect to future market conditions or prices of residential product at the time the subject property or any competitive property is complete and ready for occupancy or with respect to any report, study, finding, recommendation or other information provided by Compass herein. Moreover, no warranty, express or implied, is made or should be assumed regarding the accuracy, adequacy, completeness, legality, reliability, merchantability or fitness for a particular purpose of any information, in part or whole, contained herein. All material is presented with the understanding that Compass shall not be deemed to provide legal, accounting or other professional services. This is not intended to solicit the purchase or sale of any property. Any and all such warranties are hereby expressly disclaimed. Equal Housing Opportunity.

© Compass. All Rights Reserved. This information may not be copied, used or distributed without Compass' consent.