September 2022

Westfield Market Insights

Westfield

SEPTEMBER 2022

UNDER CONTRACT

UNITS SOLD

\$951K \$899K \$916K \$860K 19 24 Median Total Median Total Average Average Price **Properties** Price Price **Properties** Price -30% -14% Decrease From Increase From Decrease From Decrease From Decrease From Increase From Sep 2021 Sep 2021 Sep 2021 Sep 2021 Sep 2021 Sep 2021

Sep 2022

Sep 2021

% Change

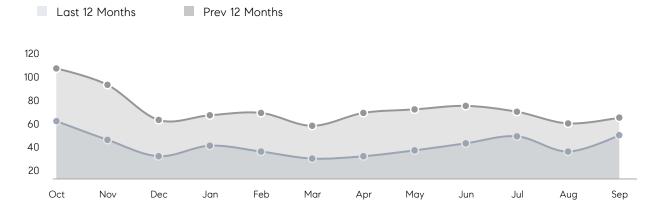
Property Statistics

	00p 2022	33p 232.	t cagc
AVERAGE DOM	44	19	132%
% OF ASKING PRICE	100%	101%	
AVERAGE SOLD PRICE	\$916,042	\$1,043,889	-12.2%
# OF CONTRACTS	19	27	-29.6%
NEW LISTINGS	34	50	-32%
AVERAGE DOM	45	19	137%
% OF ASKING PRICE	101%	101%	
AVERAGE SOLD PRICE	\$987,762	\$1,095,816	-10%
# OF CONTRACTS	18	23	-22%
NEW LISTINGS	28	46	-39%
AVERAGE DOM	37	16	131%
% OF ASKING PRICE	95%	99%	
AVERAGE SOLD PRICE	\$414,000	\$611,163	-32%
# OF CONTRACTS	1	4	-75%
NEW LISTINGS	6	4	50%
	% OF ASKING PRICE AVERAGE SOLD PRICE # OF CONTRACTS NEW LISTINGS AVERAGE DOM % OF ASKING PRICE AVERAGE SOLD PRICE # OF CONTRACTS NEW LISTINGS AVERAGE DOM % OF ASKING PRICE AVERAGE DOM % OF ASKING PRICE AVERAGE SOLD PRICE	AVERAGE DOM 44 % OF ASKING PRICE 100% AVERAGE SOLD PRICE \$916,042 # OF CONTRACTS 19 NEW LISTINGS 34 AVERAGE DOM 45 % OF ASKING PRICE 101% AVERAGE SOLD PRICE \$987,762 # OF CONTRACTS 18 NEW LISTINGS 28 AVERAGE DOM 37 % OF ASKING PRICE 95% AVERAGE SOLD PRICE \$414,000 # OF CONTRACTS 1	AVERAGE DOM 44 19 % OF ASKING PRICE 100% 101% AVERAGE SOLD PRICE \$916,042 \$1,043,889 # OF CONTRACTS 19 27 NEW LISTINGS 34 50 AVERAGE DOM 45 19 % OF ASKING PRICE 101% 101% AVERAGE SOLD PRICE \$987,762 \$1,095,816 # OF CONTRACTS 18 23 NEW LISTINGS 28 46 AVERAGE DOM 37 16 % OF ASKING PRICE 95% 99% AVERAGE SOLD PRICE \$414,000 \$611,163 # OF CONTRACTS 1 4

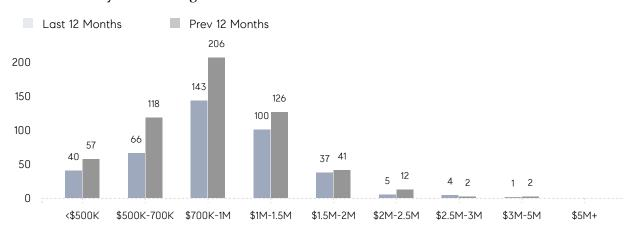
Westfield

SEPTEMBER 2022

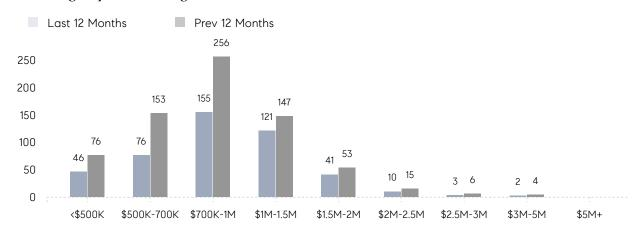
Monthly Inventory




Contracts By Price Range



Listings By Price Range



COMPASS



Compass makes no representations or warranties, express or implied, with respect to future market conditions or prices of residential product at the time the subject property or any competitive property is complete and ready for occupancy or with respect to any report, study, finding, recommendation or other information provided by Compass herein. Moreover, no warranty, express or implied, is made or should be assumed regarding the accuracy, adequacy, completeness, legality, reliability, merchantability or fitness for a particular purpose of any information, in part or whole, contained herein. All material is presented with the understanding that Compass shall not be deemed to provide legal, accounting or other professional services. This is not intended to solicit the purchase or sale of any property. Any and all such warranties are hereby expressly disclaimed. Equal Housing Opportunity.

© Compass. All Rights Reserved. This information may not be copied, used or distributed without Compass' consent.