September 2022

Union Market Insights

Union

SEPTEMBER 2022

UNDER CONTRACT

UNITS SOLD

\$460K \$453K \$456K \$439K 74 58 Total Median Median Average Total Average Price **Properties** Price Price **Properties** Price 23% 42% Increase From Increase From Increase From Increase From Increase From Increase From Sep 2021 Sep 2021 Sep 2021 Sep 2021 Sep 2021 Sep 2021

Property Statistics

		00p 2022	00P 202.	o onange
Overall	AVERAGE DOM	35	26	35%
	% OF ASKING PRICE	104%	104%	
	AVERAGE SOLD PRICE	\$460,879	\$438,284	5.2%
	# OF CONTRACTS	74	52	42.3%
	NEW LISTINGS	70	72	-3%
Houses	AVERAGE DOM	38	25	52%
	% OF ASKING PRICE	104%	105%	
	AVERAGE SOLD PRICE	\$491,980	\$454,287	8%
	# OF CONTRACTS	68	43	58%
	NEW LISTINGS	65	63	3%
Condo/Co-op/TH	AVERAGE DOM	23	29	-21%
	% OF ASKING PRICE	101%	102%	
	AVERAGE SOLD PRICE	\$266,500	\$266,250	0%
	# OF CONTRACTS	6	9	-33%
	NEW LISTINGS	5	9	-44%
	NEW LISTINGS AVERAGE DOM % OF ASKING PRICE AVERAGE SOLD PRICE # OF CONTRACTS NEW LISTINGS AVERAGE DOM % OF ASKING PRICE AVERAGE SOLD PRICE # OF CONTRACTS	70 38 104% \$491,980 68 65 23 101% \$266,500 6	72 25 105% \$454,287 43 63 29 102% \$266,250 9	-3% 52% 8% 58% 3% -21% 0% -33%

Sep 2022


Sep 2021

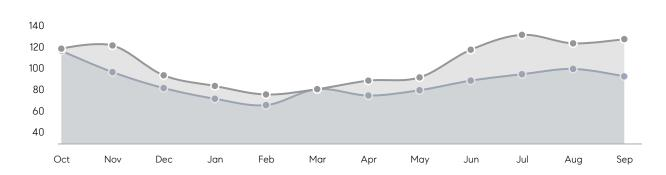
% Change

Union

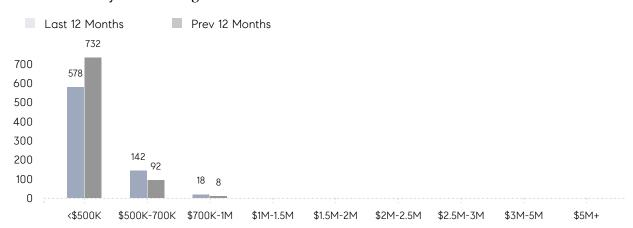
SEPTEMBER 2022

Monthly Inventory





Contracts By Price Range



Listings By Price Range



COMPASS



Compass makes no representations or warranties, express or implied, with respect to future market conditions or prices of residential product at the time the subject property or any competitive property is complete and ready for occupancy or with respect to any report, study, finding, recommendation or other information provided by Compass herein. Moreover, no warranty, express or implied, is made or should be assumed regarding the accuracy, adequacy, completeness, legality, reliability, merchantability or fitness for a particular purpose of any information, in part or whole, contained herein. All material is presented with the understanding that Compass shall not be deemed to provide legal, accounting or other professional services. This is not intended to solicit the purchase or sale of any property. Any and all such warranties are hereby expressly disclaimed. Equal Housing Opportunity.

© Compass. All Rights Reserved. This information may not be copied, used or distributed without Compass' consent.