August 2022

# West New York Market Insights

# West New York

AUGUST 2022

UNDER CONTRACT

UNITS SOLD

\$329K 19 \$413K \$318K 21 \$458K Median Median Total Average Total Average Price **Properties** Price Price **Properties** Price -28% Decrease From Decrease From Decrease From Decrease From Decrease From Decrease From Aug 2021 Aug 2021 Aug 2021 Aug 2021 Aug 2021 Aug 2021

## **Property Statistics**

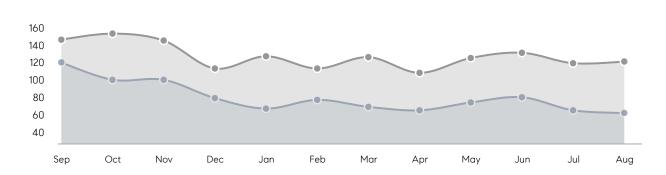
|                |                    | Aug 2022  | Aug 2021  | % Change |
|----------------|--------------------|-----------|-----------|----------|
| Overall        | AVERAGE DOM        | 45        | 52        | -13%     |
|                | % OF ASKING PRICE  | 93%       | 100%      |          |
|                | AVERAGE SOLD PRICE | \$458,318 | \$482,062 | -4.9%    |
|                | # OF CONTRACTS     | 19        | 24        | -20.8%   |
|                | NEW LISTINGS       | 27        | 46        | -41%     |
| Houses         | AVERAGE DOM        | -         | 22        | -        |
|                | % OF ASKING PRICE  | -         | 104%      |          |
|                | AVERAGE SOLD PRICE | -         | \$708,000 | -        |
|                | # OF CONTRACTS     | 1         | 0         | 0%       |
|                | NEW LISTINGS       | 2         | 1         | 100%     |
| Condo/Co-op/TH | AVERAGE DOM        | 45        | 57        | -21%     |
|                | % OF ASKING PRICE  | 93%       | 99%       |          |
|                | AVERAGE SOLD PRICE | \$458,318 | \$445,912 | 3%       |
|                | # OF CONTRACTS     | 18        | 24        | -25%     |
|                | NEW LISTINGS       | 25        | 45        | -44%     |

# West New York

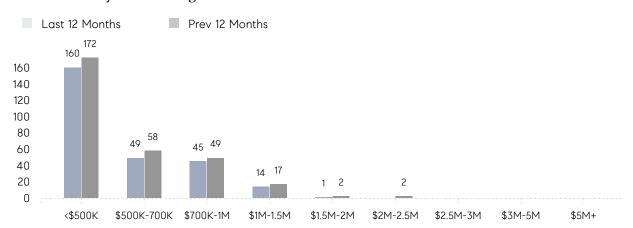
### AUGUST 2022

### Monthly Inventory

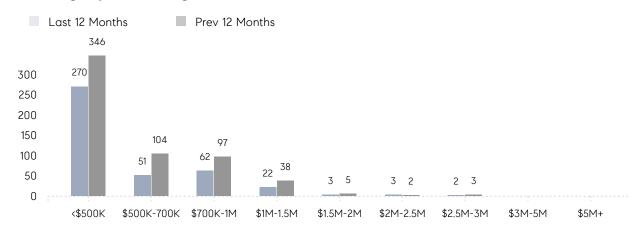




### Contracts By Price Range



### Listings By Price Range



# COMPASS



Compass makes no representations or warranties, express or implied, with respect to future market conditions or prices of residential product at the time the subject property or any competitive property is complete and ready for occupancy or with respect to any report, study, finding, recommendation or other information provided by Compass herein. Moreover, no warranty, express or implied, is made or should be assumed regarding the accuracy, adequacy, completeness, legality, reliability, merchantability or fitness for a particular purpose of any information, in part or whole, contained herein. All material is presented with the understanding that Compass shall not be deemed to provide legal, accounting or other professional services. This is not intended to solicit the purchase or sale of any property. Any and all such warranties are hereby expressly disclaimed. Equal Housing Opportunity.

© Compass. All Rights Reserved. This information may not be copied, used or distributed without Compass' consent.