COMPASS

August 2022

//////

Oakland Market Insights

Oakland

AUGUST 2022

UNDER CONTRACT

21 Total Properties



\$550K Median Price

-22% Decrease From Aug 2021

2% Increase From Aug 2021 -4% Decrease From Aug 2021 -35%

Properties

17

Total

UNITS SOLD

Decrease From Decrease Aug 2021 Aug 2021

-17% -25% Decrease From Decrease

\$558K

Average Price

> Decrease From Aug 2021

\$529K

Median

Price

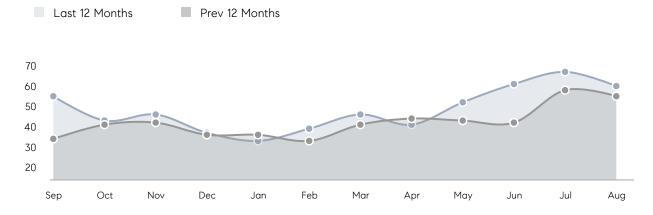
Property Statistics

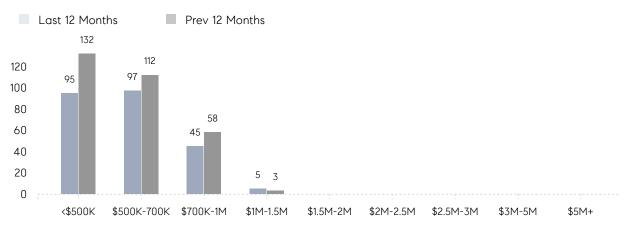
| | | Aug 2022 | Aug 2021 | % Change |
|----------------|--------------------|-----------|-----------|----------|
| Overall | AVERAGE DOM | 29 | 26 | 12% |
| | % OF ASKING PRICE | 104% | 101% | |
| | AVERAGE SOLD PRICE | \$558,412 | \$674,400 | -17.2% |
| | # OF CONTRACTS | 21 | 27 | -22.2% |
| | NEW LISTINGS | 13 | 23 | -43% |
| Houses | AVERAGE DOM | 31 | 27 | 15% |
| | % OF ASKING PRICE | 104% | 102% | |
| | AVERAGE SOLD PRICE | \$571,533 | \$666,808 | -14% |
| | # OF CONTRACTS | 20 | 25 | -20% |
| | NEW LISTINGS | 12 | 21 | -43% |
| Condo/Co-op/TH | AVERAGE DOM | 17 | 18 | -6% |
| | % OF ASKING PRICE | 105% | 99% | |
| | AVERAGE SOLD PRICE | \$460,000 | \$765,500 | -40% |
| | # OF CONTRACTS | 1 | 2 | -50% |
| | NEW LISTINGS | 1 | 2 | -50% |
| | | | | |

Oakland

AUGUST 2022

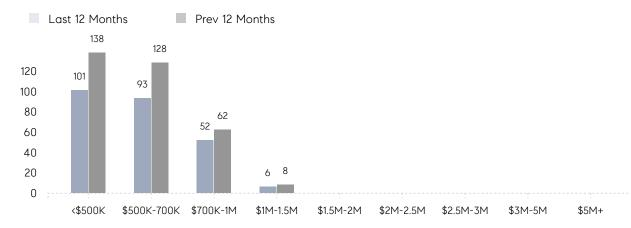
Monthly Inventory





Contracts By Price Range

Listings By Price Range



COMPASS

 \sim \sim \sim \sim \sim / / / / / / / //// | | | | | / ------

Compass makes no representations or warranties, express or implied, with respect to future market conditions or prices of residential product at the time the subject property or any competitive property is complete and ready for occupancy or with respect to any report, study, finding, recommendation or other information provided by Compass herein. Moreover, no warranty, express or implied, is made or should be assumed regarding the accuracy, adequacy, completeness, legality, reliability, merchantability or fitness for a particular purpose of any information, in part or whole, contained herein. All material is presented with the understanding that Compass shall not be deemed to provide legal, accounting or other professional services. This is not intended to solicit the purchase or sale of any property. Any and all such warranties are hereby expressly disclaimed. Equal Housing Opportunity.

© Compass. All Rights Reserved. This information may not be copied, used or distributed without Compass' consent.