August 2022

Mount Arlington Market Insights

Mount Arlington

AUGUST 2022

UNDER CONTRACT

UNITS SOLD

\$401K \$362K 12 \$344K \$385K Median Median Total Average Total Average Price **Properties** Price Price **Properties** Price -20% Decrease From Decrease From Decrease From Increase From Decrease From Decrease From Aug 2021 Aug 2021 Aug 2021 Aug 2021 Aug 2021 Aug 2021

Aua 2022

Aua 2021

% Change

Property Statistics

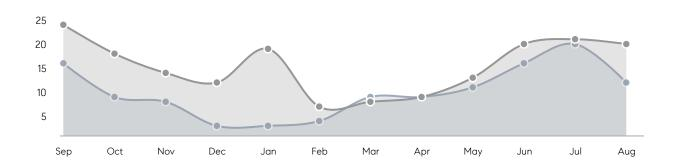
| | | Aug 2022 | Aug 2021 | % Change |
|----------------|--------------------|-----------|-----------|----------|
| Overall | AVERAGE DOM | 28 | 40 | -30% |
| | % OF ASKING PRICE | 101% | 100% | |
| | AVERAGE SOLD PRICE | \$401,559 | \$453,167 | -11.4% |
| | # OF CONTRACTS | 12 | 15 | -20.0% |
| | NEW LISTINGS | 6 | 16 | -62% |
| Houses | AVERAGE DOM | 46 | 31 | 48% |
| | % OF ASKING PRICE | 100% | 100% | |
| | AVERAGE SOLD PRICE | \$400,000 | \$575,000 | -30% |
| | # OF CONTRACTS | 4 | 9 | -56% |
| | NEW LISTINGS | 3 | 10 | -70% |
| Condo/Co-op/TH | AVERAGE DOM | 18 | 47 | -62% |
| | % OF ASKING PRICE | 102% | 100% | |
| | AVERAGE SOLD PRICE | \$402,409 | \$355,700 | 13% |
| | # OF CONTRACTS | 8 | 6 | 33% |
| | NEW LISTINGS | 3 | 6 | -50% |
| | | | | |

Mount Arlington

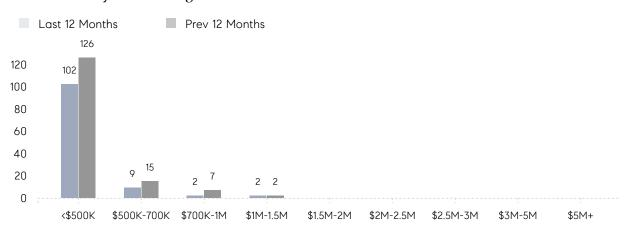
AUGUST 2022

Monthly Inventory

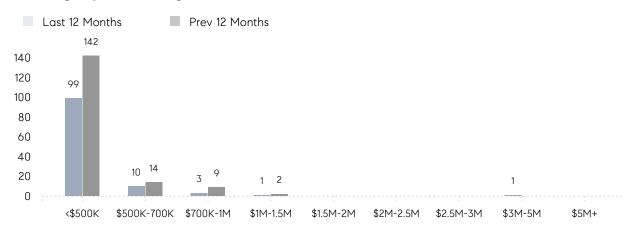




Contracts By Price Range



Listings By Price Range



COMPASS



Compass makes no representations or warranties, express or implied, with respect to future market conditions or prices of residential product at the time the subject property or any competitive property is complete and ready for occupancy or with respect to any report, study, finding, recommendation or other information provided by Compass herein. Moreover, no warranty, express or implied, is made or should be assumed regarding the accuracy, adequacy, completeness, legality, reliability, merchantability or fitness for a particular purpose of any information, in part or whole, contained herein. All material is presented with the understanding that Compass shall not be deemed to provide legal, accounting or other professional services. This is not intended to solicit the purchase or sale of any property. Any and all such warranties are hereby expressly disclaimed. Equal Housing Opportunity.

© Compass. All Rights Reserved. This information may not be copied, used or distributed without Compass' consent.