COMPASS

May 2022

River Vale Market Insights

River Vale

MAY 2022

UNDER CONTRACT

20 Total Properties



\$854K Median Price

-9% Decrease From May 2021 10% Increase From May 2021 29% Increase From May 2021 Properties

13

Total

UNITS SOLD

Decrease From May 2021 May 2021

35%

Average

Price

\$927K

21% Increase From May 2021

\$830K

Median

Price

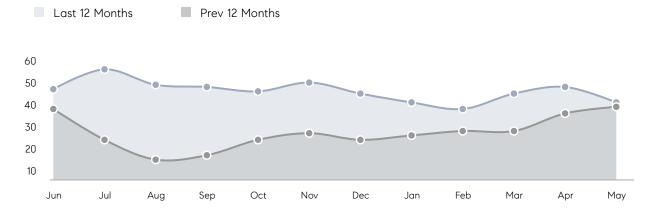
Property Statistics

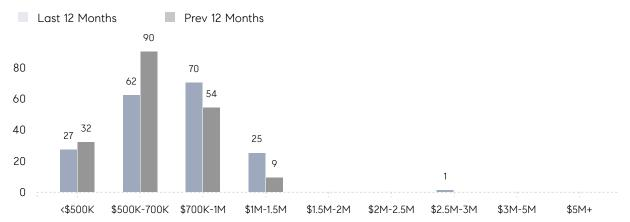
| | | May 2022 | May 2021 | % Change |
|----------------|--------------------|-------------|-----------|----------|
| Overall | AVERAGE DOM | 33 | 50 | -34% |
| | % OF ASKING PRICE | 106% | 100% | |
| | AVERAGE SOLD PRICE | \$927,154 | \$689,170 | 34.5% |
| | # OF CONTRACTS | 20 | 22 | -9.1% |
| | NEW LISTINGS | 10 | 25 | -60% |
| Houses | AVERAGE DOM | 23 | 37 | -38% |
| | % OF ASKING PRICE | 107% | 100% | |
| | AVERAGE SOLD PRICE | \$1,012,455 | \$736,618 | 37% |
| | # OF CONTRACTS | 16 | 18 | -11% |
| | NEW LISTINGS | 9 | 21 | -57% |
| Condo/Co-op/TH | AVERAGE DOM | 90 | 131 | -31% |
| | % OF ASKING PRICE | 100% | 95% | |
| | AVERAGE SOLD PRICE | \$458,000 | \$388,667 | 18% |
| | # OF CONTRACTS | 4 | 4 | 0% |
| | NEW LISTINGS | 1 | 4 | -75% |
| | | | | |

River Vale

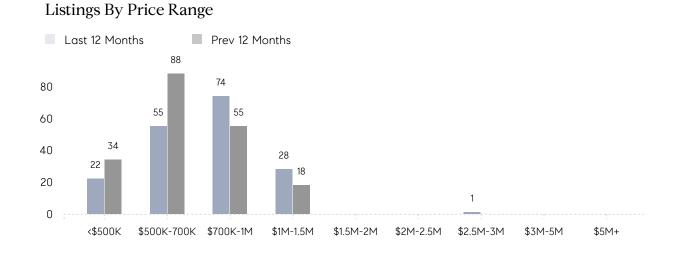
MAY 2022

Monthly Inventory





Contracts By Price Range



COMPASS

 \sim \sim \sim \sim \sim / / / / / / / //// | | | | | / ------

Compass makes no representations or warranties, express or implied, with respect to future market conditions or prices of residential product at the time the subject property or any competitive property is complete and ready for occupancy or with respect to any report, study, finding, recommendation or other information provided by Compass herein. Moreover, no warranty, express or implied, is made or should be assumed regarding the accuracy, adequacy, completeness, legality, reliability, merchantability or fitness for a particular purpose of any information, in part or whole, contained herein. All material is presented with the understanding that Compass shall not be deemed to provide legal, accounting or other professional services. This is not intended to solicit the purchase or sale of any property. Any and all such warranties are hereby expressly disclaimed. Equal Housing Opportunity.

© Compass. All Rights Reserved. This information may not be copied, used or distributed without Compass' consent.